



UNIT 501	SQ.M	SQ.FT
INTERNAL AREA	1234.5	13,288.05
EXTERNAL AREA	594.07	6,394.52
TOTAL AREA	1,828.57	19,682.56
GROUND FLOOR, FIRST FLOOR AND THIRD FLOOR		


STORAGE ROOM AREA INCLUDED

LEVEL 2

DRIVERS QUARTERS INCLUDED

6 PARKING BAYS

KEYPLAN



TOWER LEVEL 5

NAKHEEL
















UNIT 502	SQ.M	SQ.FT
INTERNAL AREA	1234.5	13,288.05
EXTERNAL AREA	594.07	6,394.52
TOTAL AREA	1,828.57	19,682.56
GROUND FLOOR, FIRST FLOO	OR AND THIRD	FLOOR
STORAGE ROOM AREA	INCLU	JDED
LEVEL 2		
DRIVERS QUARTERS	INCLU	JDED

KEYPLAN



TOWER LEVEL 5

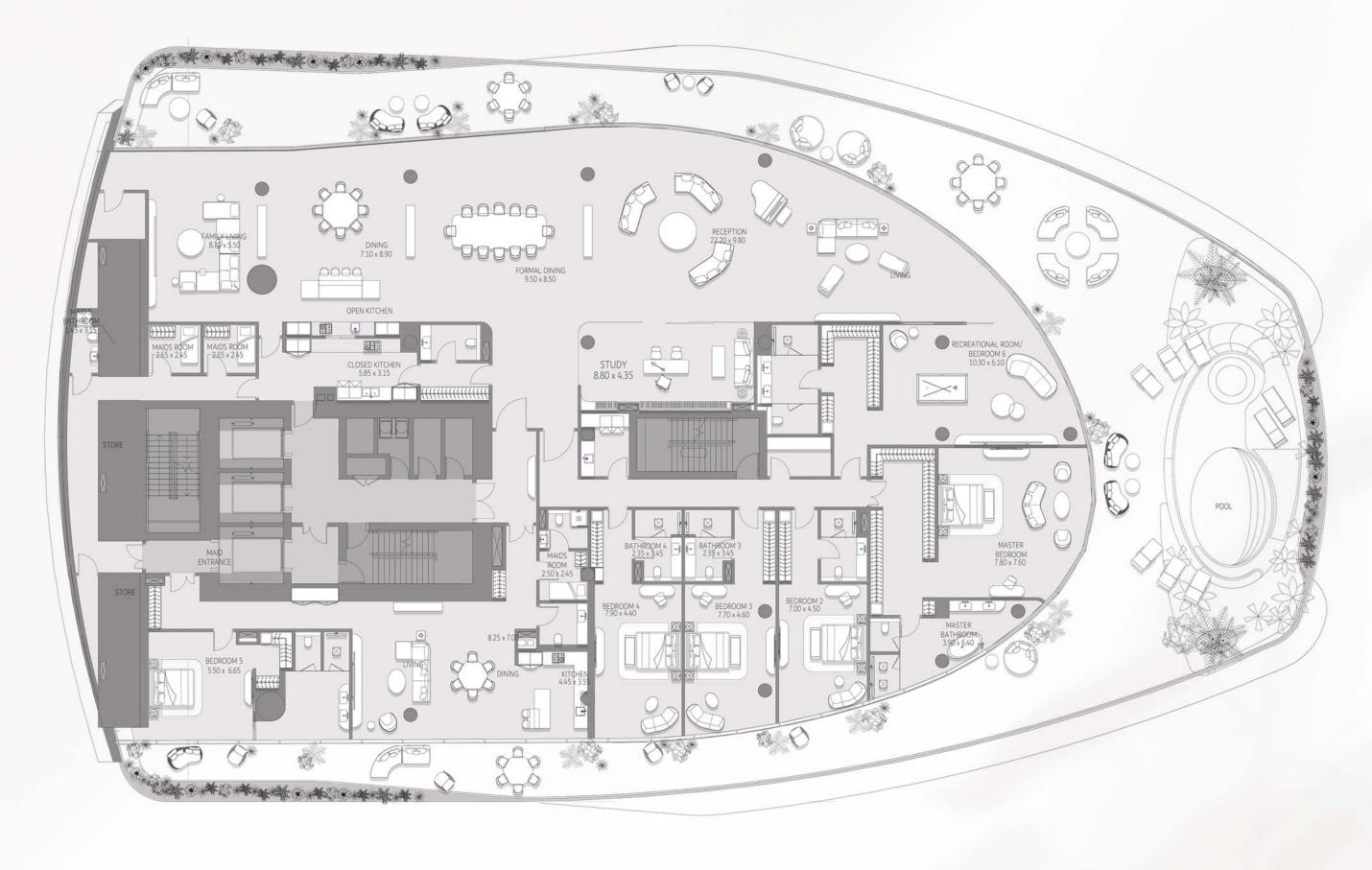
NAKHEEL

6 PARKING BAYS



















UNIT 601	SQ.M	SQ.FT
INTERNAL AREA	989.73	10,653.37
EXTERNAL AREA	514.58	5,538.89
TOTAL AREA	1,504.31	16,192.26


GROUND FLOOR, FIRST FLOOR AND THIRD FLOOR

STORAGE ROOM AREA	INCLUDED
LEVEL 2	

6 PARKING BAYS

DRIVERS QUARTERS

KEYPLAN

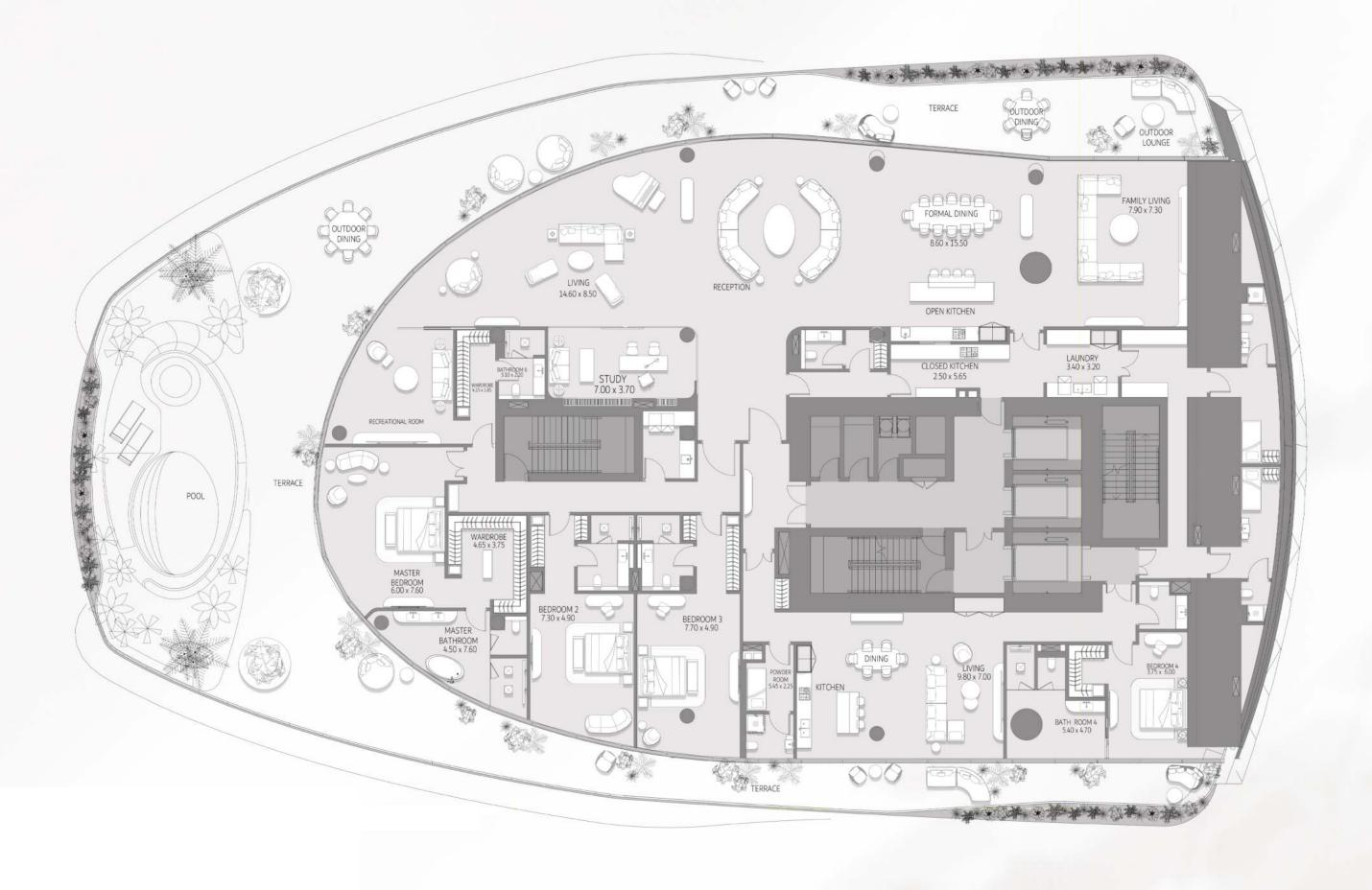


TOWER LEVEL 6

INCLUDED

NAKHEEL


















UNIT 602	SQ.M	SQ.FT
INTERNAL AREA	989.73	10,653.37
EXTERNAL AREA	514.58	5,538.89
TOTAL AREA	1,504.31	16,192.26

GROUND FLOOR, FIRST FLOOR AND THIRD FLOOR

STORAGE ROOM AREA	INCLUDED
LEVEL 2	
DRIVERS QUARTERS	INCLUDED

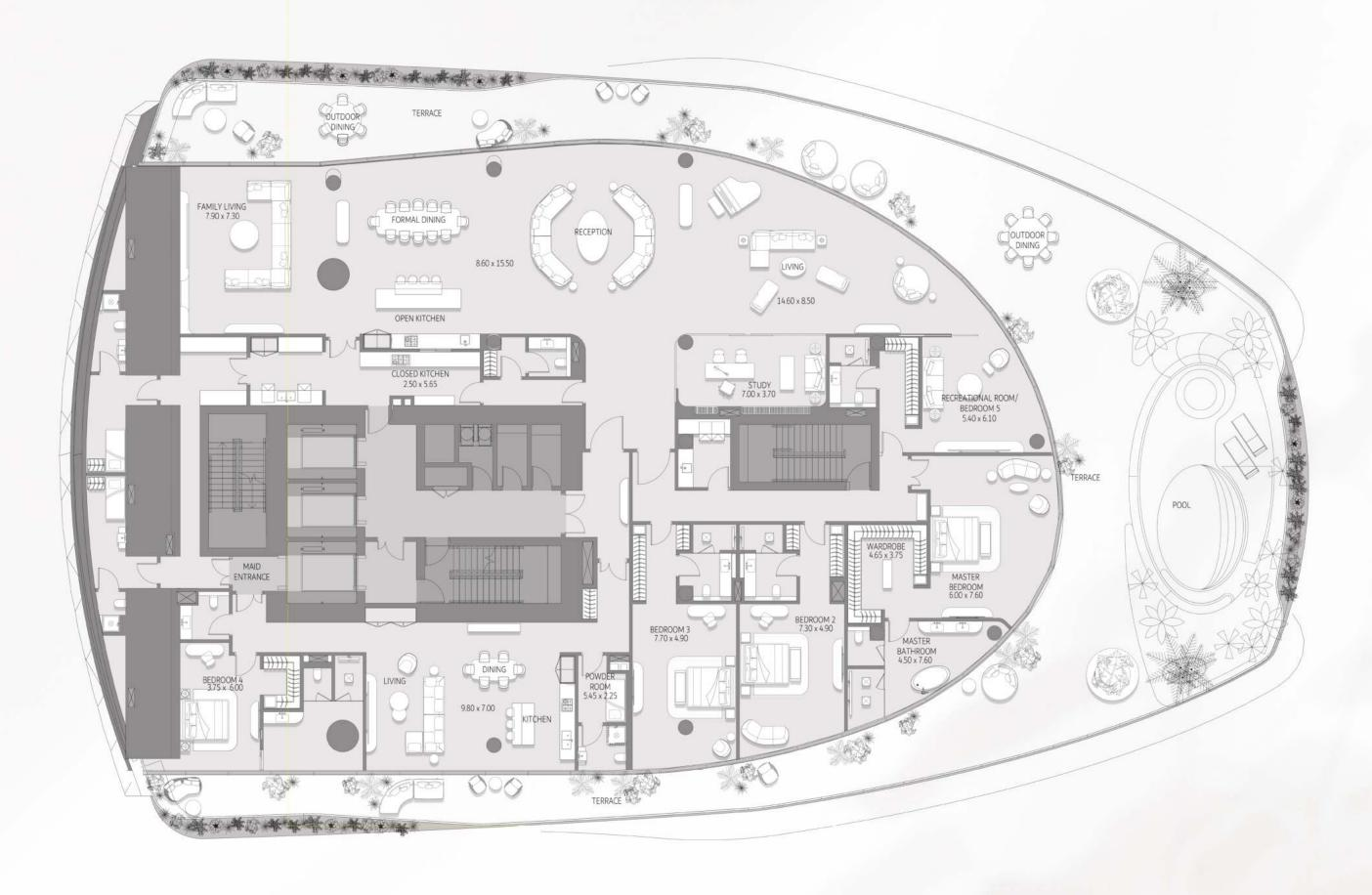
6 PARKING BAYS

KEYPLAN



TOWER LEVEL 6

NAKHEEL













UNIT 701	SQ.M	SQ.FT
INTERNAL AREA	810.56	8724.8
EXTERNAL AREA	458.16	4,931.59
TOTAL AREA	1,268.72	13,656.39


GROUND FLOOR, FIRST FLOOR AND THIRD FLOOR

STORAGE ROOM AREA INCLUDED LEVEL 2

DRIVERS QUARTERS

6 PARKING BAYS

KEYPLAN

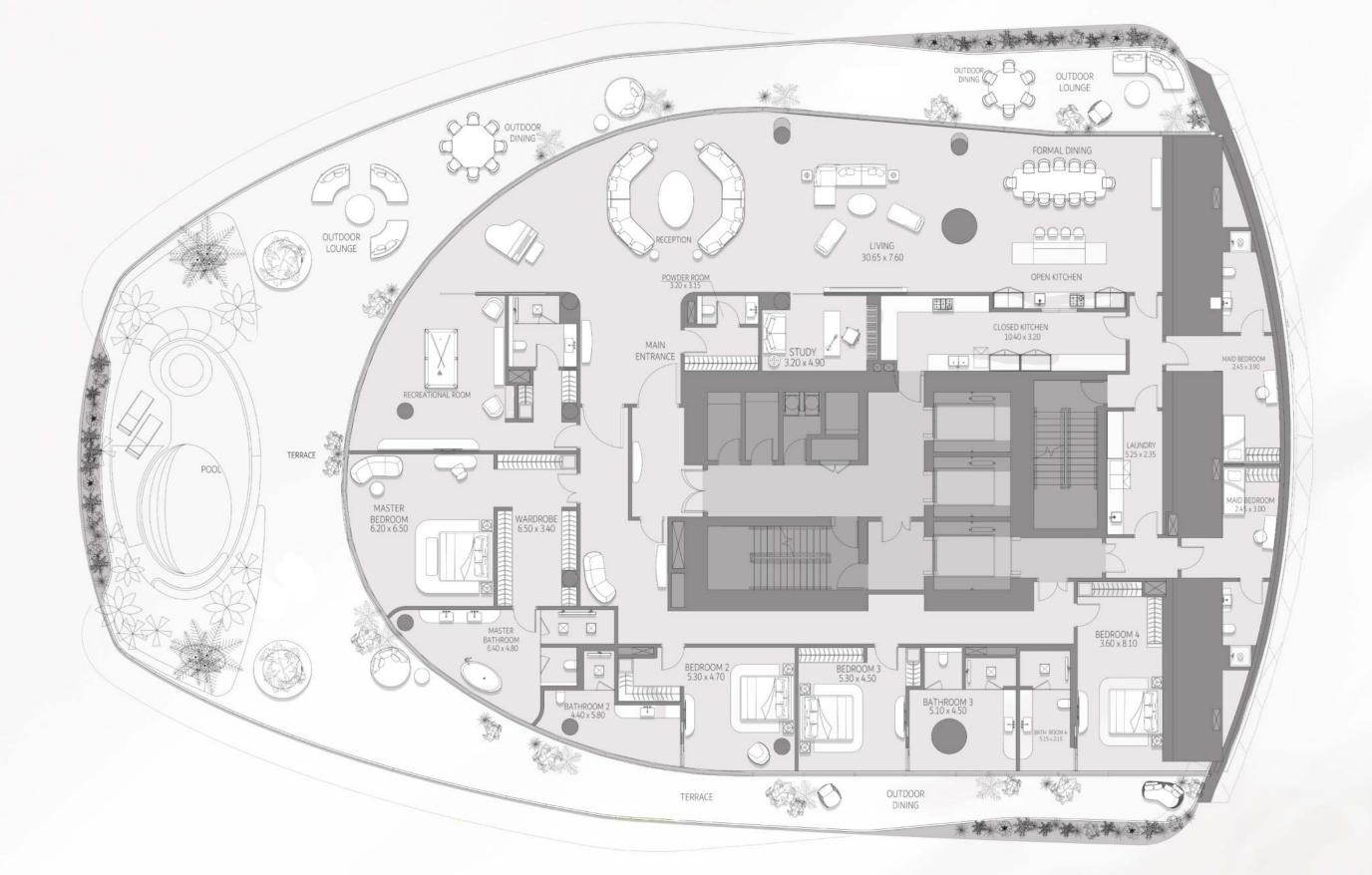


TOWER LEVEL 7

INCLUDED

NAKHEEL


















UNIT 702	SQ.M	SQ.FT
INTERNAL AREA	810.56	8,724.8
EXTERNAL AREA	458.16	4,931.59
TOTAL AREA	1,268.72	13,656.39

GROUND FLOOR, FIRST FLOOR AND THIRD FLOOR

STORAGE ROOM AREA	INCLUDED
LEVEL 2	
DRIVERS QUARTERS	INCLUDED

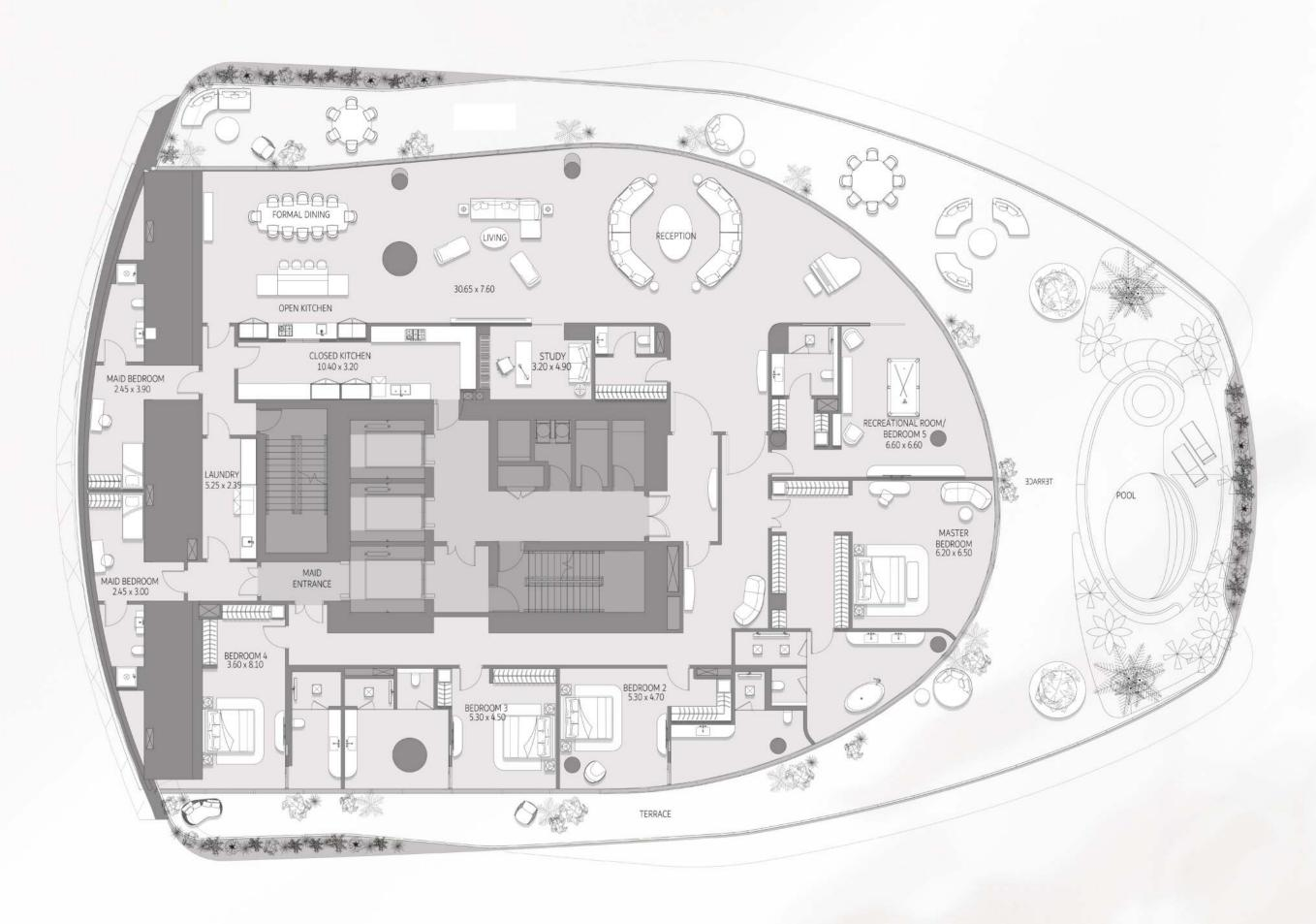
6 PARKING BAYS

KEYPLAN



TOWER LEVEL 7

NAKHEEL













UNIT 801	SQ.M	SQ.FT
INTERNAL AREA	693.41	7,463.8
EXTERNAL AREA	374.31	4,029.04
TOTAL AREA	1,067.72	11,492.84


GROUND FLOOR, FIRST FLOOR AND THIRD FLOOR

STORAGE ROOM AREA	INCLUDED		
LEVEL 2			

DRIVERS QUARTERS INCLUDED

5 PARKING BAYS

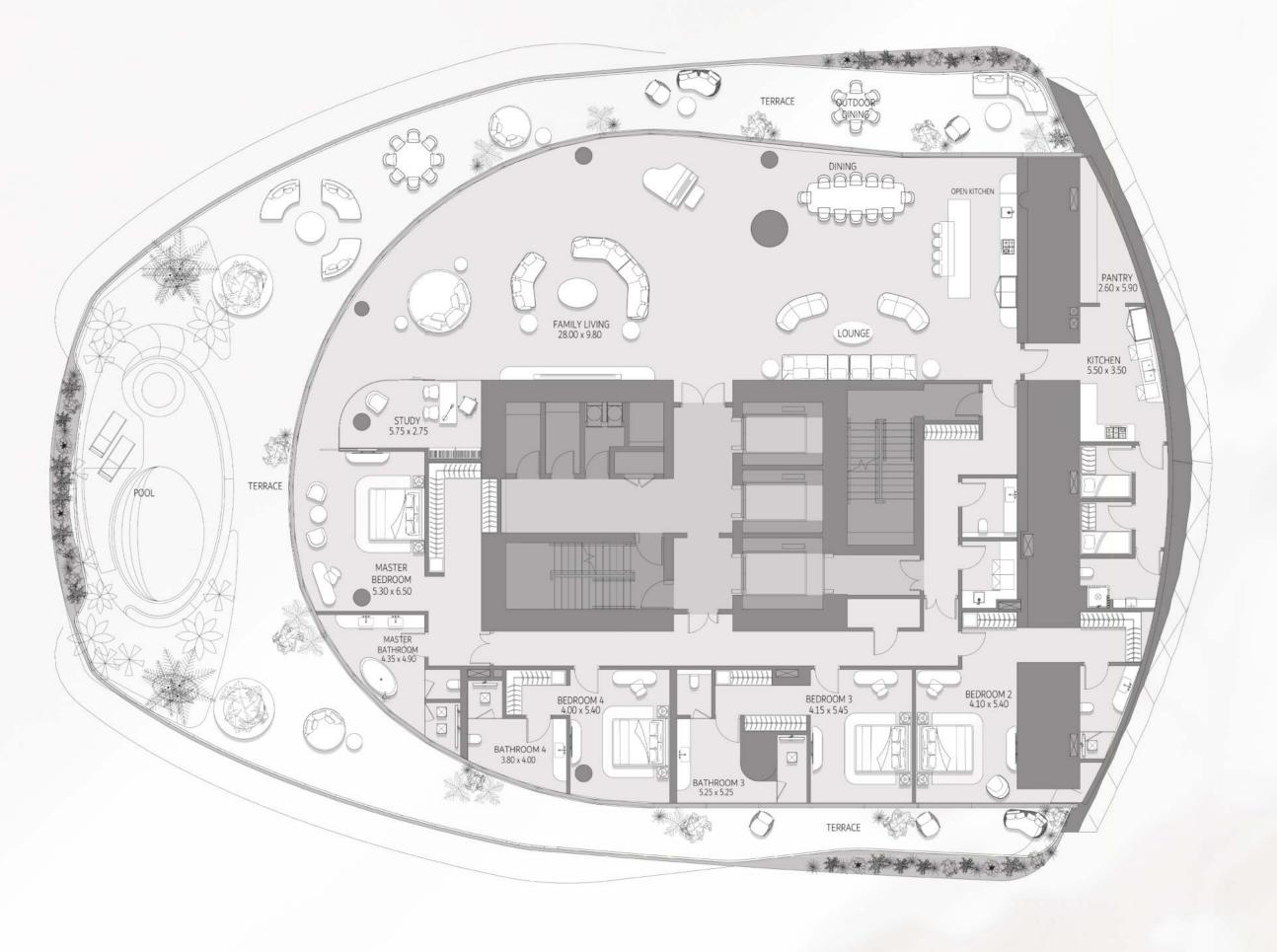
KEYPLAN



TOWER LEVEL 8

NAKHEEL











UNIT 802	SQ.M	SQ.FT
INTERNAL AREA	693.41	7,463.8
EXTERNAL AREA	374.31	4,029.04
TOTAL AREA	1,067.72	11,492.84
GROUND FLOOR, FIRST FLO	OR AND THIRE	FLOOR
STORAGE ROOM AREA	INCL	JDED
LEVEL 2		

KEYPLAN



DRIVERS QUARTERS

5 PARKING BAYS

TOWER LEVEL 8

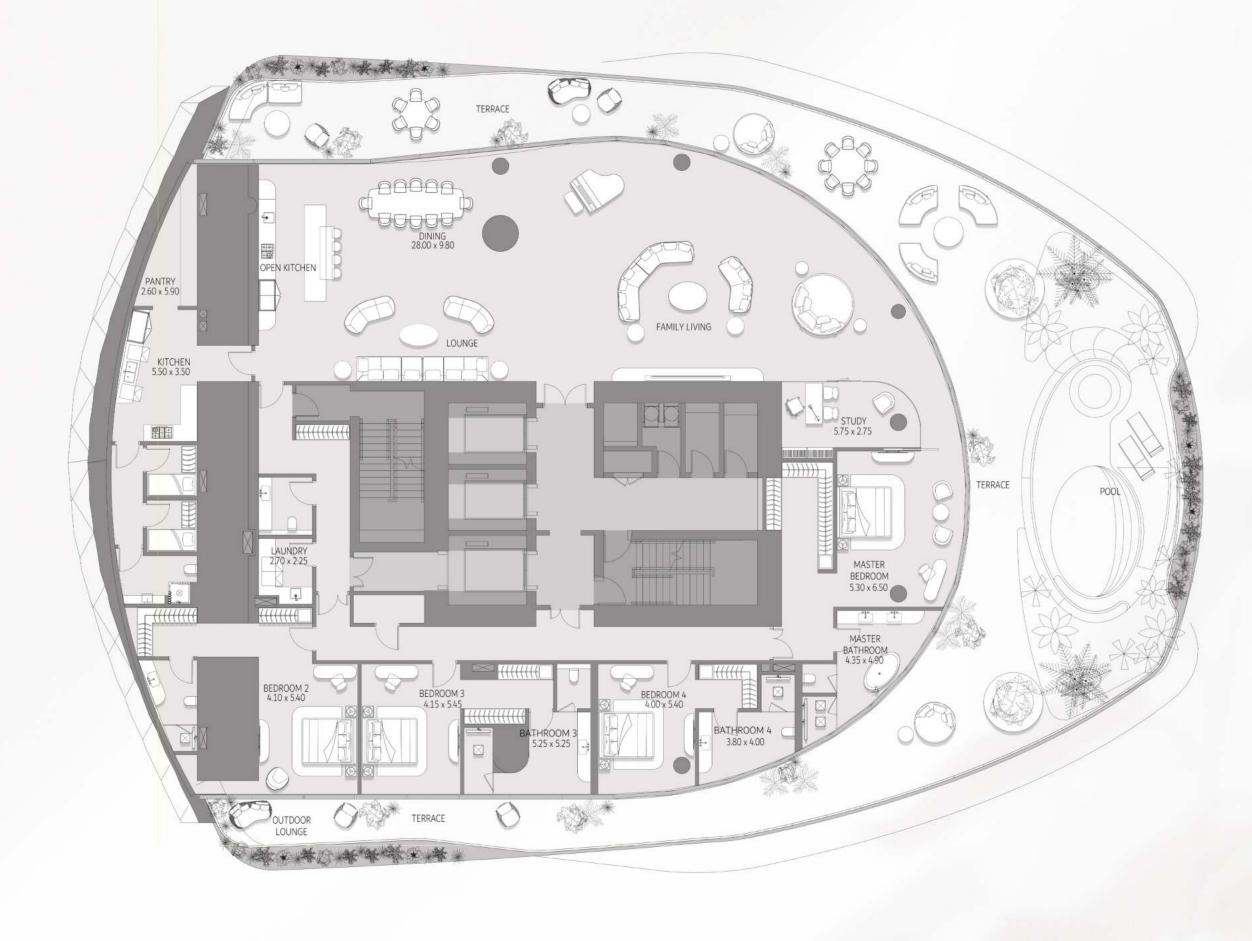
INCLUDED

NAKHEEL




















UNIT 901	SQ.M	SQ.FT
INTERNAL AREA	1,195.16	12,864.6
EXTERNAL AREA	561.79	6,047.06
TOTAL AREA	1,756.95	18,911.65

GROUND FLOOR, FIRST FLOOR AND THIRD FLOOR

STORAGE ROOM AREA	INCLUDED
LEVEL 2	
DRIVERS QUARTERS	INCLUDED

7 PARKING BAYS

KEYPLAN

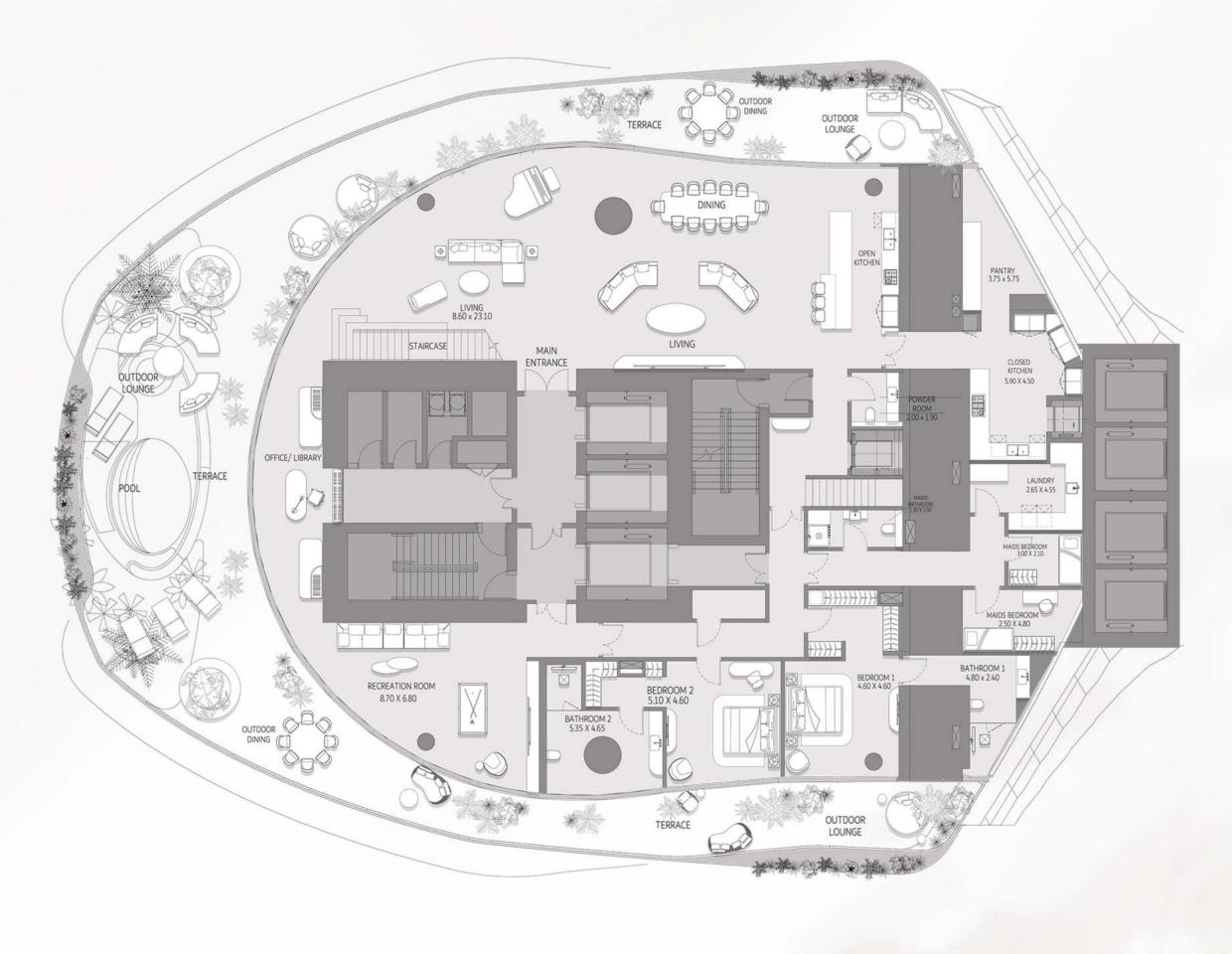


TOWER LEVEL 9 LOWER FLOOR

NAKHEEL

















SQ.M

SQ.FT

UNIT 901



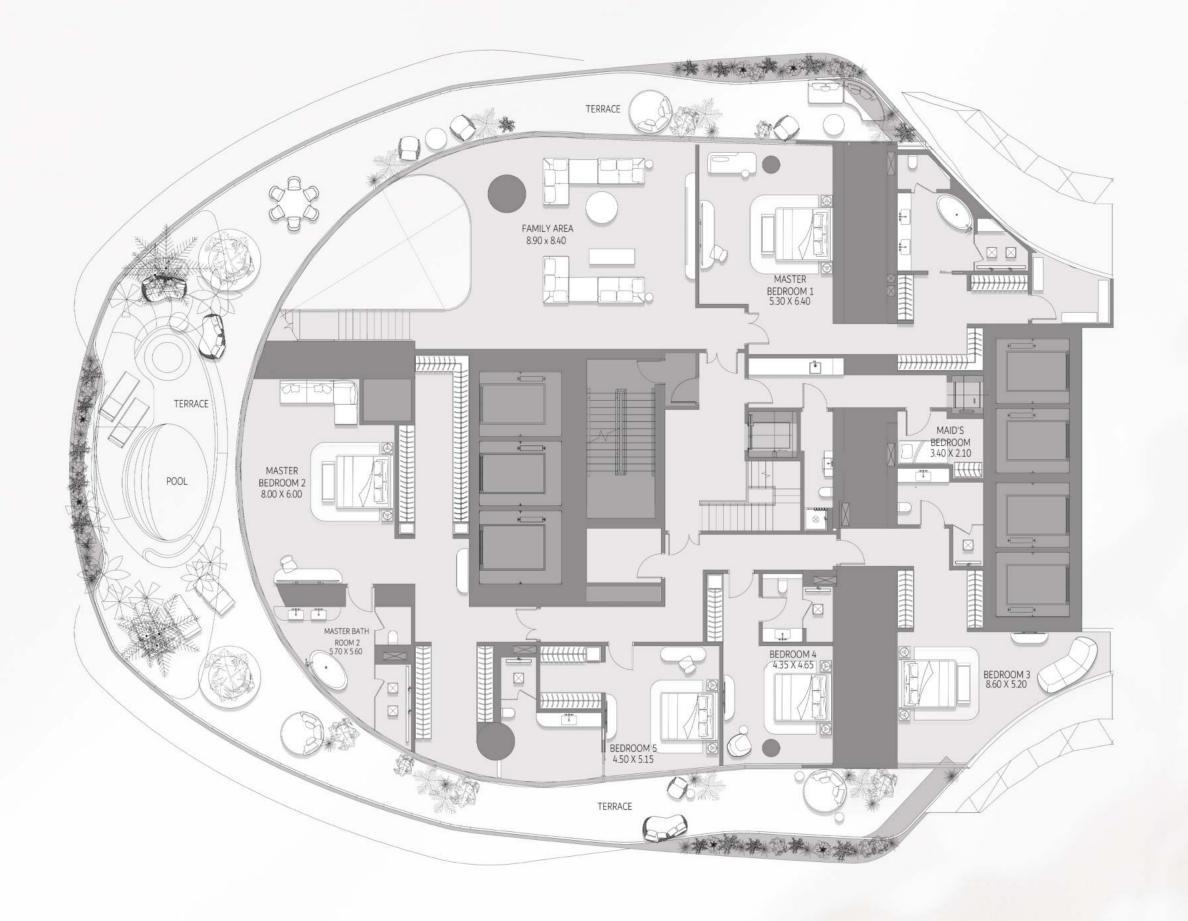
KEYPLAN



TOWER LEVEL 10 UPPER FLOOR

NAKHEEL











UNIT 902	SQ.M	SQ.FT
INTERNAL AREA	1,200.78	12,925.09
EXTERNAL AREA	5,61.79	6,047.06
TOTAL AREA	1,762.57	18,972.15

GROUND FLOOR, FIRST FLOOR AND THIRD FLOOR

INCLUDED	
INCLUDED	

7 PARKING BAYS

KEYPLAN



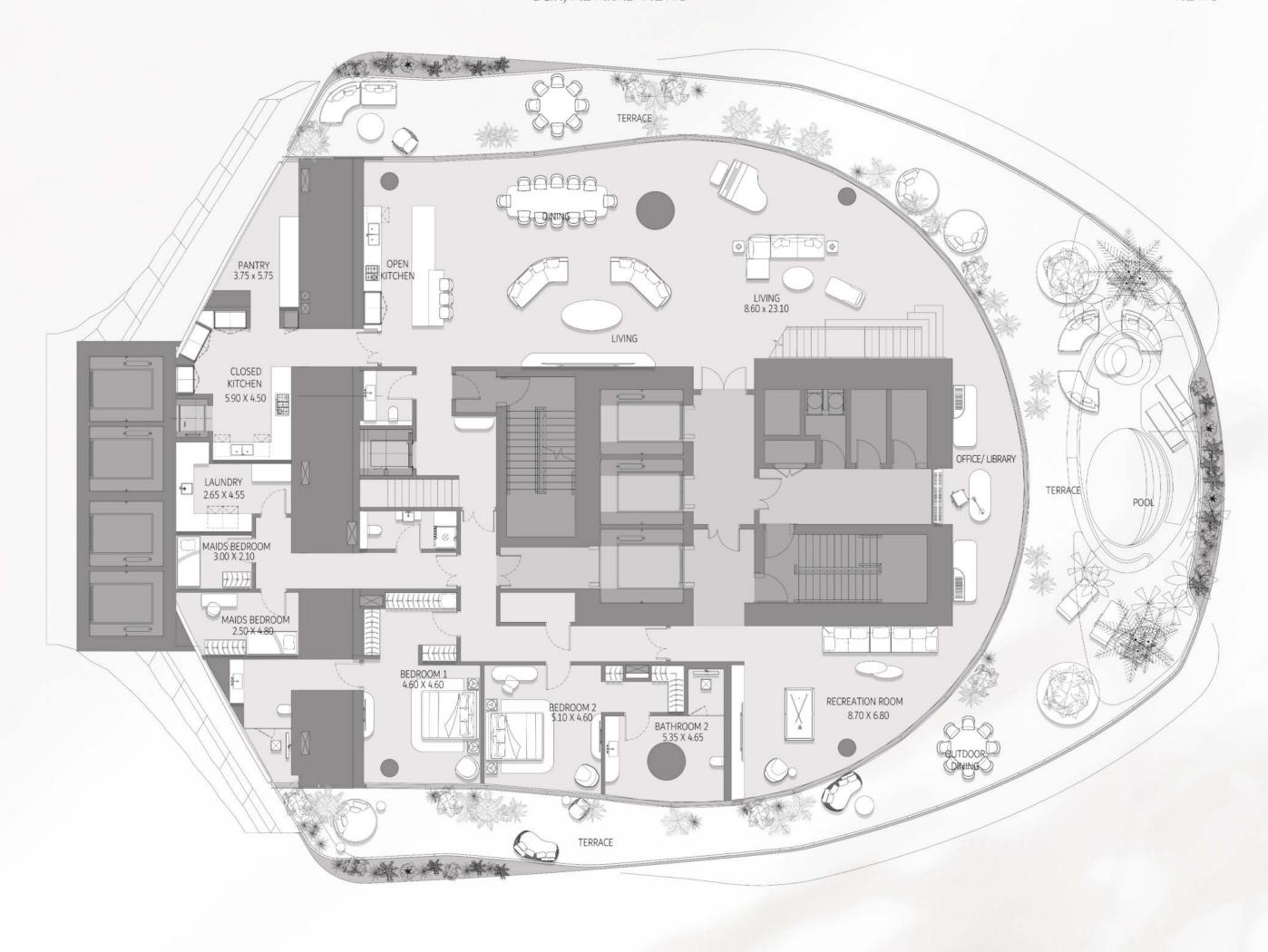
TOWER LEVEL 9 LOWER FLOOR

NAKHEEL




















SQ.M

SQ.FT

KEYPLAN

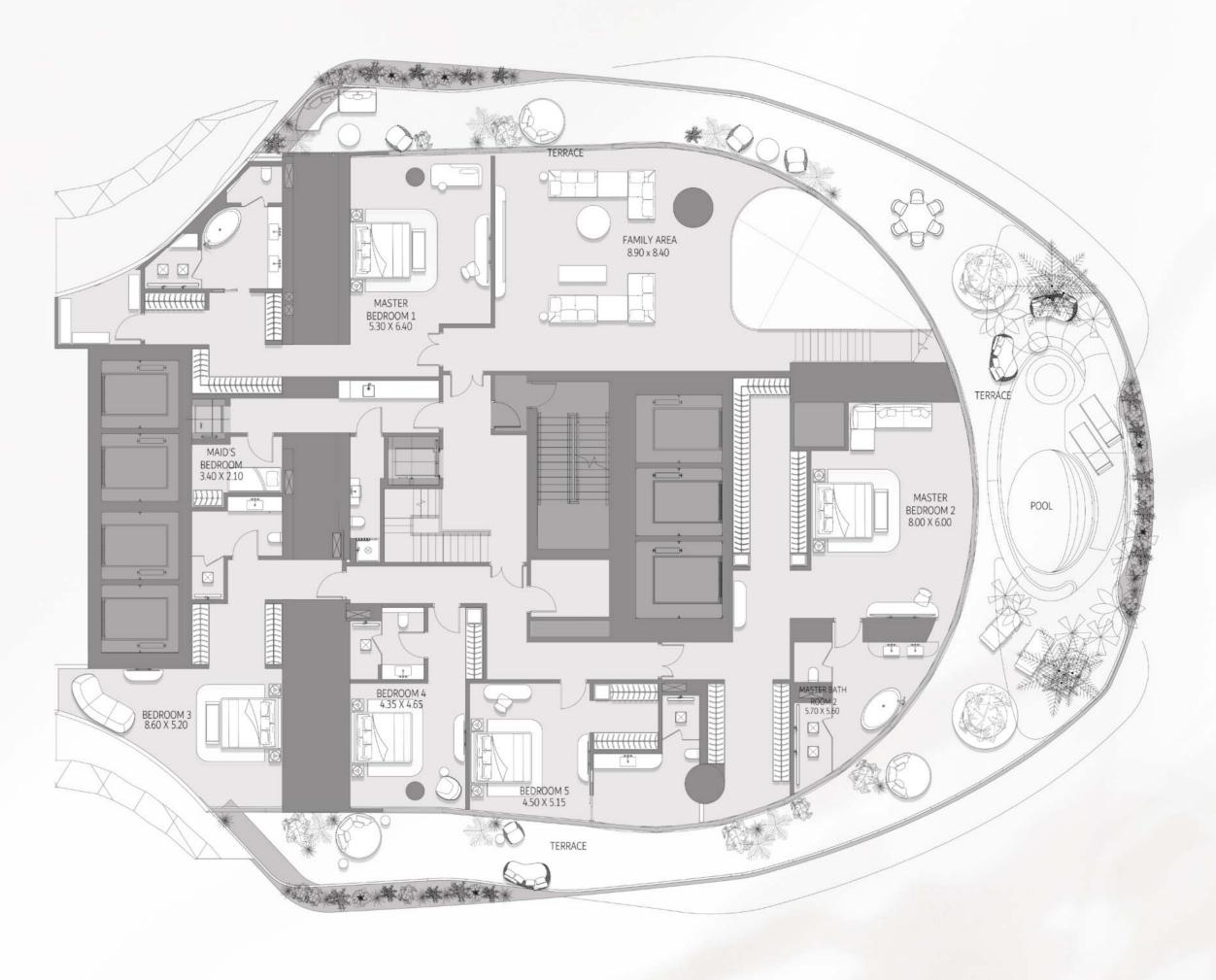


TOWER LEVEL 10
UPPER FLOOR

NAKHEEL

UNIT 902
















UNIT 1301	SQ.M	SQ.FT
INTERNAL AREA	506.7	5,454.07
EXTERNAL AREA	209.3	2,252.89
TOTAL AREA	716	7,706.96

GROUND FLOOR, FIRST FLOOR AND THIRD FLOOR

STORAGE ROOM AREA	INCLUDED
-------------------	----------

6 PARKING BAYS

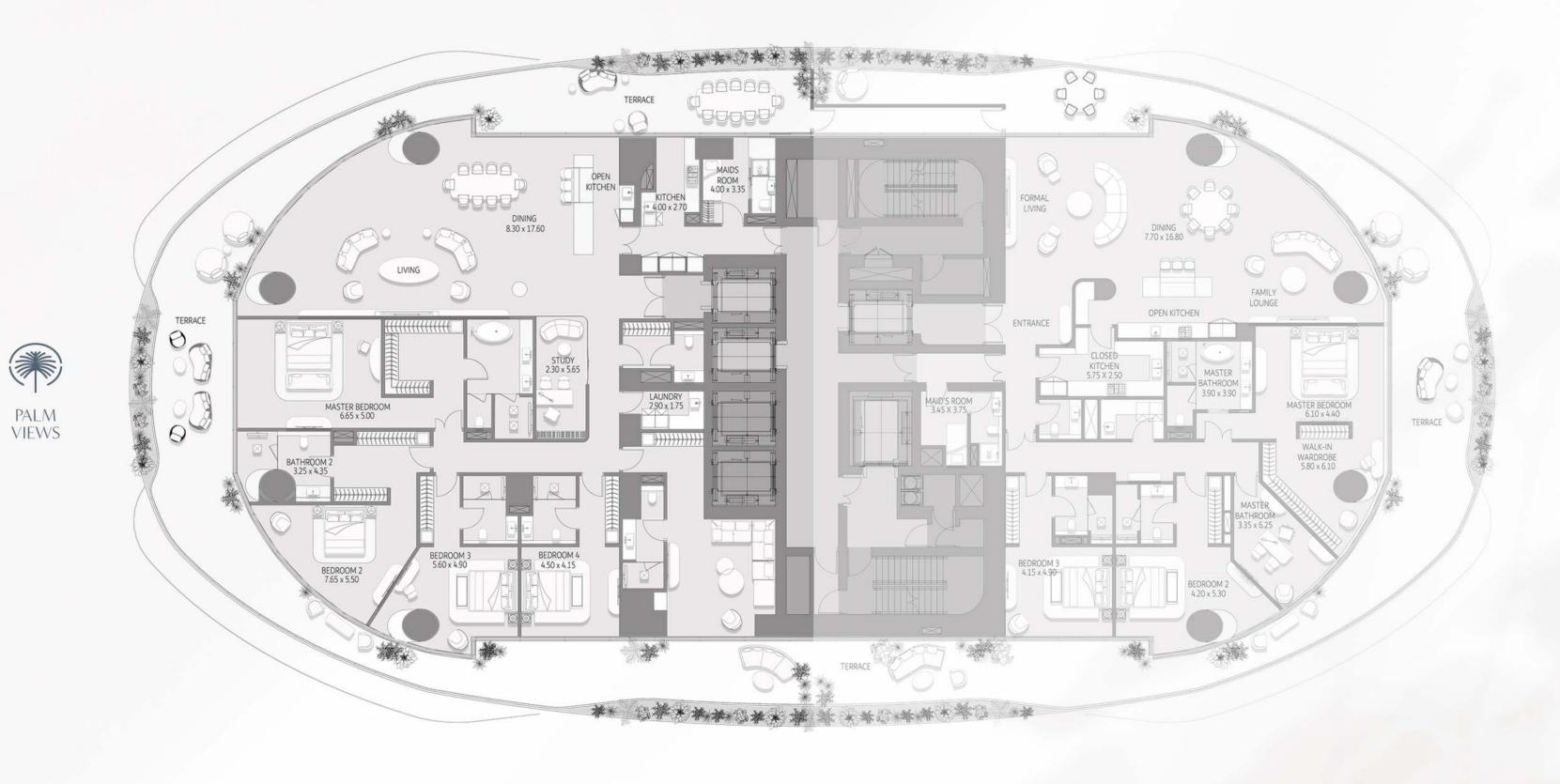
KEYPLAN



TOWER LEVEL 13

NAKHEEL













UNIT 1302	SQ.M	SQ.FT
INTERNAL AREA	410.04	4,413.63
EXTERNAL AREA	194.02	2,088.41
TOTAL AREA	604.06	6,502.05

GROUND FLOOR, FIRST FLOOR AND THIRD FLOOR

STORAGE ROOM AREA	INCLUDED

4 PARKING BAYS





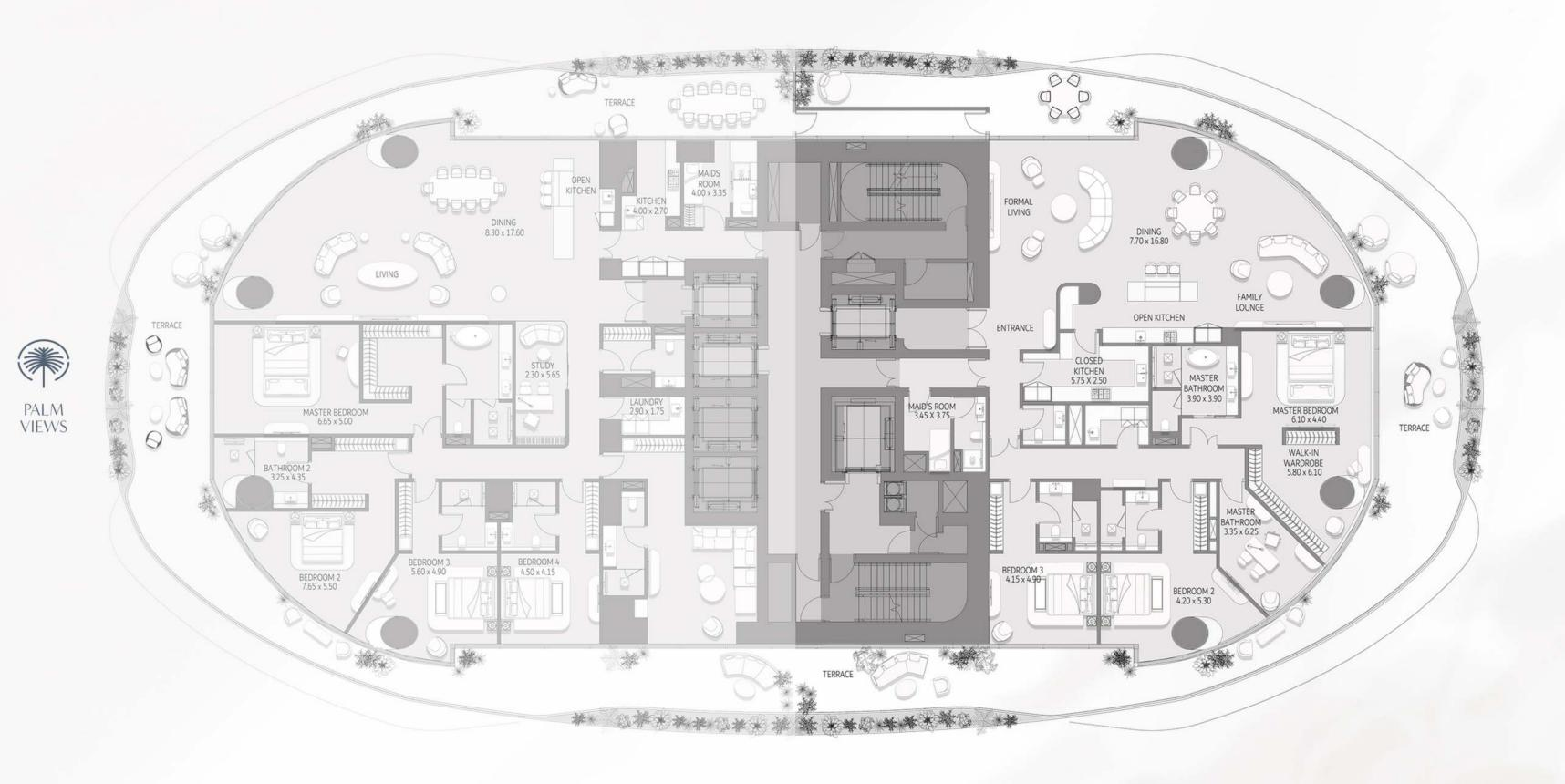
TOWER LEVEL 13

NAKHEEL





















UNIT 1401	SQ.M	SQ.FT
INTERNAL AREA	460.3	4,954.63
EXTERNAL AREA	195.12	2,100.25
TOTAL AREA	655.42	7,054.88

GROUND FLOOR, FIRST FLOOR AND THIRD FLOOR

STORAGE ROOM AREA	INCLUDED
-------------------	----------

5 PARKING BAYS

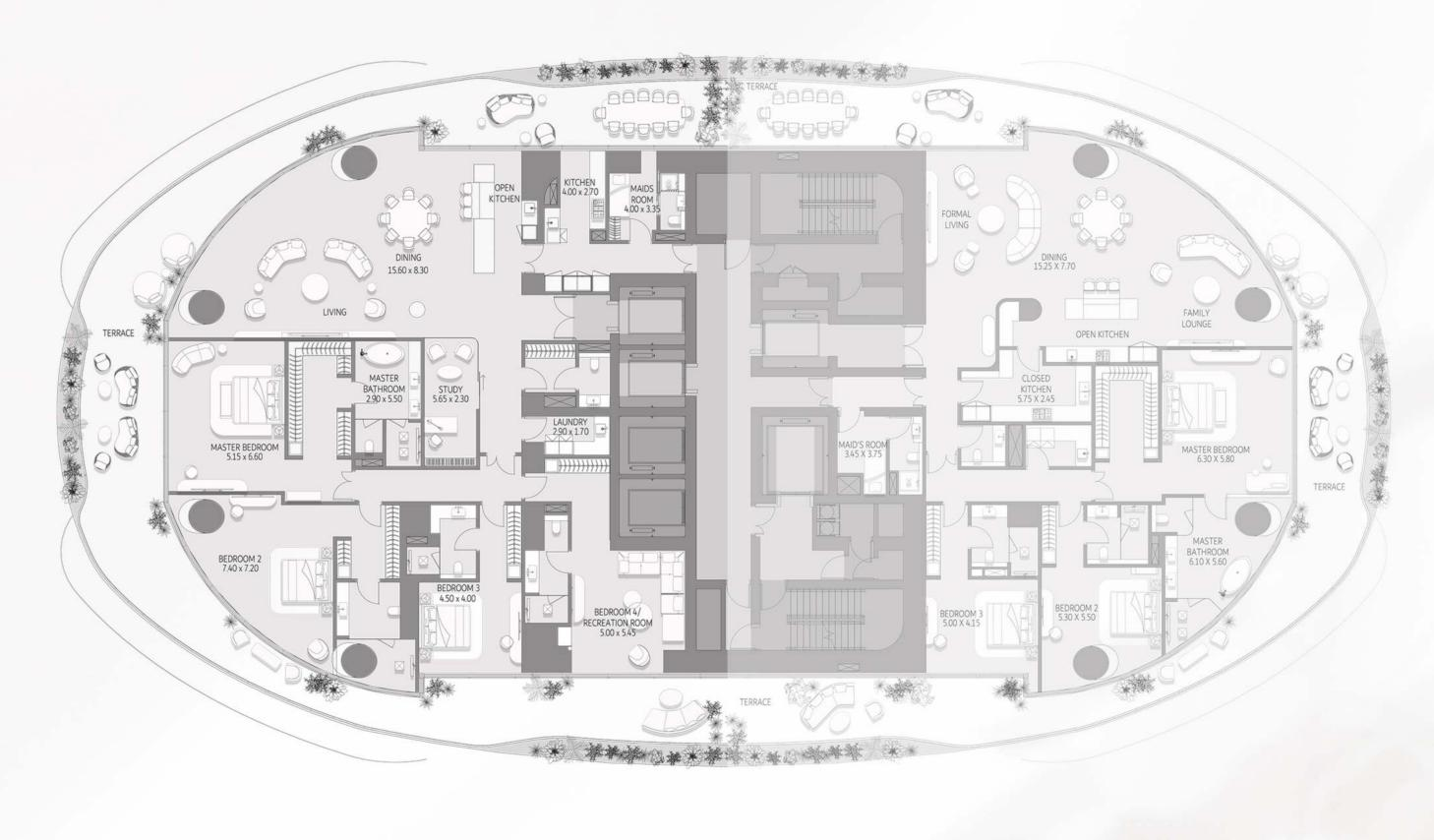
KEYPLAN



TOWER LEVEL 14

NAKHEEL



















UNIT 1402	SQ.M	SQ.FT
INTERNAL AREA	375.67	4,043.68
EXTERNAL AREA	180.84	1,946.55
TOTAL AREA	556.51	5,990.22

GROUND FLOOR, FIRST FLOOR AND THIRD FLOOR

STORAGE ROOM AREA	INCLUDED
-------------------	----------

3 PARKING BAYS

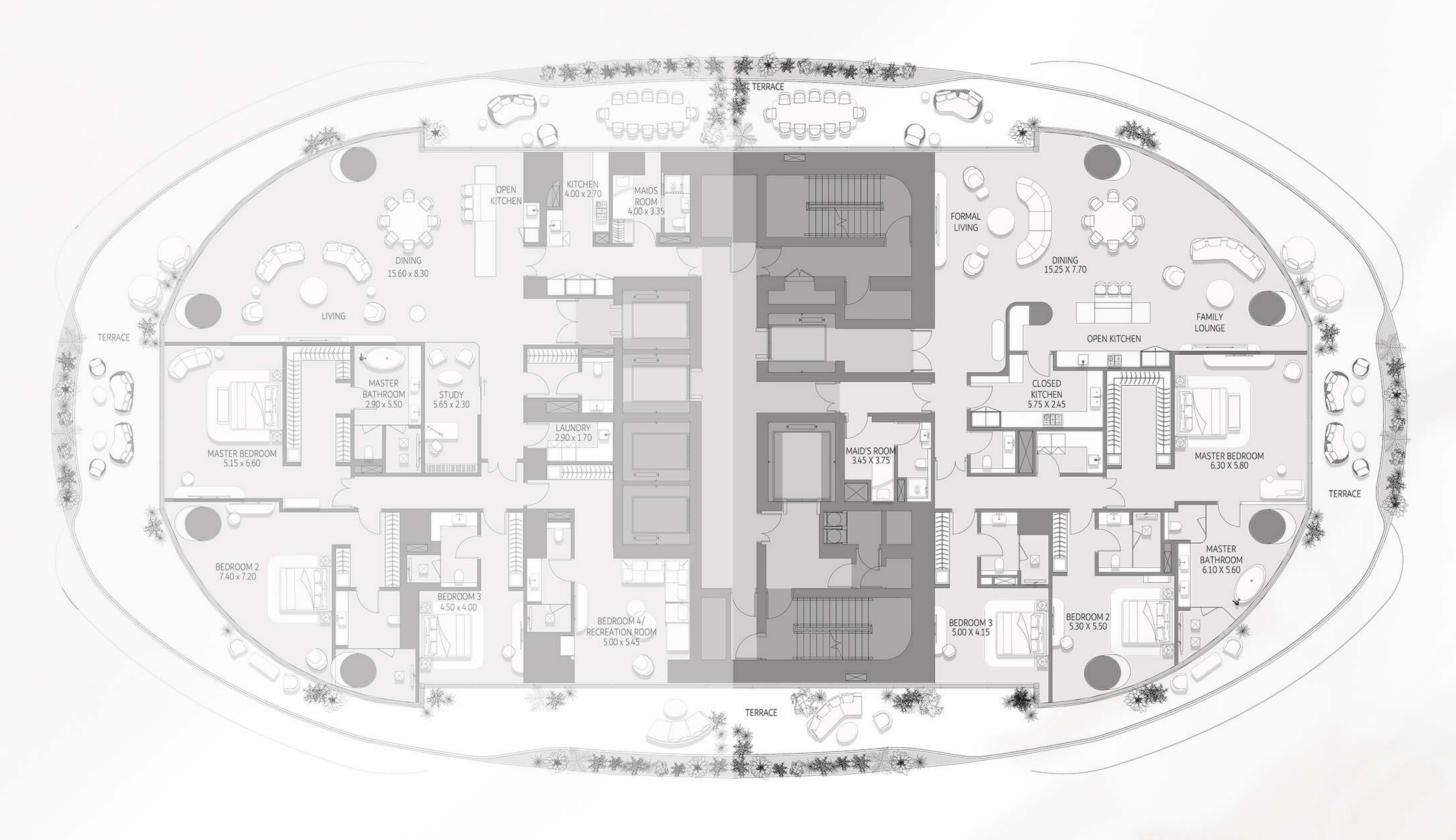
KEYPLAN



TOWER LEVEL 14

NAKHEEL




















UNIT 1501	SQ.M	SQ.FT
INTERNAL AREA	426.49	4,590.7
EXTERNAL AREA	180.45	1,942.35
TOTAL AREA	606.94	6,533.05

GROUND FLOOR, FIRST FLOOR AND THIRD FLOOR

STORAGE ROOM AREA	INCLUDED
-------------------	----------

5 PARKING BAYS

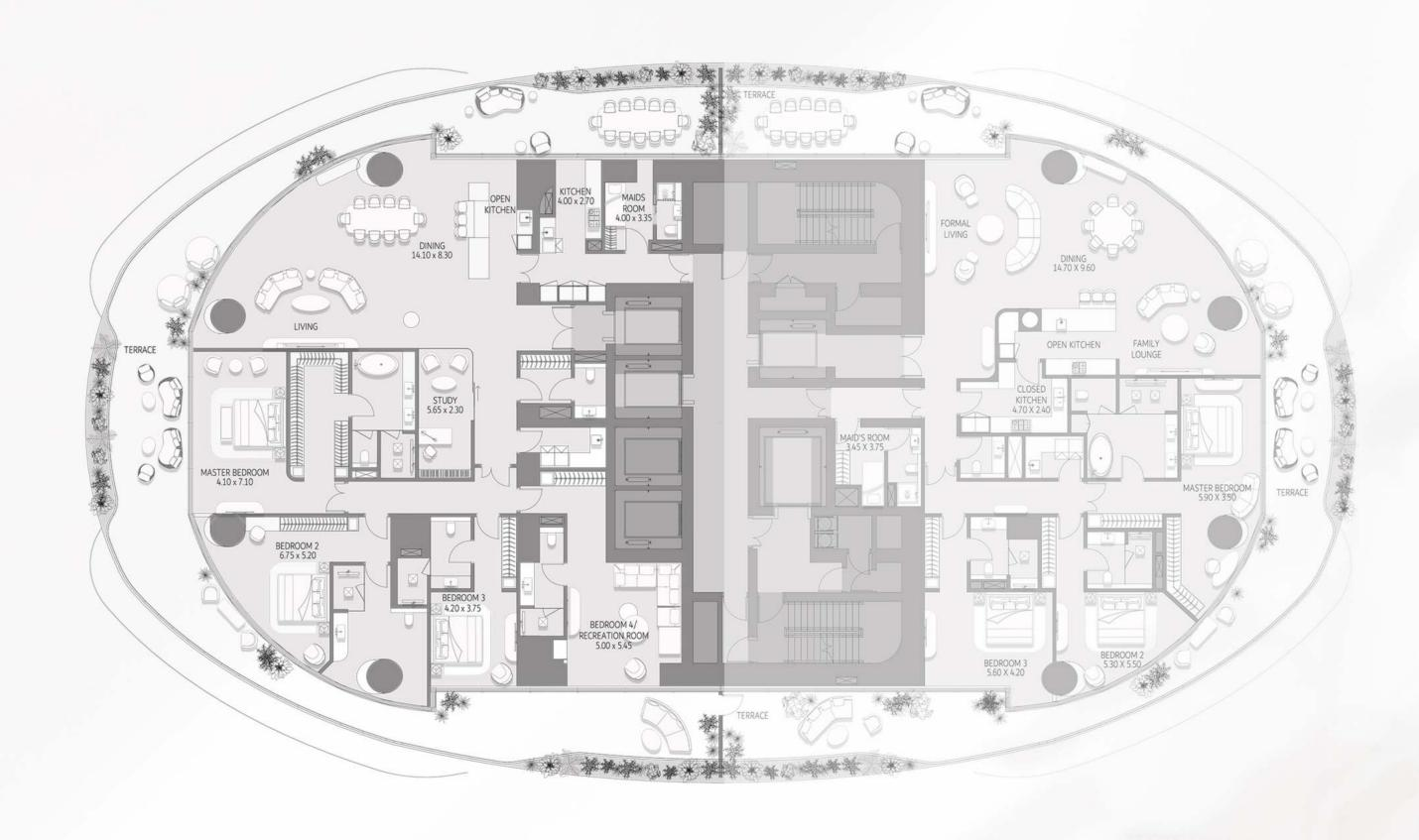
KEYPLAN



TOWER LEVEL 15

NAKHEEL




















UNIT 1502	SQ.M	SQ.FT
INTERNAL AREA	344.19	3,704.83
EXTERNAL AREA	173.98	1,872.71
TOTAL AREA	518.17	5,577.54

GROUND FLOOR, FIRST FLOOR AND THIRD FLOOR

STORAGE ROOM AREA	INCLUDED
-------------------	----------

3 PARKING BAYS

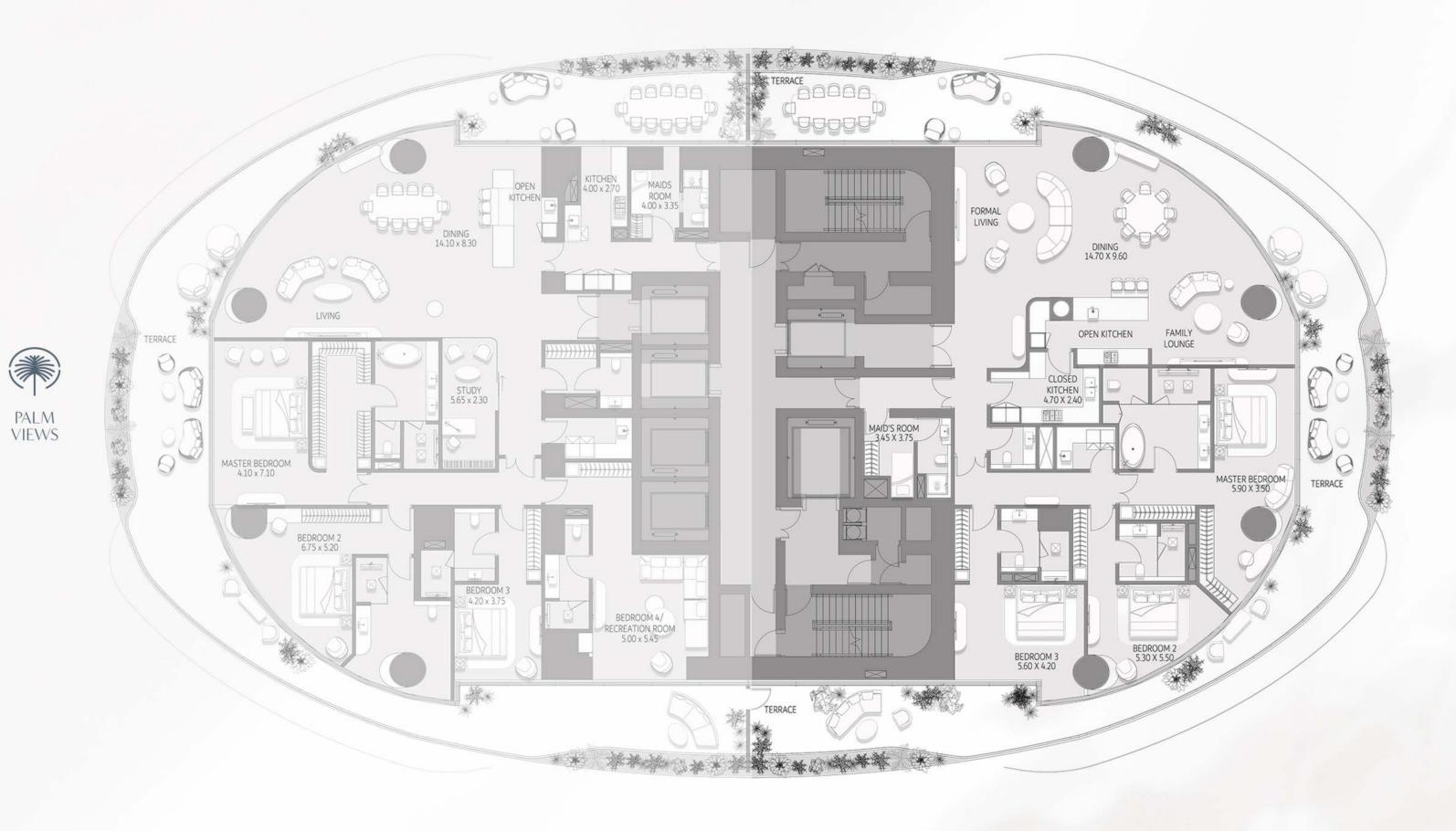
KEYPLAN



TOWER LEVEL 15

NAKHEEL


















UNIT 1601	SQ.M	SQ.FT
INTERNAL AREA	403.65	4,344.85
EXTERNAL AREA	169.73	1,826.96
TOTAL AREA	573.38	6,171.81

GROUND FLOOR, FIRST FLOOR AND THIRD FLOOR

STORAGE ROOM AREA	INCLUDED
-------------------	----------

3 PARKING BAYS

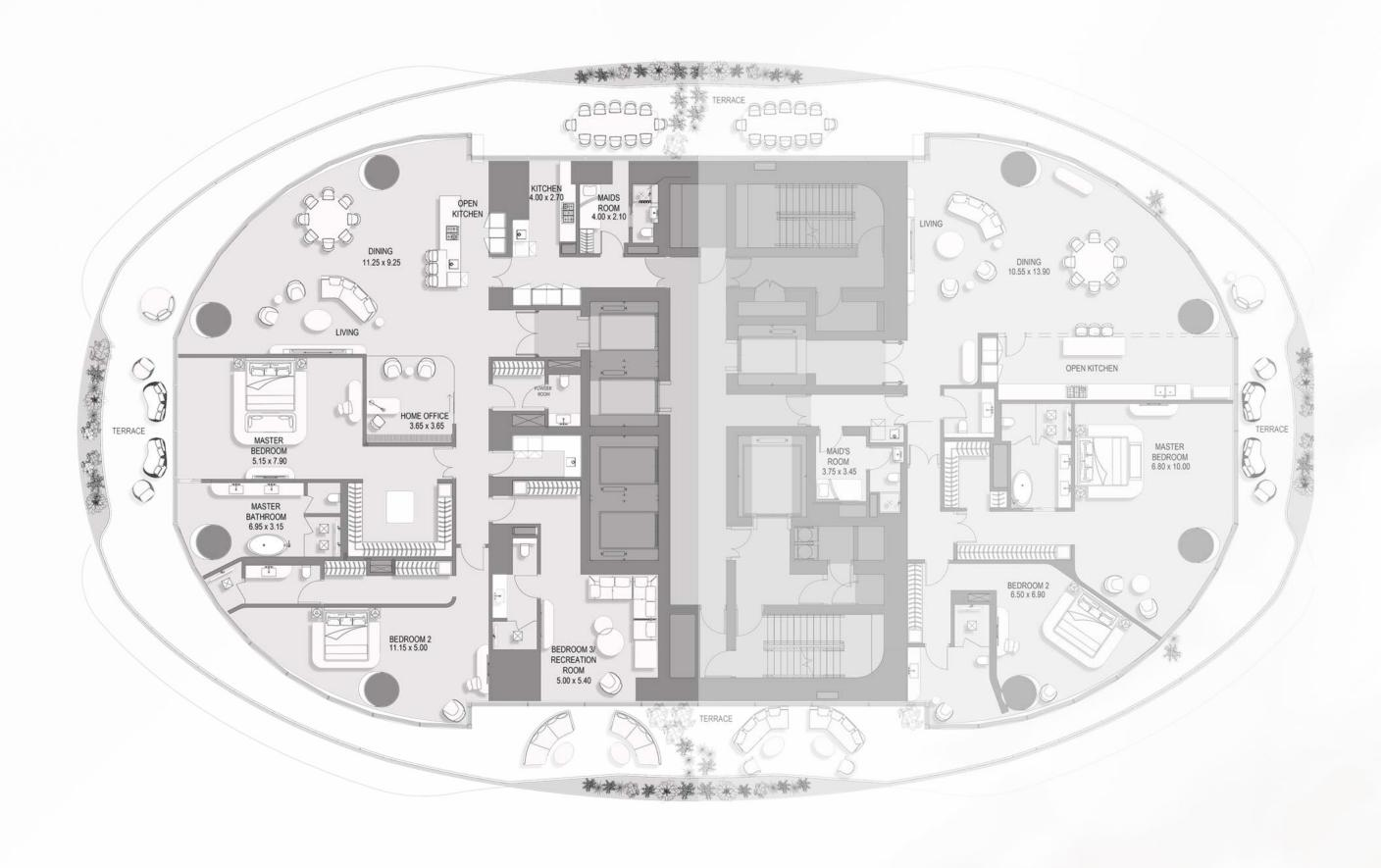
KEYPLAN



TOWER LEVEL 16

NAKHEEL















PALM VIEWS





2 BEDROOM APARTMENT

UNIT 1602	SQ.M	SQ.FT
INTERNAL AREA	326.39	3,513.23
EXTERNAL AREA	159.57	1,717.6
TOTAL AREA	485.96	5,230.83

GROUND FLOOR, FIRST FLOOR AND THIRD FLOOR

STORAGE ROOM AREA	INCLUDED
-------------------	----------

3 PARKING BAYS

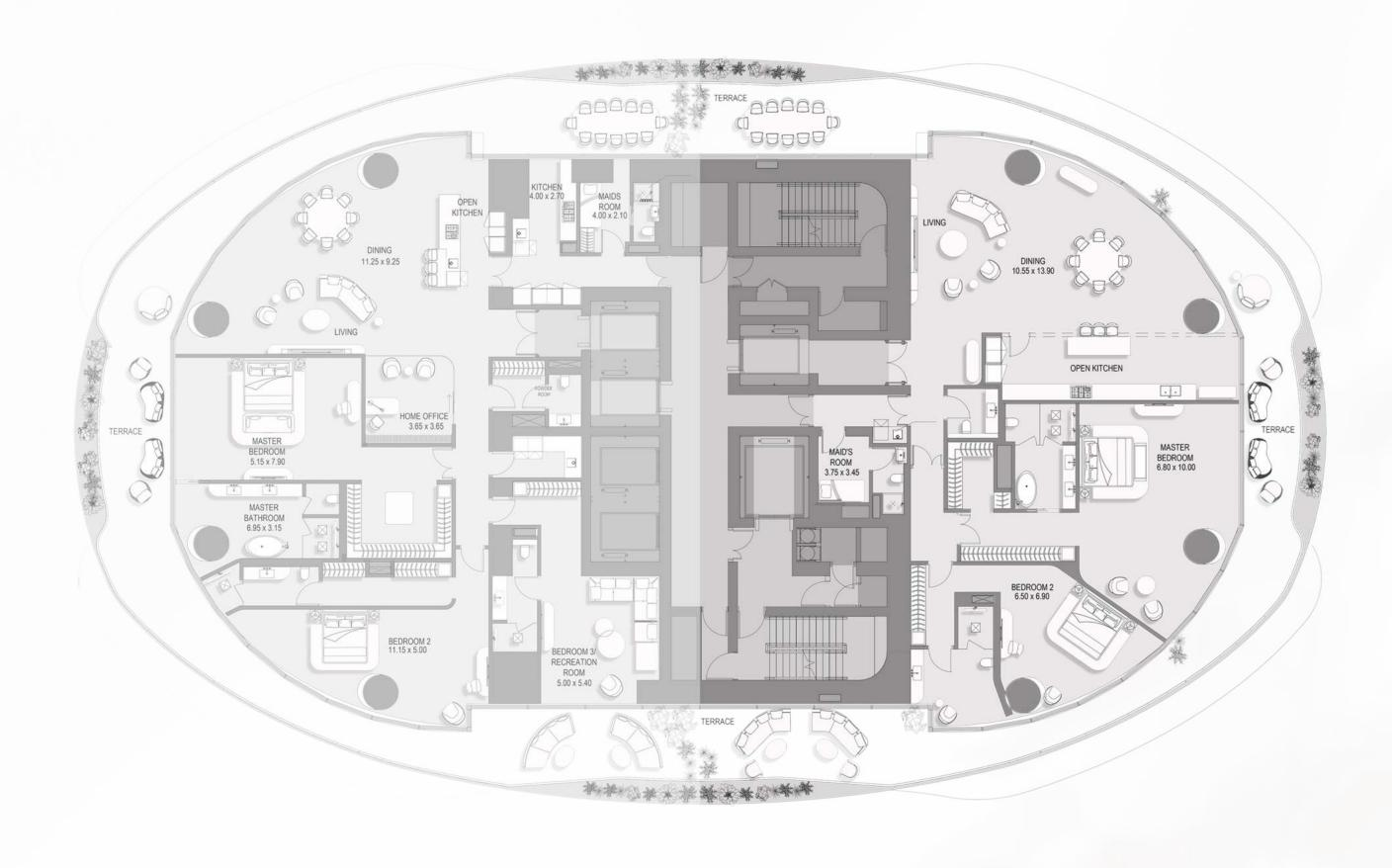
KEYPLAN



TOWER LEVEL 16

NAKHEEL













UNIT 1701	SQ.M	SQ.FT
INTERNAL AREA	386.59	4,161.22
EXTERNAL AREA	161.8	1,741.6
TOTAL AREA	548.39	5,902.82

GROUND FLOOR, FIRST FLOOR AND THIRD FLOOR

STORAGE ROOM AREA	INCLUDED
-------------------	----------

3 PARKING BAYS

KEYPLAN



TOWER LEVEL 17

NAKHEEL

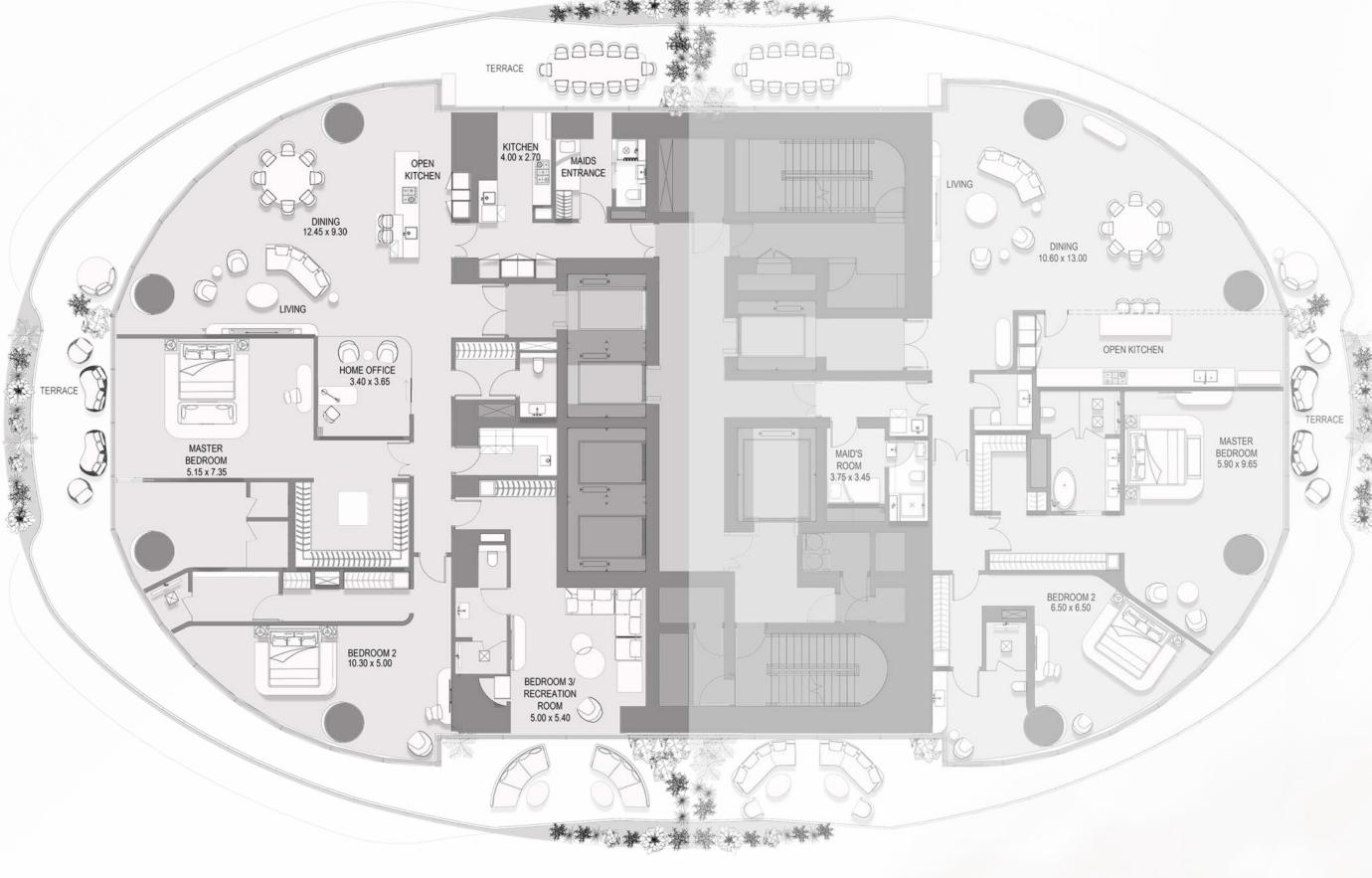


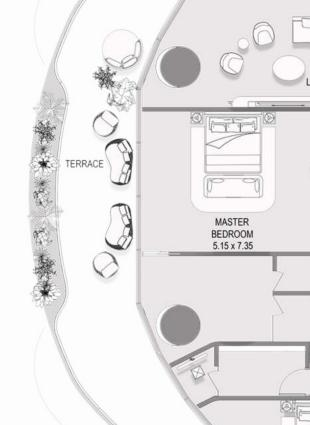


















UNIT 1702	SQ.M	SQ.FT
INTERNAL AREA	308.54	3,321.1
EXTERNAL AREA	152.38	1,640.2
TOTAL AREA	460.92	4,961.3

GROUND FLOOR, FIRST FLOOR AND THIRD FLOOR

STORAGE ROOM AREA	INCLUDED
-------------------	----------

3 PARKING BAYS

KEYPLAN



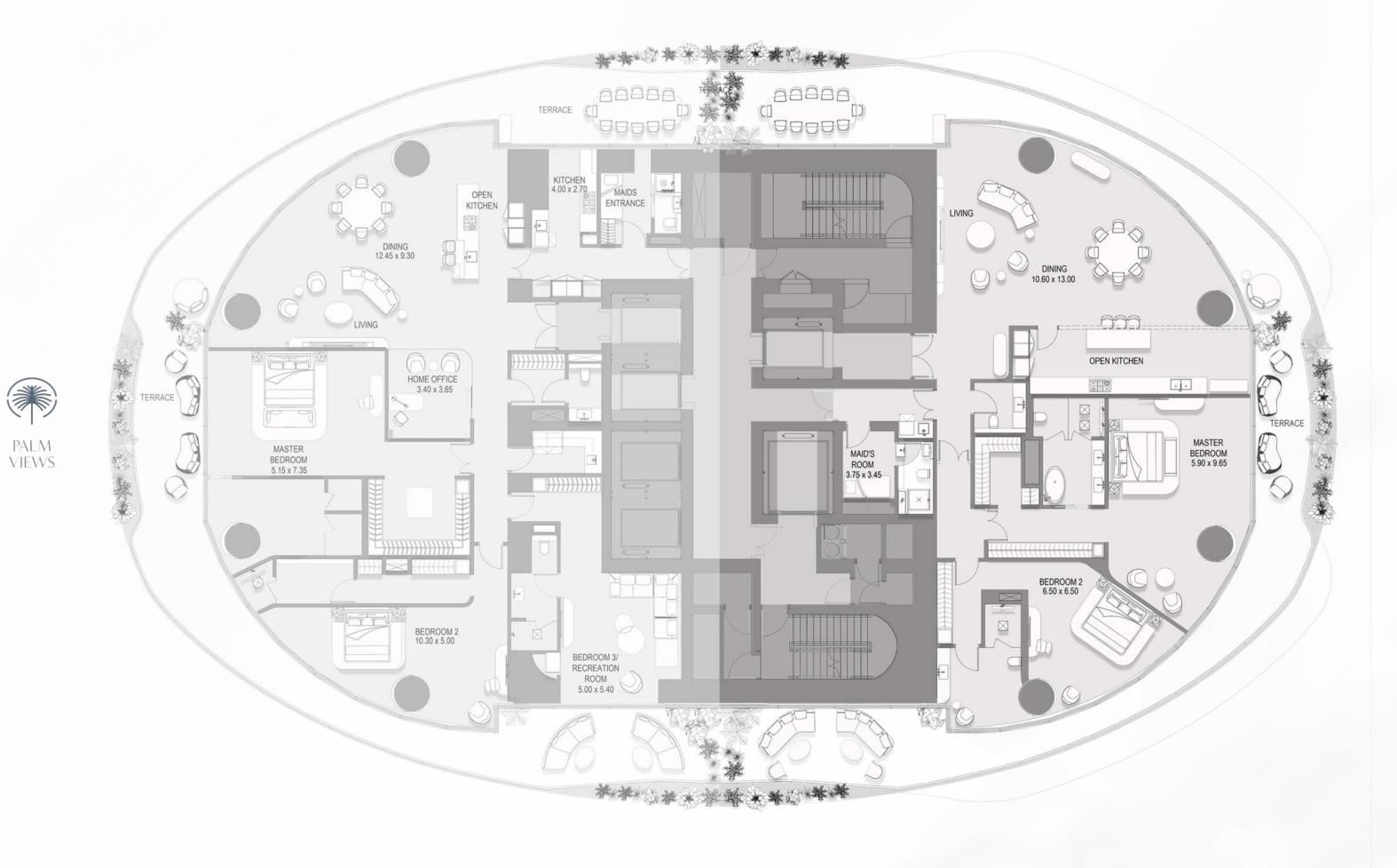
TOWER LEVEL 17

NAKHEEL





















UNIT 1801	SQ.M	SQ.FT
INTERNAL AREA	376.89	4,056.81
EXTERNAL AREA	156.8	1,687.78
TOTAL AREA	533.69	5,744.59

GROUND FLOOR, FIRST FLOOR AND THIRD FLOOR

STORAGE ROOM AREA	INCLUDED

3 PARKING BAYS

KEYPLAN

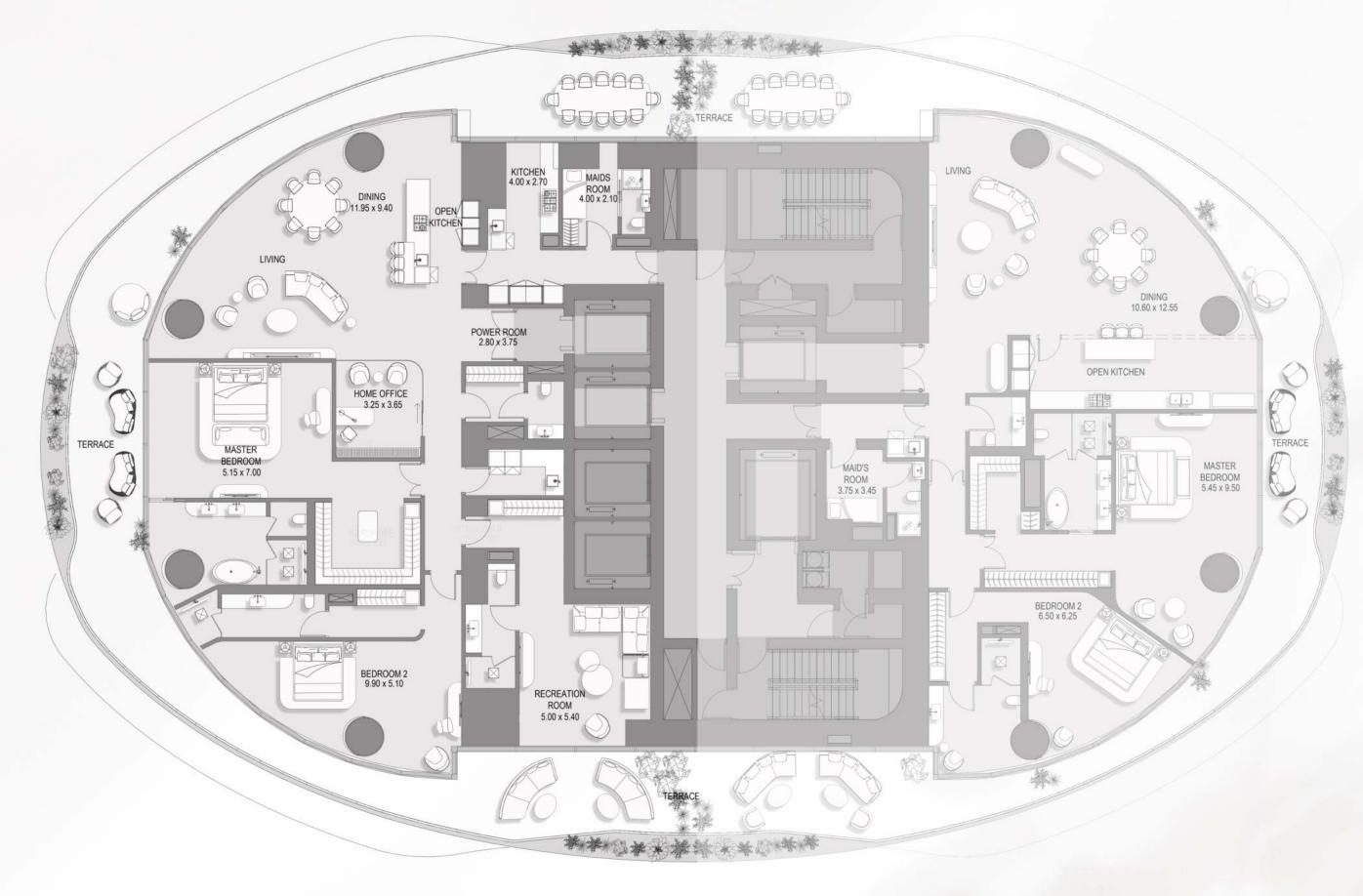
TOWER LEVEL 18

NAKHEEL

All measurements indicated on the floors plans in this document including but not limited to measurements of doors, windows, rooms, and any other area are approximate and subject to variation. The developer or seller shall not be liable for any loss, damage, or expense arising from or in connection with the use of the plans or reliance on the information contained herein or any error, omission, or misstatement. This plan is for conceptual and illustrative purposes only and should not be relied upon.



PALM VIEWS



AIN DUBAI VIEWS













UNIT 1802	SQ.M	SQ.FT
INTERNAL AREA	298.79	3,216.15
EXTERNAL AREA	147.44	1,587.03
TOTAL AREA	446.23	4,803.18

GROUND FLOOR, FIRST FLOOR AND THIRD FLOOR

STORAGE ROOM AREA	INCLUDED
-------------------	----------

3 PARKING BAYS

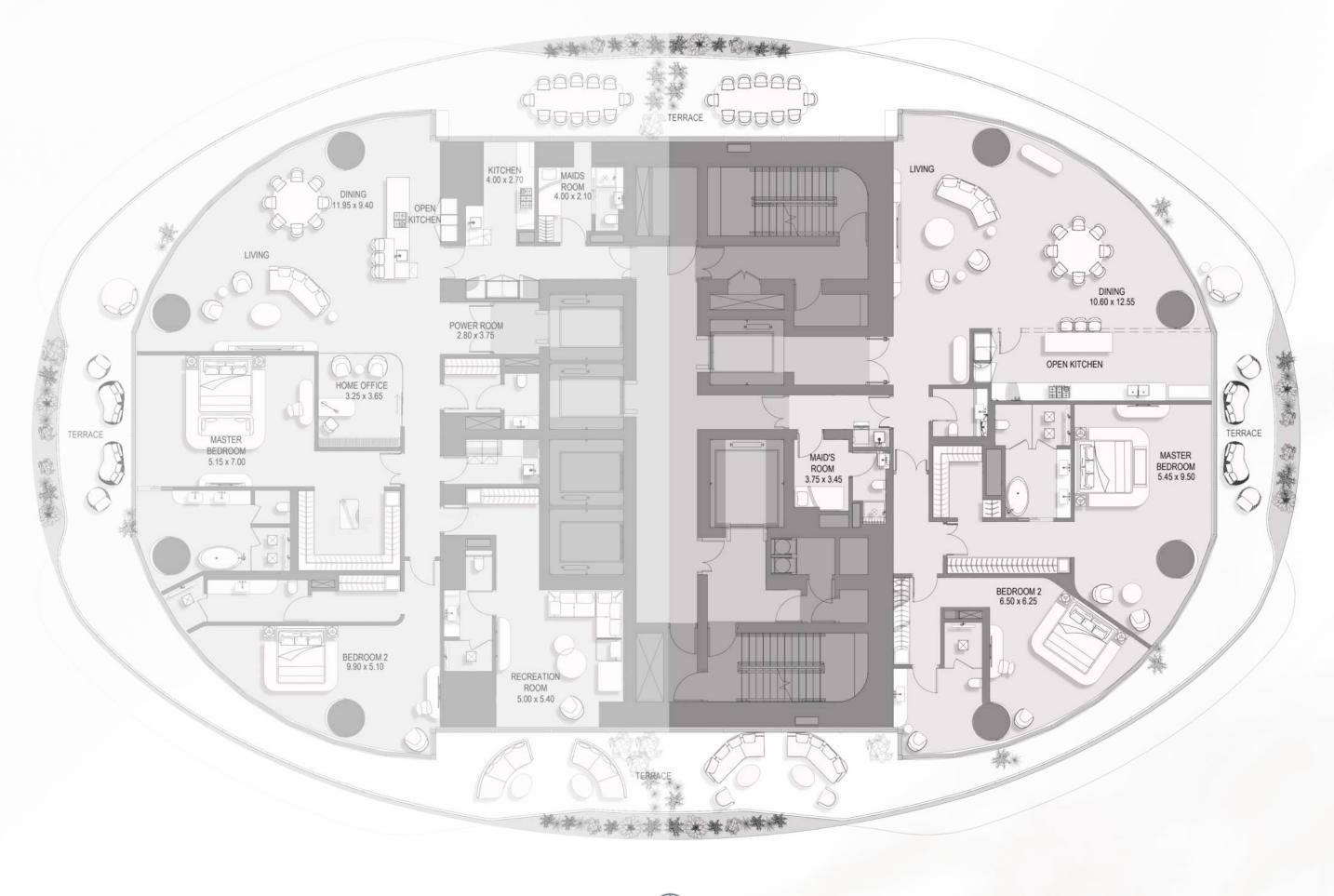
KEYPLAN



TOWER LEVEL 18

NAKHEEL



















UNIT 1901	SQ.M	SQ.FT
INTERNAL AREA	370.22	3,985.01
EXTERNAL AREA	156.32	1,682.61
TOTAL AREA	526.54	5,667.63

GROUND FLOOR, FIRST FLOOR AND THIRD FLOOR

STORAGE ROOM AREA	INCLUDED
-------------------	----------

3 PARKING BAYS

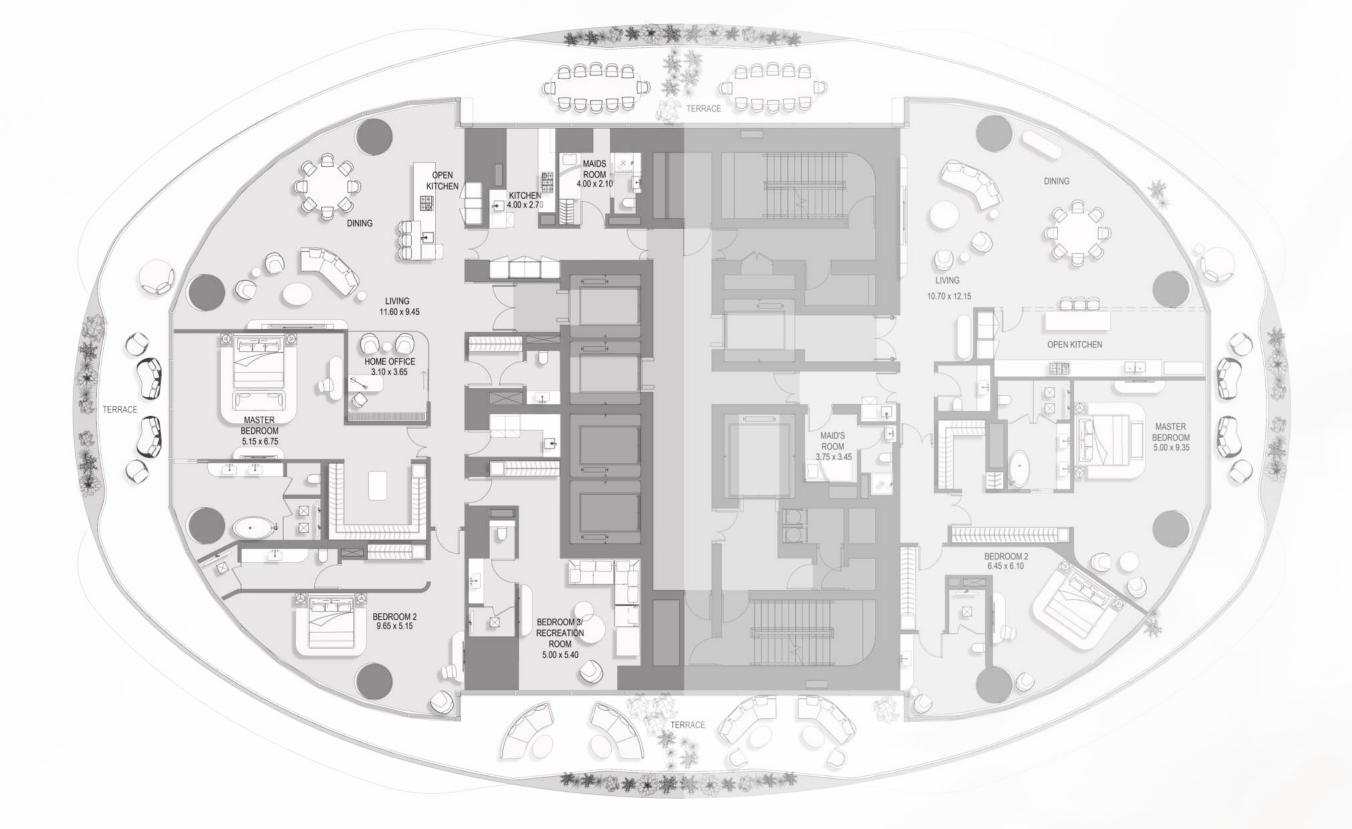
KEYPLAN



TOWER LEVEL 19

NAKHEEL



















UNIT 1902	SQ.M	SQ.FT
INTERNAL AREA	291.97	3,142.74
EXTERNAL AREA	147.14	1,583.8
TOTAL AREA	439.11	4,726.54

GROUND FLOOR, FIRST FLOOR AND THIRD FLOOR

STORAGE ROOM AREA	INCLUDED
-------------------	----------

3 PARKING BAYS

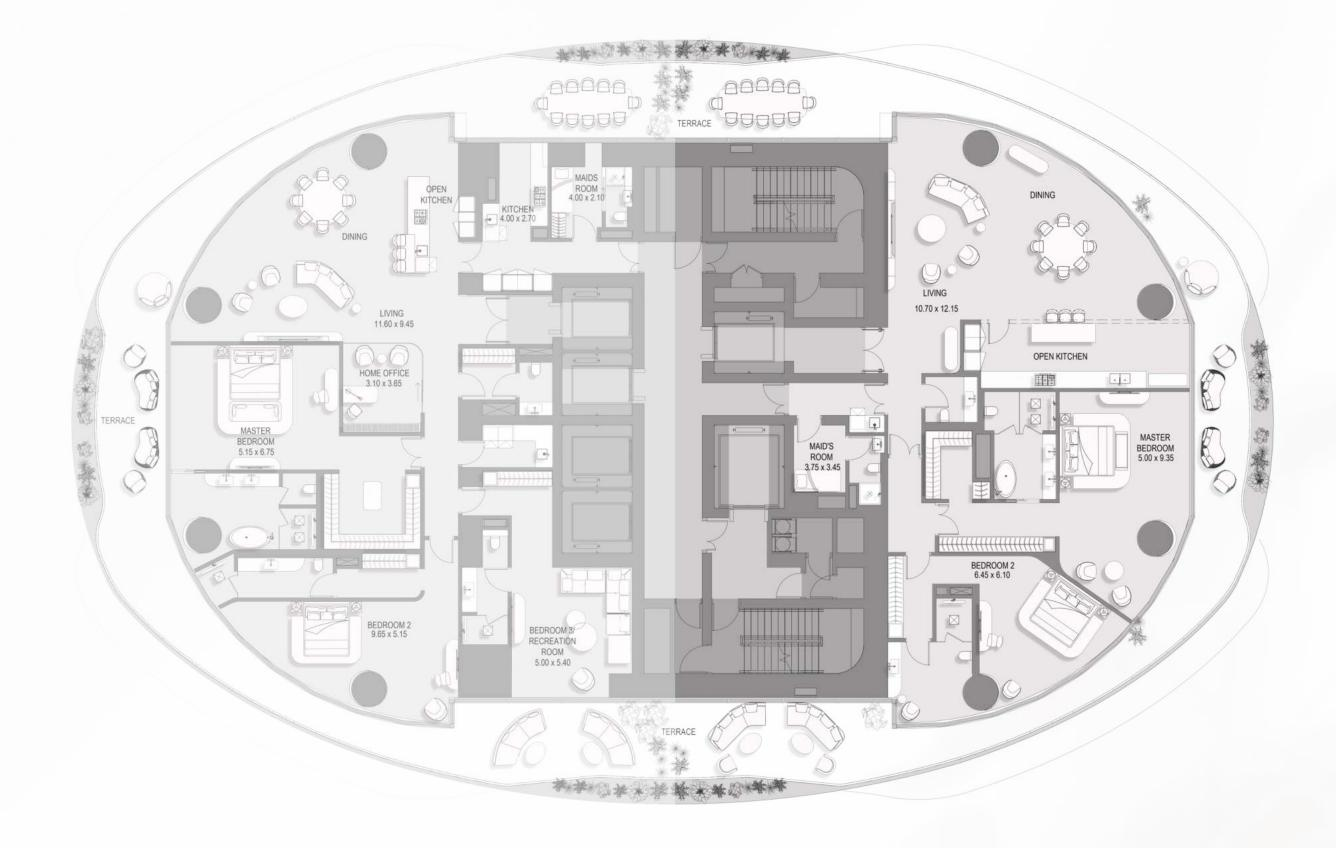
KEYPLAN



TOWER LEVEL 19

NAKHEEL




















UNIT 2001	SQ.M	SQ.FT
INTERNAL AREA	361.48	3,890.94
EXTERNAL AREA	154.31	1,660.98
TOTAL AREA	515.79	5,551.92

GROUND FLOOR, FIRST FLOOR AND THIRD FLOOR

STORAGE ROOM AREA	INCLUDED
-------------------	----------

3 PARKING BAYS

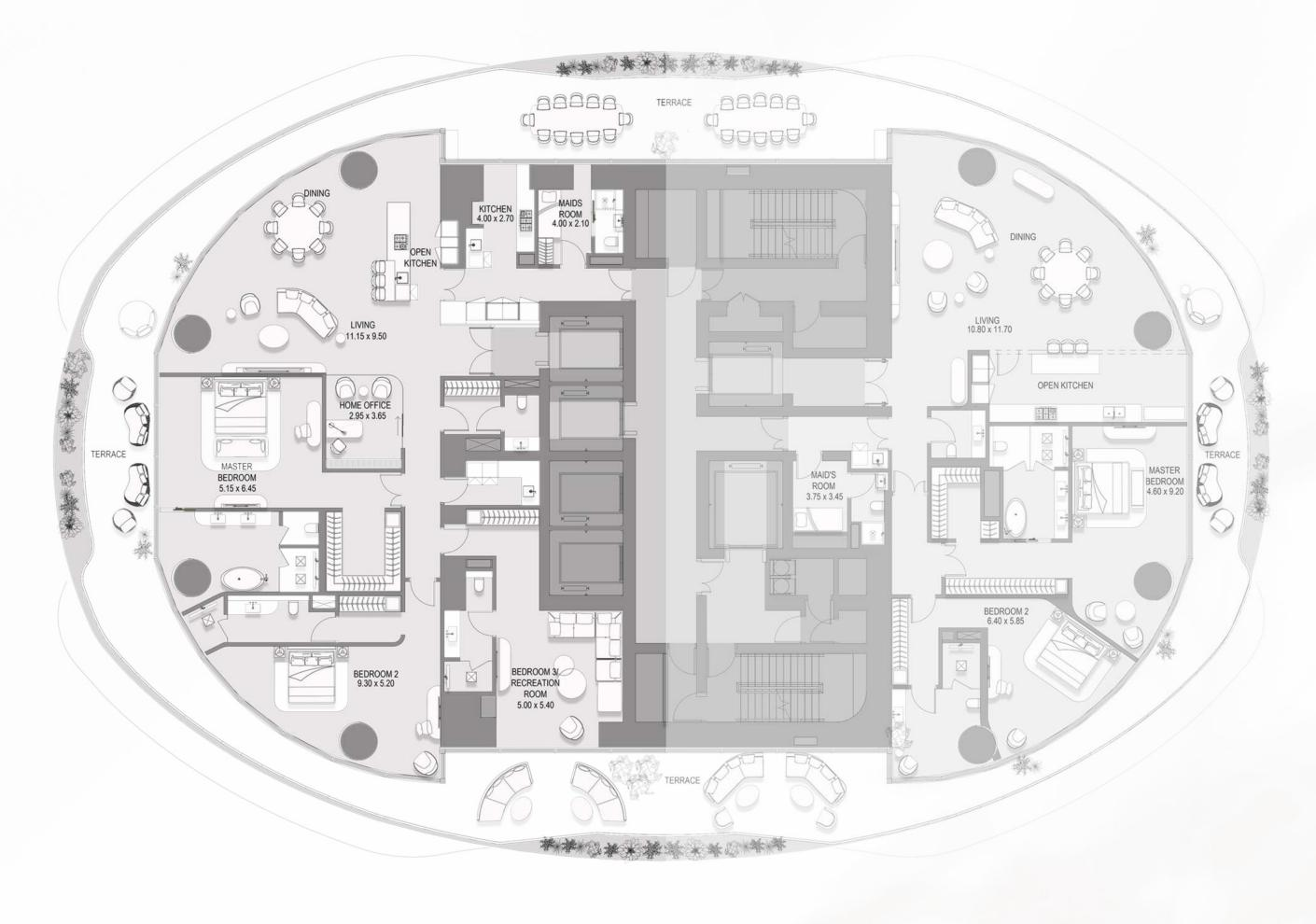
KEYPLAN



TOWER LEVEL 20

NAKHEEL















UNIT 2002	SQ.M	SQ.FT
INTERNAL AREA	283	3,046.19
EXTERNAL AREA	145.32	1,564.21
TOTAL AREA	428.32	4,610.4

GROUND FLOOR, FIRST FLOOR AND THIRD FLOOR

STORAGE ROOM AREA	INCLUDED
-------------------	----------

3 PARKING BAYS

KEYPLAN



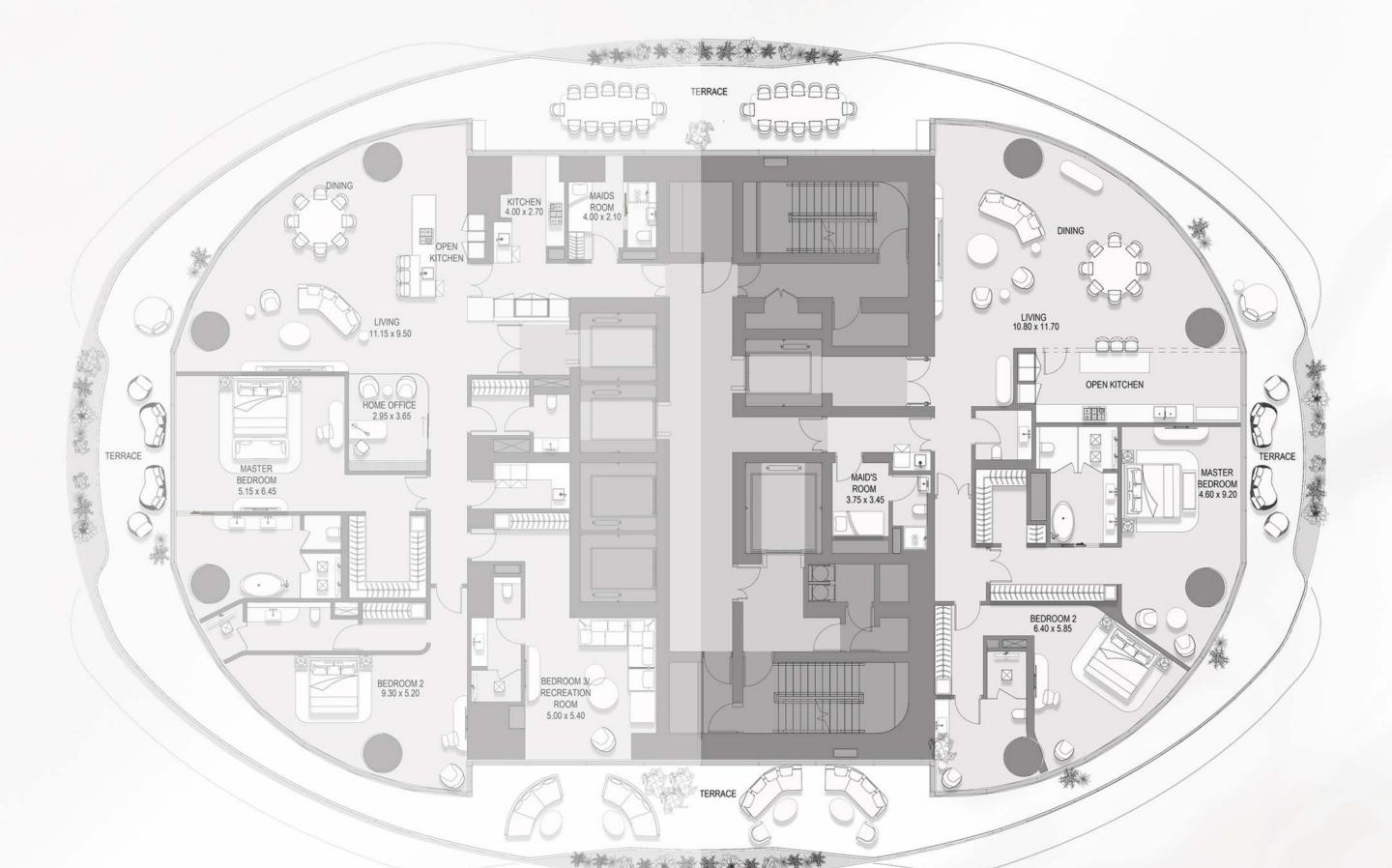
TOWER LEVEL 20

NAKHEEL



















PALM VIEWS





3 BEDROOM APARTMENT

UNIT 2101	SQ.M	SQ.FT
INTERNAL AREA	357.81	3,851.43
EXTERNAL AREA	155.42	1,672.93
TOTAL AREA	513.23	5,524.36

GROUND FLOOR, FIRST FLOOR AND THIRD FLOOR

STORAGE ROOM AREA	INCLUDED
-------------------	----------

3 PARKING BAYS

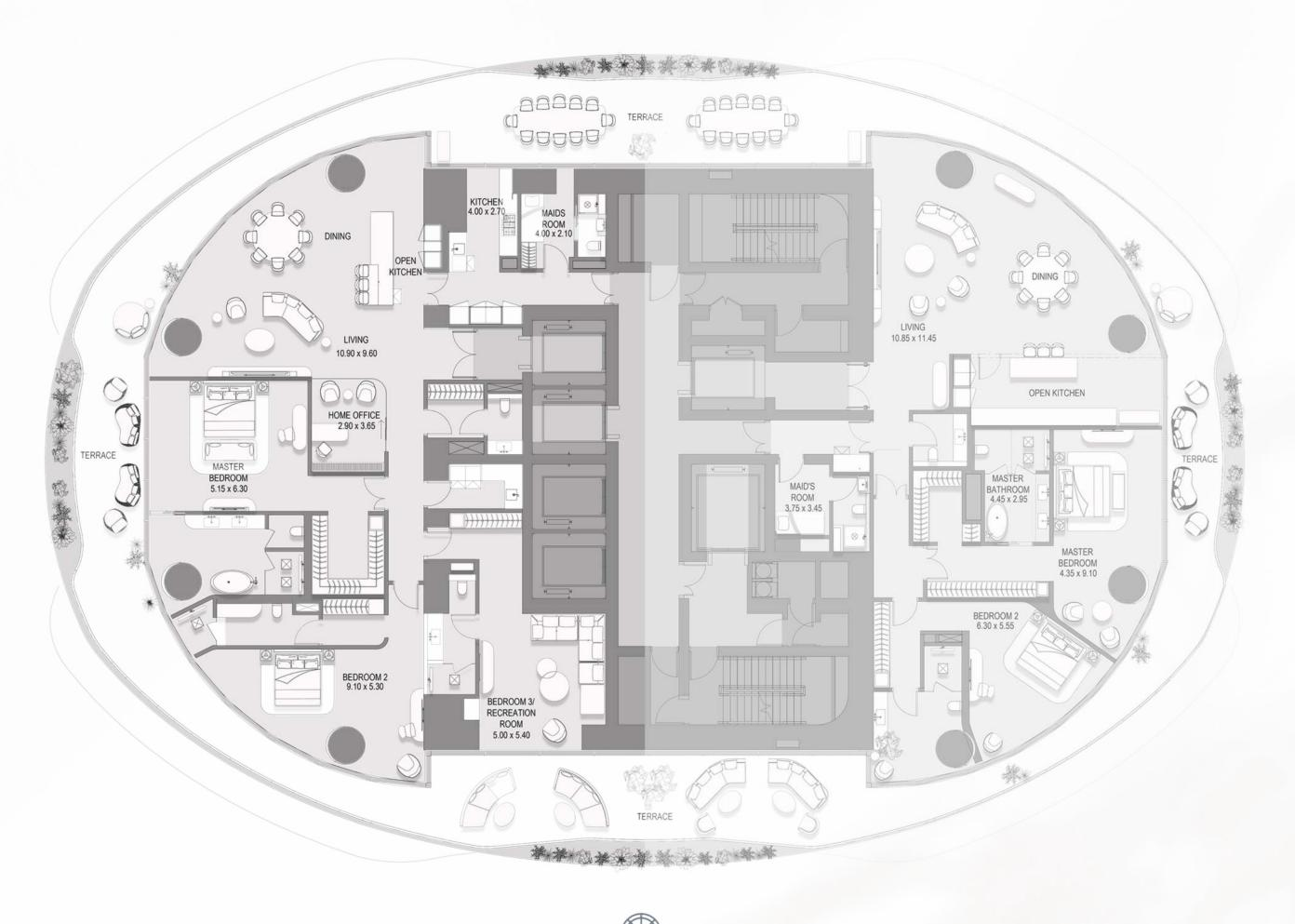
KEYPLAN



TOWER LEVEL 21

NAKHEEL





















UNIT 2102	SQ.M	SQ.FT
INTERNAL AREA	279.22	3,005.5
EXTERNAL AREA	146.55	1,577.45
TOTAL AREA	425.77	4,582.95

GROUND FLOOR, FIRST FLOOR AND THIRD FLOOR

LUDED

3 PARKING BAYS

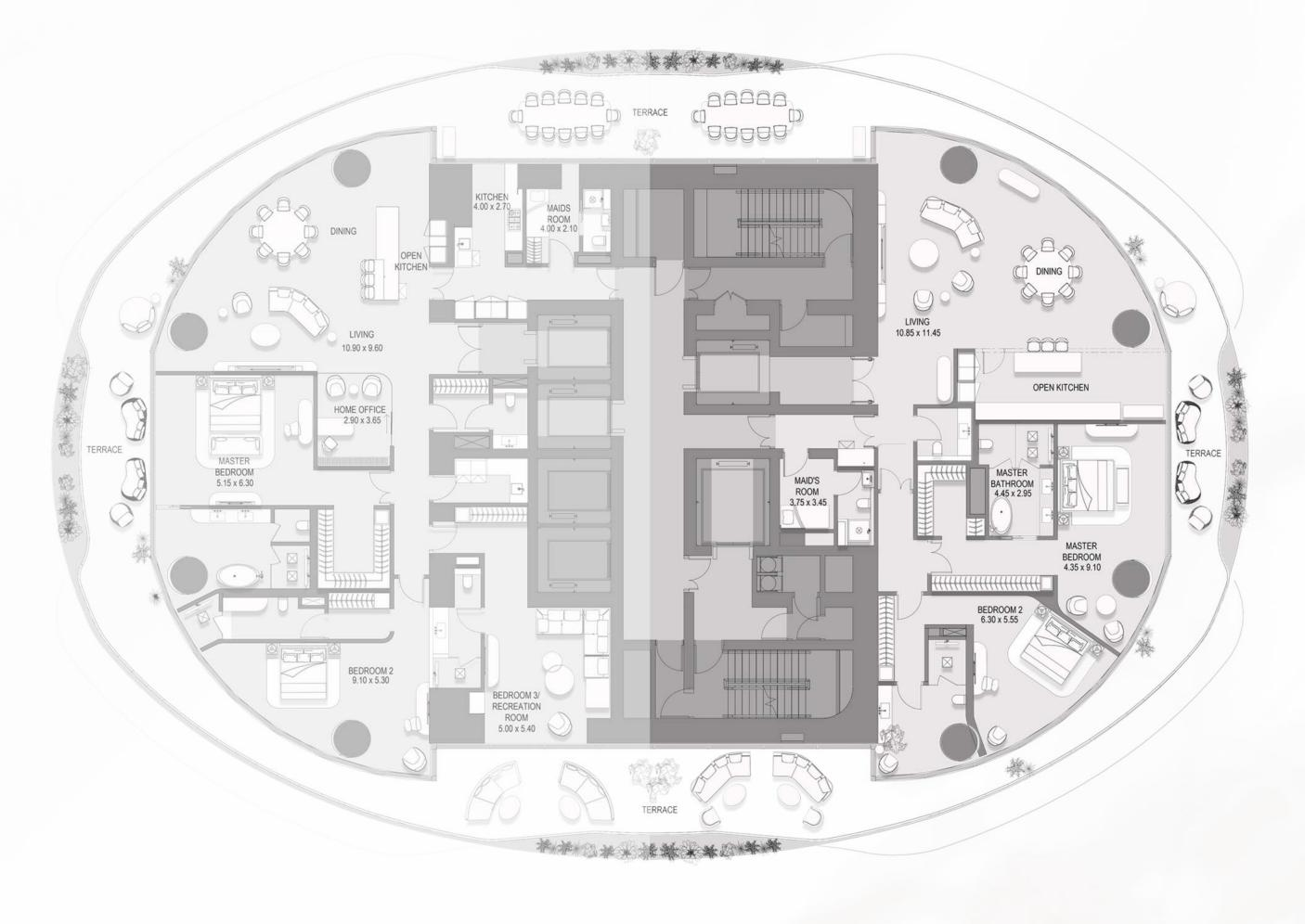
KEYPLAN



TOWER LEVEL 21

NAKHEEL



















UNIT 2201	SQ.M	SQ.FT
INTERNAL AREA	350.35	3,771.14
EXTERNAL AREA	152.35	1,639.88
TOTAL AREA	502.7	5,411.02

GROUND FLOOR, FIRST FLOOR AND THIRD FLOOR

STORAGE ROOM AREA	INCLUDED
-------------------	----------

3 PARKING BAYS

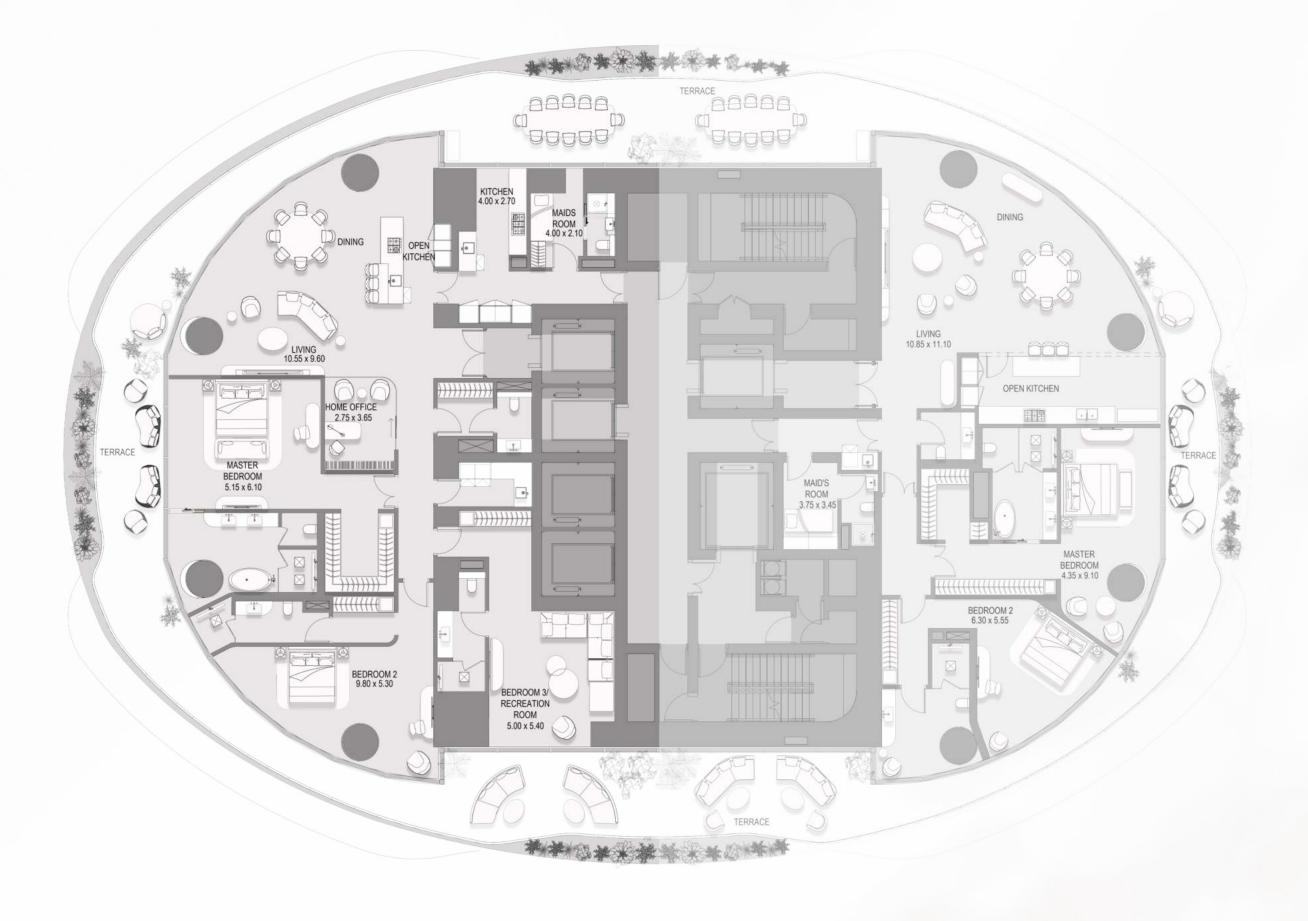
KEYPLAN



TOWER LEVEL 22

NAKHEEL




















UNIT 2202	SQ.M	SQ.FT
INTERNAL AREA	271.52	2,922.62
EXTERNAL AREA	143.72	1,546.99
TOTAL AREA	415.24	4,469.61

GROUND FLOOR, FIRST FLOOR AND THIRD FLOOR

STORAGE ROOM AREA	INCLUDED

3 PARKING BAYS

KEYPLAN

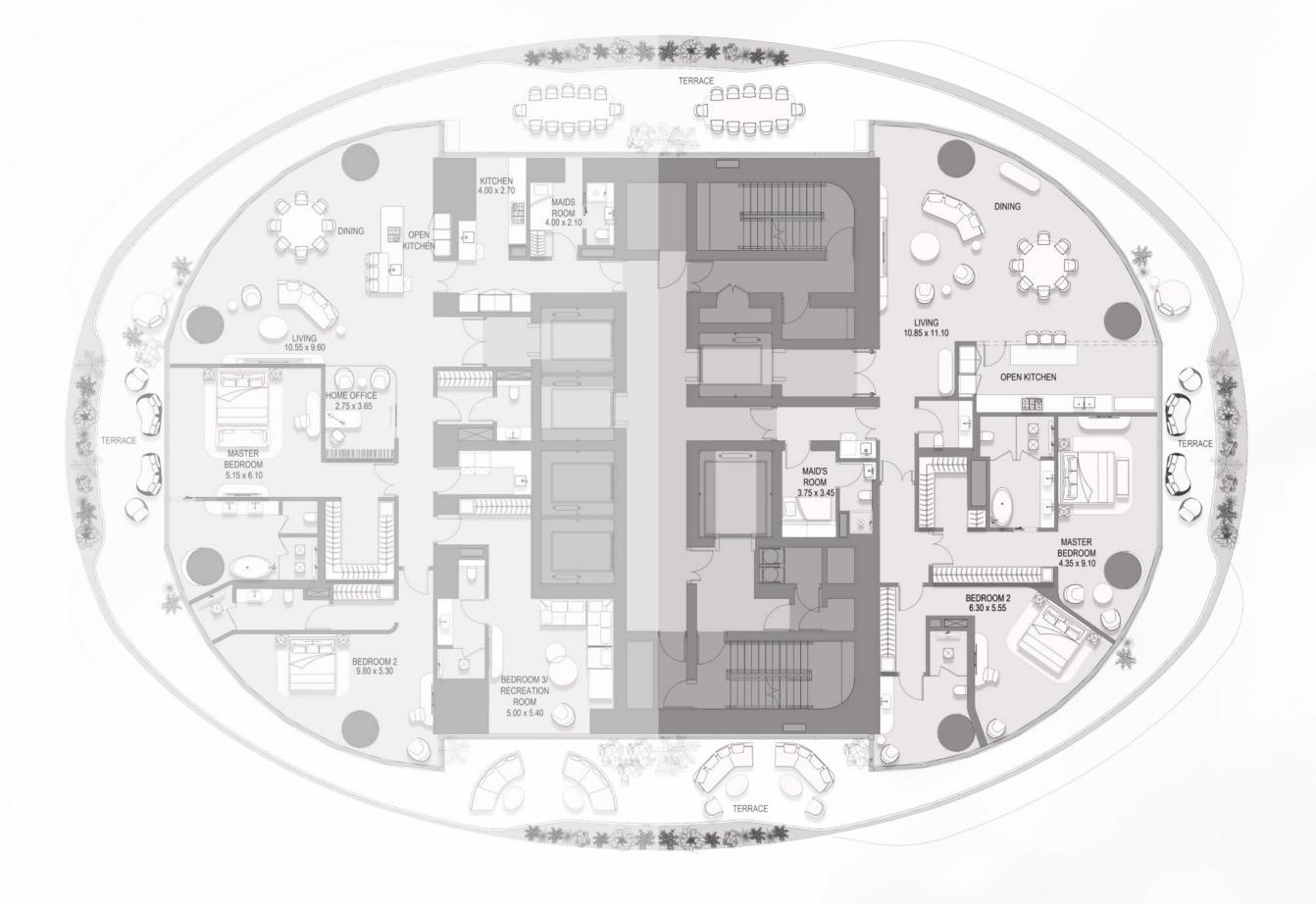


TOWER LEVEL 22

NAKHEEL

All measurements indicated on the floors plans in this document including but not limited to measurements of doors, windows, rooms, and any other area are approximate and subject to variation. The developer or seller shall not be liable for any loss, damage, or expense arising from or in connection with the use of the plans or reliance on the information contained herein or any error, omission, or misstatement. This plan is for conceptual and illustrative purposes only and should not be relied upon.







PALM VIEWS













UNIT 2301	SQ.M	SQ.FT
INTERNAL AREA	715.91	7,705.99
EXTERNAL AREA	240.92	2,593.24
TOTAL AREA	956.83	10,299.23

GROUND FLOOR, FIRST FLOOR AND THIRD FLOOR

STORAGE ROOM AREA	INCLUDED
LEVEL 2	
DRIVERS QUARTERS	INCLUDED

5 PARKING BAYS

KEYPLAN

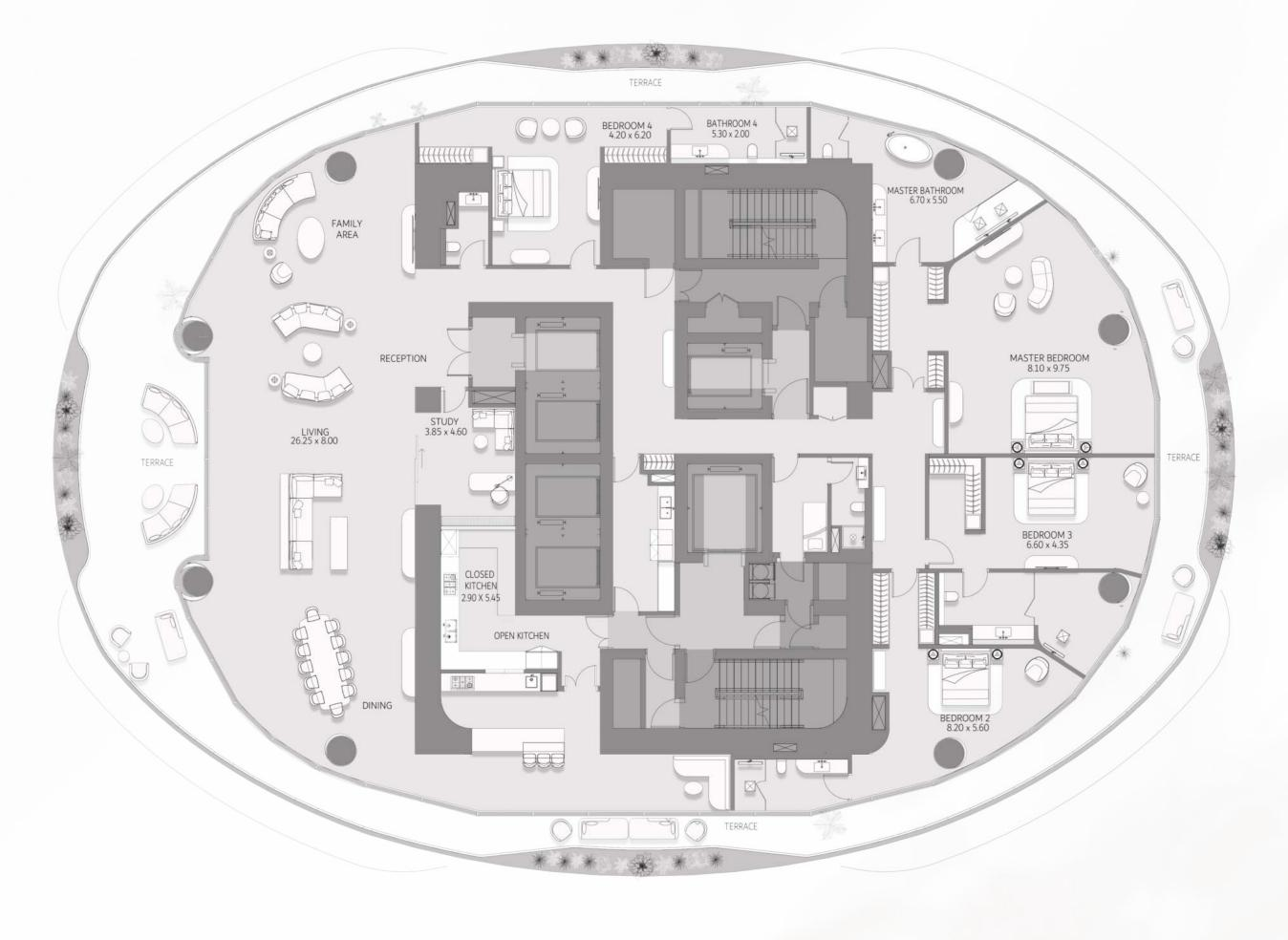


TOWER LEVEL 23

NAKHEEL

All measurements indicated on the floors plans in this document including but not limited to measurements of doors, windows, rooms, and any other area are approximate and subject to variation. The developer or seller shall not be liable for any loss, damage, or expense arising from or in connection with the use of the plans or reliance on the information contained herein or any error, omission, or misstatement. This plan is for conceptual and illustrative purposes only and should not be relied upon.







PALM VIEWS













UNIT 2401	SQ.M	SQ.FT
INTERNAL AREA	705.82	7,597.38
EXTERNAL AREA	245.21	2,639.42
TOTAL AREA	951.03	10,236.8

GROUND FLOOR, FIRST FLOOR AND THIRD FLOOR

STORAGE ROOM AREA	INCLUDED
LEVEL 2	

INCLUDED DRIVERS QUARTERS

5 PARKING BAYS

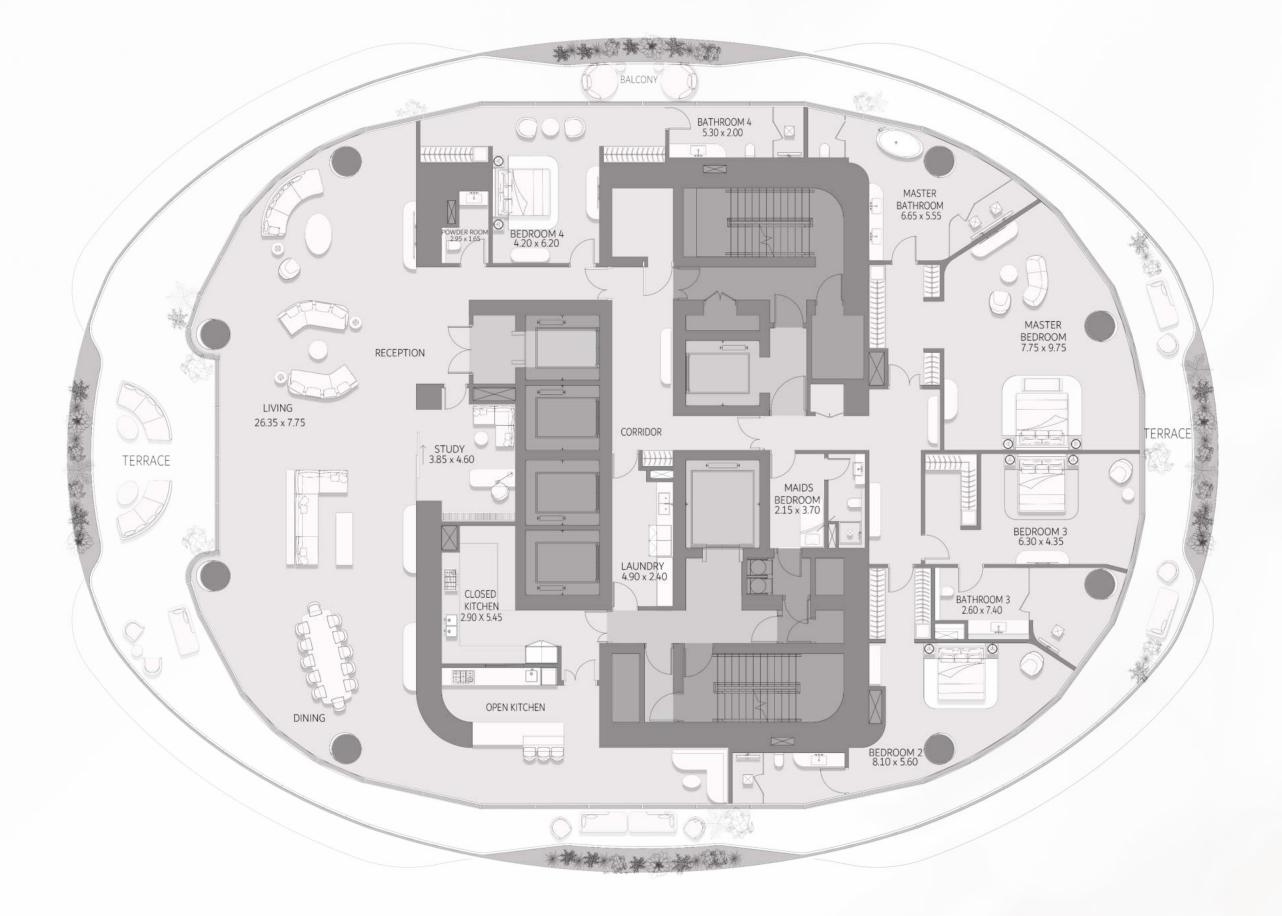
KEYPLAN



TOWER LEVEL 24

NAKHEEL




















UNIT 2501	SQ.M	SQ.FT
INTERNAL AREA	694.43	7,474.78
EXTERNAL AREA	246.22	2,650.29
TOTAL AREA	940.65	10,125.07

GROUND FLOOR, FIRST FLOOR AND THIRD FLOOR

STORAGE ROOM AREA	INCLUDED
LEVEL 2	
DRIVERS QUARTERS	INCLUDED

5 PARKING BAYS

KEYPLAN

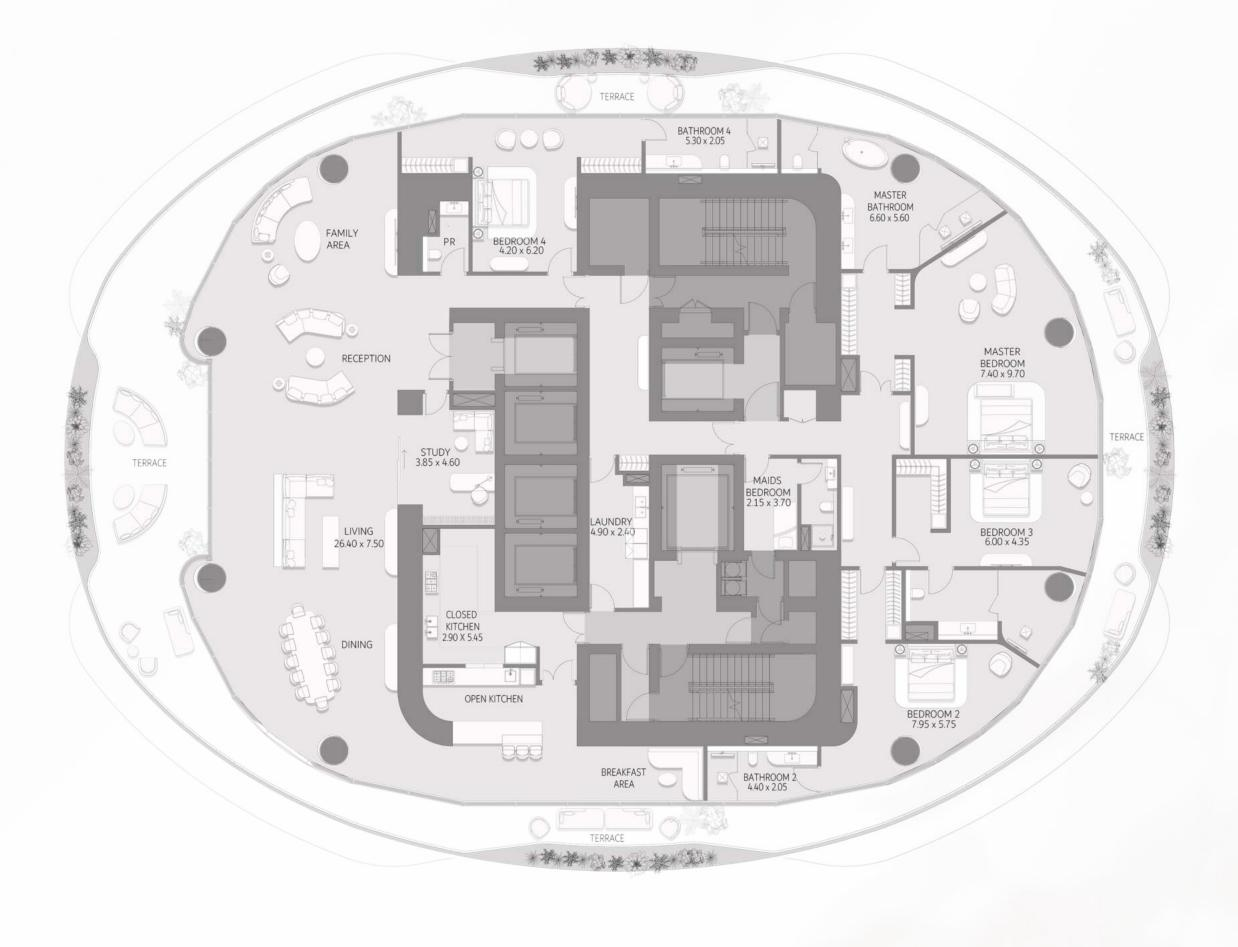


TOWER LEVEL 25

NAKHEEL

All measurements indicated on the floors plans in this document including but not limited to measurements of doors, windows, rooms, and any other area are approximate and subject to variation. The developer or seller shall not be liable for any loss, damage, or expense arising from or in connection with the use of the plans or reliance on the information contained herein or any error, omission, or misstatement. This plan is for conceptual and illustrative purposes only and should not be relied upon.







PALM VIEWS







UNIT 2601	SQ.M	SQ.FT
INTERNAL AREA	668.39	7,194.49
EXTERNAL AREA	263.12	2832.2
TOTAL AREA	931.51	10,026.69

GROUND FLOOR, FIRST FLOOR AND THIRD FLOOR

	11101110-00	
STORAGE ROOM AREA	INCLUDED	
LEVEL 2		
DRIVERS QUARTERS	INCLUDED	

5 PARKING BAYS

KEYPLAN



TOWER LEVEL 26

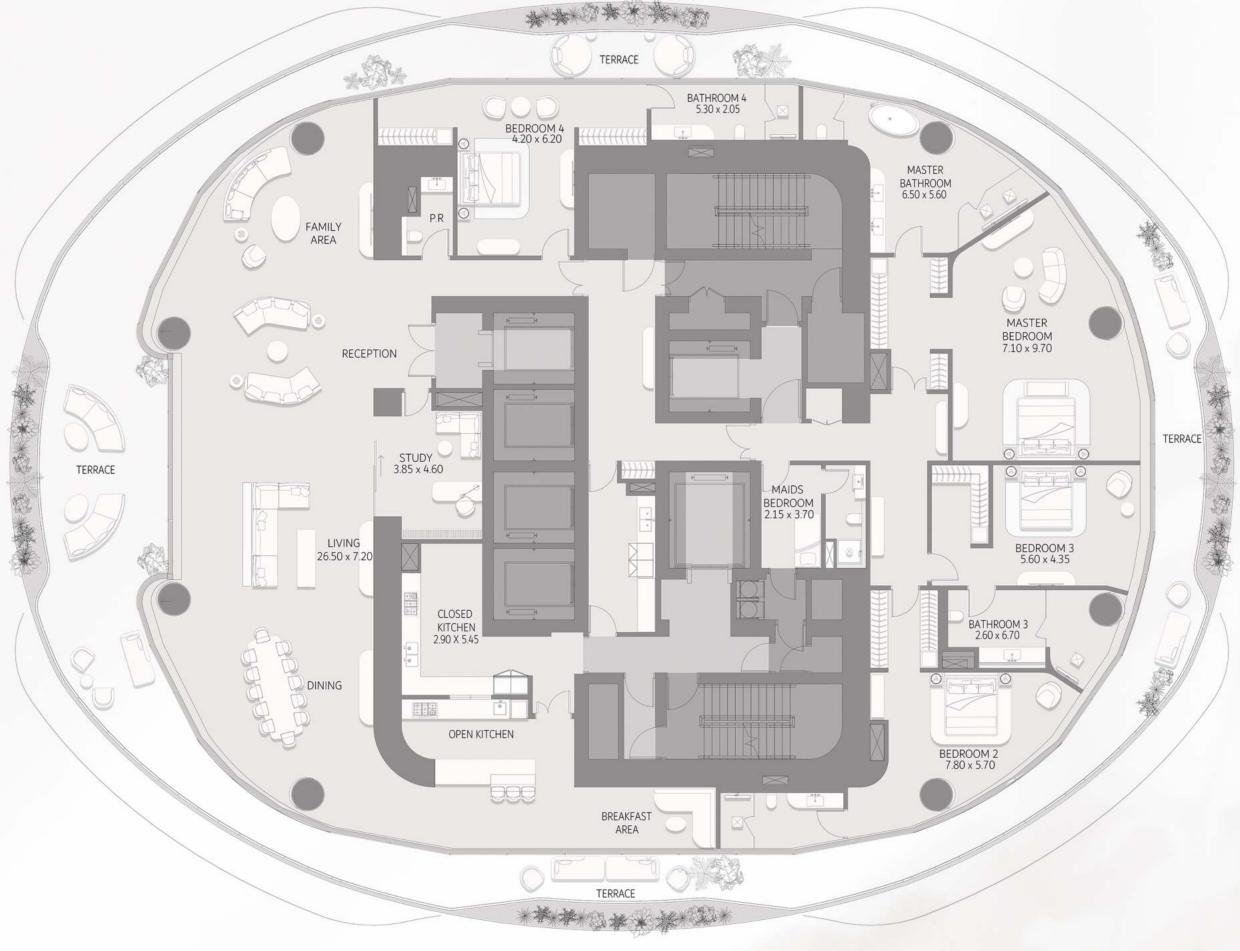
NAKHEEL

























UNIT 2701	SQ.M	SQ.FT
INTERNAL AREA	668.39	7,194.49
EXTERNAL AREA	245.56	2643.19
TOTAL AREA	913.95	9,837.68

GROUND FLOOR, FIRST FLOOR AND THIRD FLOOR

STORAGE ROOM AREA	INCLUDED
LEVEL 2	

INCLUDED DRIVERS QUARTERS

5 PARKING BAYS

KEYPLAN

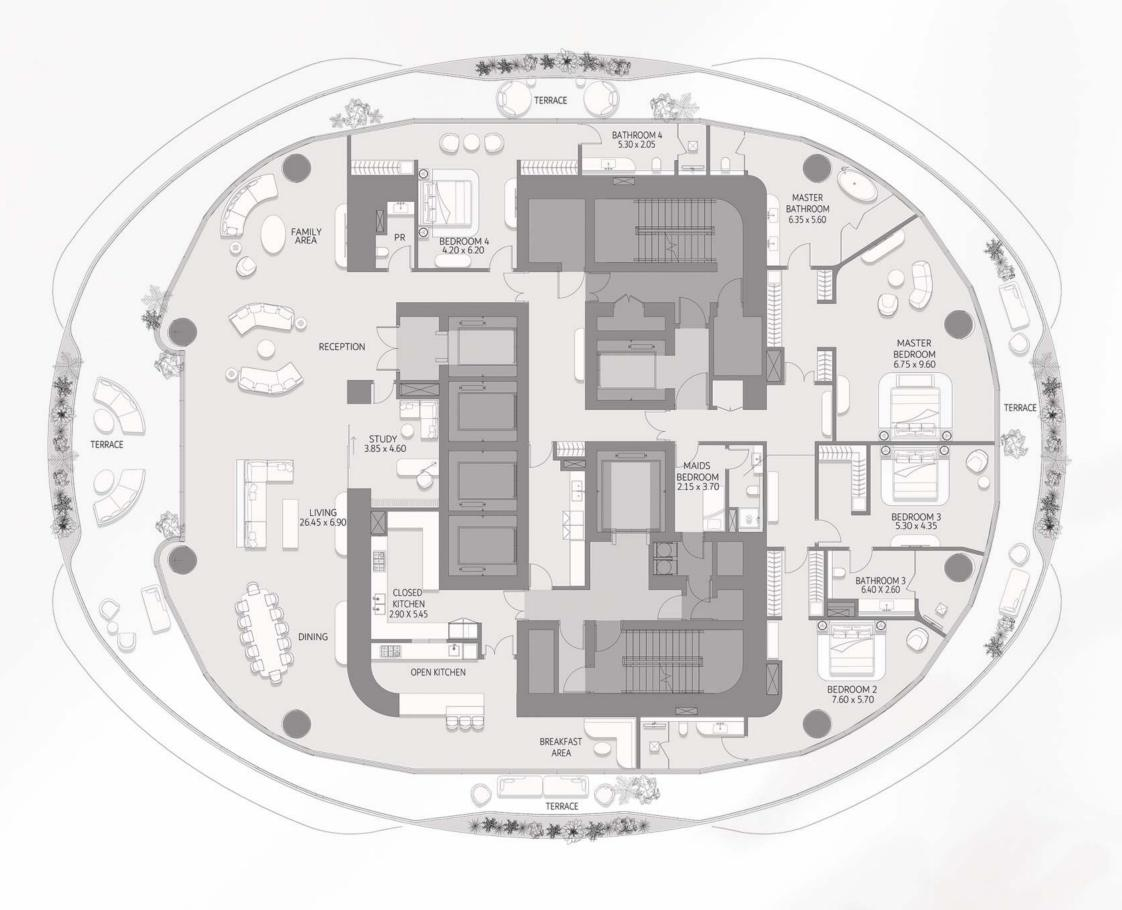


TOWER LEVEL 27

NAKHEEL




















UNIT 2801	SQ.M	SQ.FT
INTERNAL AREA	662.79	7,134.21
EXTERNAL AREA	249.78	2,688.61
TOTAL AREA	912.57	9,822.82

GROUND FLOOR, FIRST FLOOR AND THIRD FLOOR

STORAGE ROOM AREA	INCLUDED
LEVEL 2	
DRIVERS QUARTERS	INCLUDED

5 PARKING BAYS

KEYPLAN

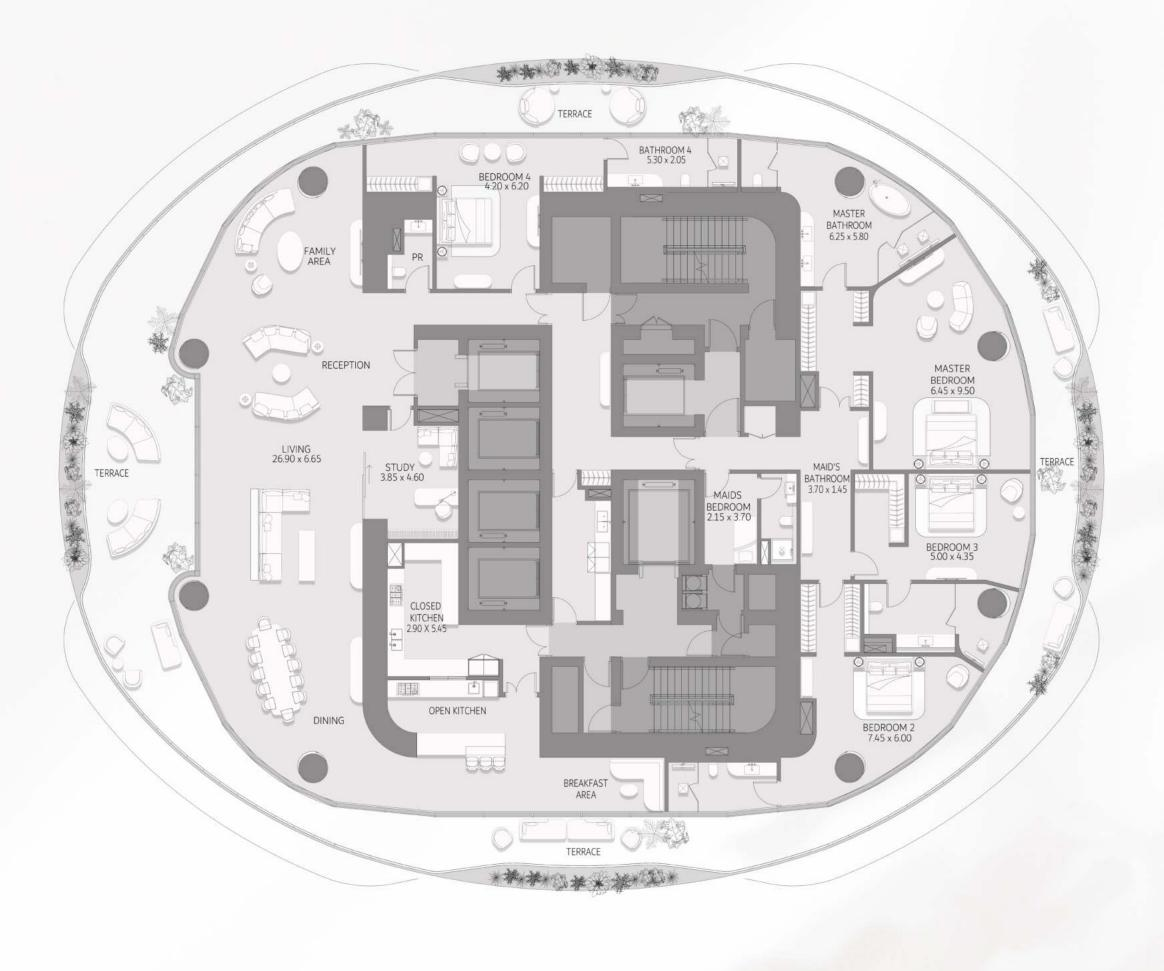


TOWER LEVEL 28

NAKHEEL



















UNIT 2901	SQ.M	SQ.FT
INTERNAL AREA	648.38	6,979.1
EXTERNAL AREA	257.67	2,773.54
TOTAL AREA	906.05	9,752.64


GROUND FLOOR, FIRST FLOOR AND THIRD FLOOR

STORAGE ROOM AREA	INCLUDED		
LEVEL 2			

4 PARKING BAYS

DRIVERS QUARTERS

KEYPLAN



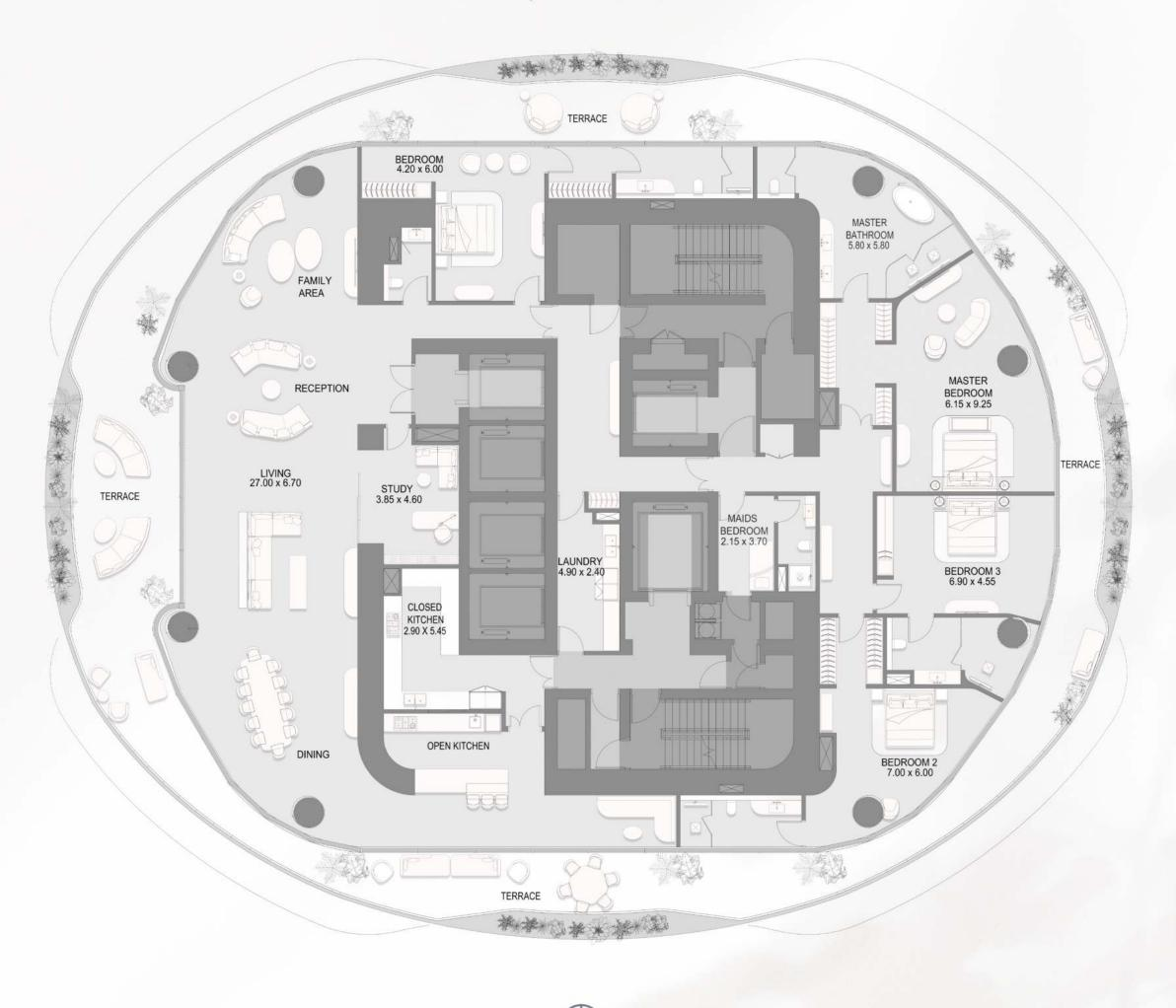
TOWER LEVEL 29

INCLUDED

NAKHEEL



















UNIT 3001	SQ.M	SQ.FT
INTERNAL AREA	637.1	6,857.69
EXTERNAL AREA	262.47	2,825.2
TOTAL AREA	899.57	9,682.89

GROUND FLOOR, FIRST FLOOR AND THIRD FLOOR


STORAGE ROOM AREA INCLUDED

LEVEL 2

DRIVERS QUARTERS INCLUDED

4 PARKING BAYS

KEYPLAN



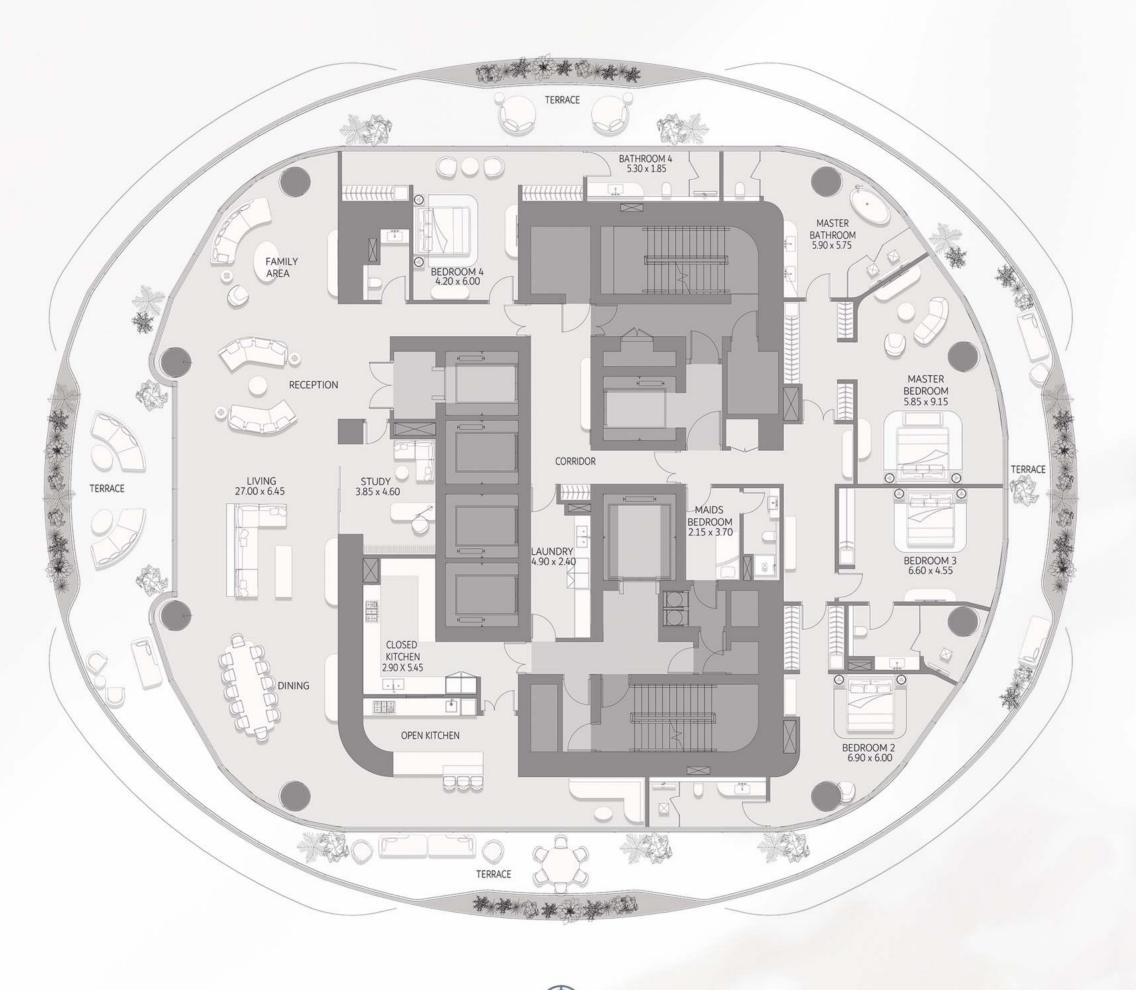
TOWER LEVEL 30

NAKHEEL

All measurements indicated on the floors plans in this document including but not limited to measurements of doors, windows, rooms, and any other area are approximate and subject to variation. The developer or seller shall not be liable for any loss, damage, or expense arising from or in connection with the use of the plans or reliance on the information contained herein or any error, omission, or misstatement. This plan is for conceptual and illustrative purposes only and should not be relied upon.



PALM VIEWS
















UNIT 3101	SQ.M	SQ.FT
INTERNAL AREA	625.69	6,734.87
EXTERNAL AREA	267.62	2,880.64
TOTAL AREA	893.31	9,615.51

GROUND FLOOR, FIRST FLOOR AND THIRD FLOOR

STORAGE ROOM AREA	INCLUDED		
LEVEL 2			
DRIVERS QUARTERS	INCLUDED		

4 PARKING BAYS

KEYPLAN

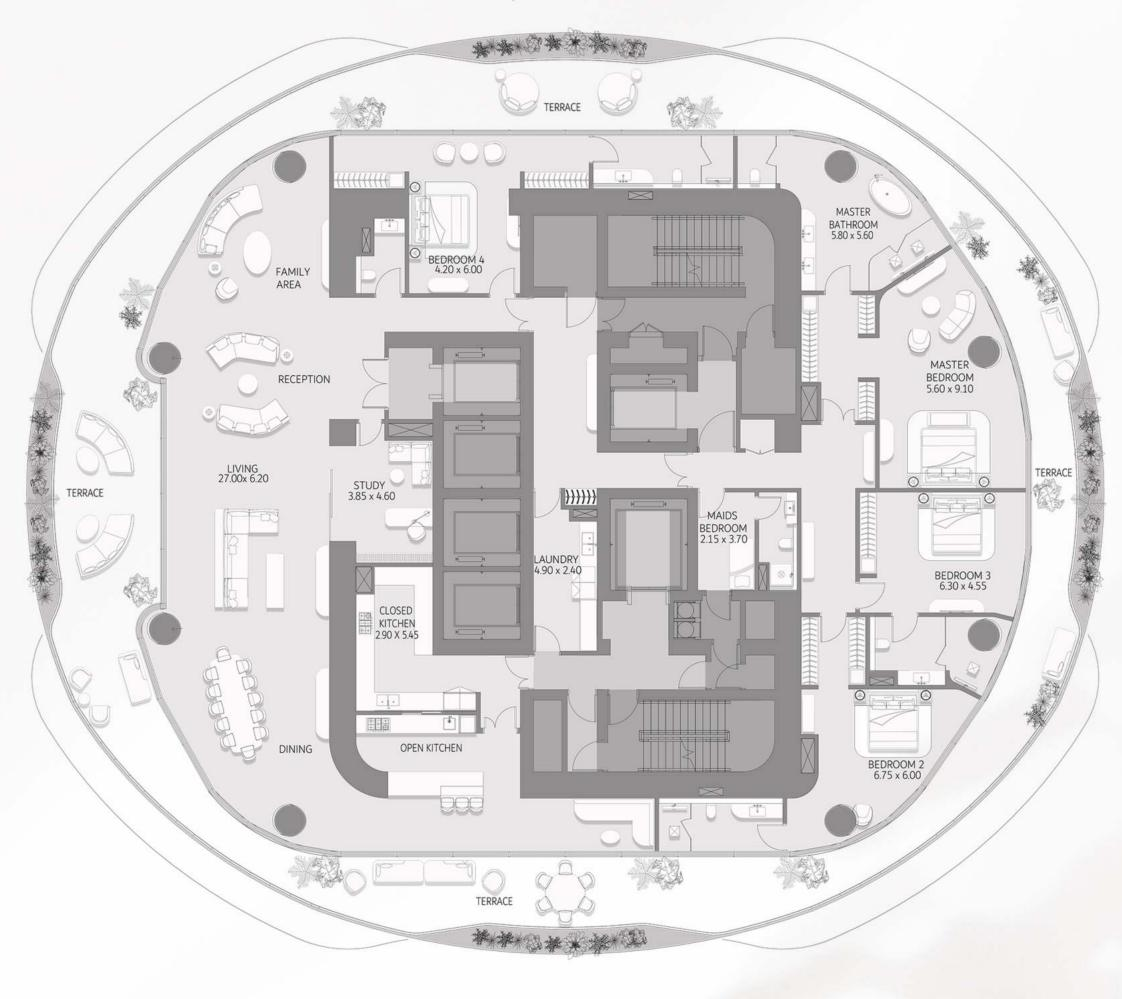


TOWER LEVEL 31

NAKHEEL



















UNIT 3201	SQ.M	SQ.FT
INTERNAL AREA	614.61	6,615.61
EXTERNAL AREA	268.14	2,886.23
TOTAL AREA	882.75	9,501.84

GROUND FLOOR, FIRST FLOOR AND THIRD FLOOR

INCLUDED STORAGE ROOM AREA LEVEL 2

DRIVERS QUARTERS

4 PARKING BAYS





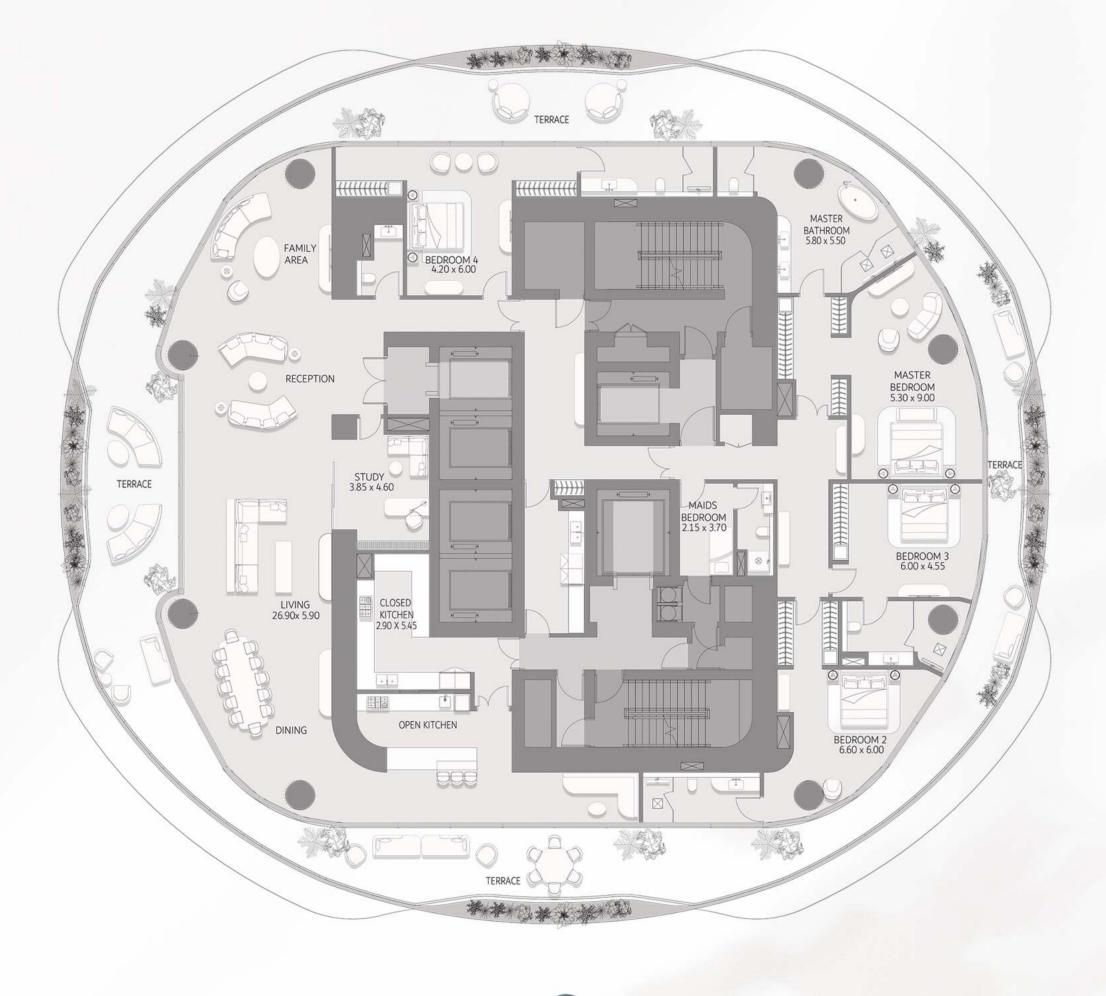
TOWER LEVEL 32

INCLUDED

NAKHEEL





















UNIT 3501	SQ.M	SQ.FT
INTERNAL AREA	600.6	6,464.8
EXTERNAL AREA	281.05	3,025.2
TOTAL AREA	881.65	9,490


GROUND FLOOR, FIRST FLOOR AND THIRD FLOOR

STORAGE ROOM AREA	INCLUDED
-------------------	----------

3 PARKING BAYS



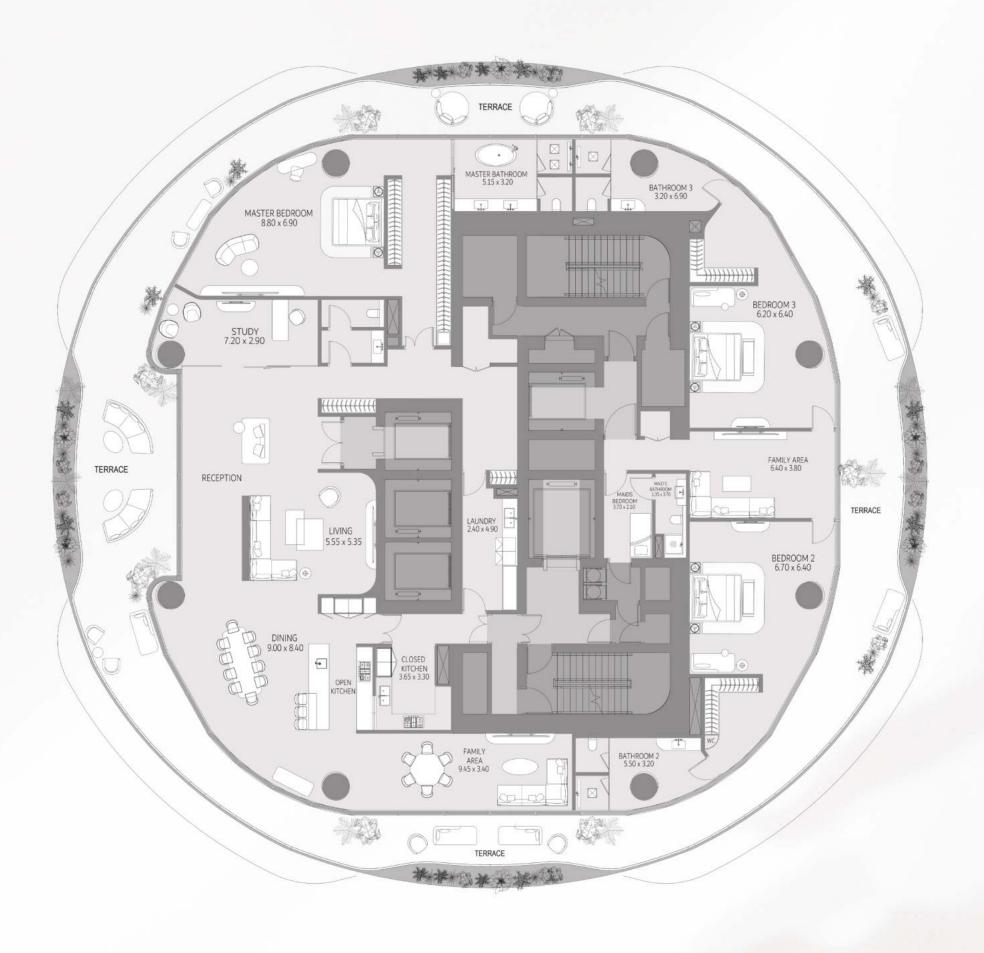
KEYPLAN



TOWER LEVEL 35

NAKHEEL

















UNIT 3601	SQ.M	SQ.FT
INTERNAL AREA	597.67	6,433.27
EXTERNAL AREA	280.09	3,014.86
TOTAL AREA	877.76	9,448.13


GROUND FLOOR, FIRST FLOOR AND THIRD FLOOR

STORAGE ROOM AREA	INCLUDED

3 PARKING BAYS



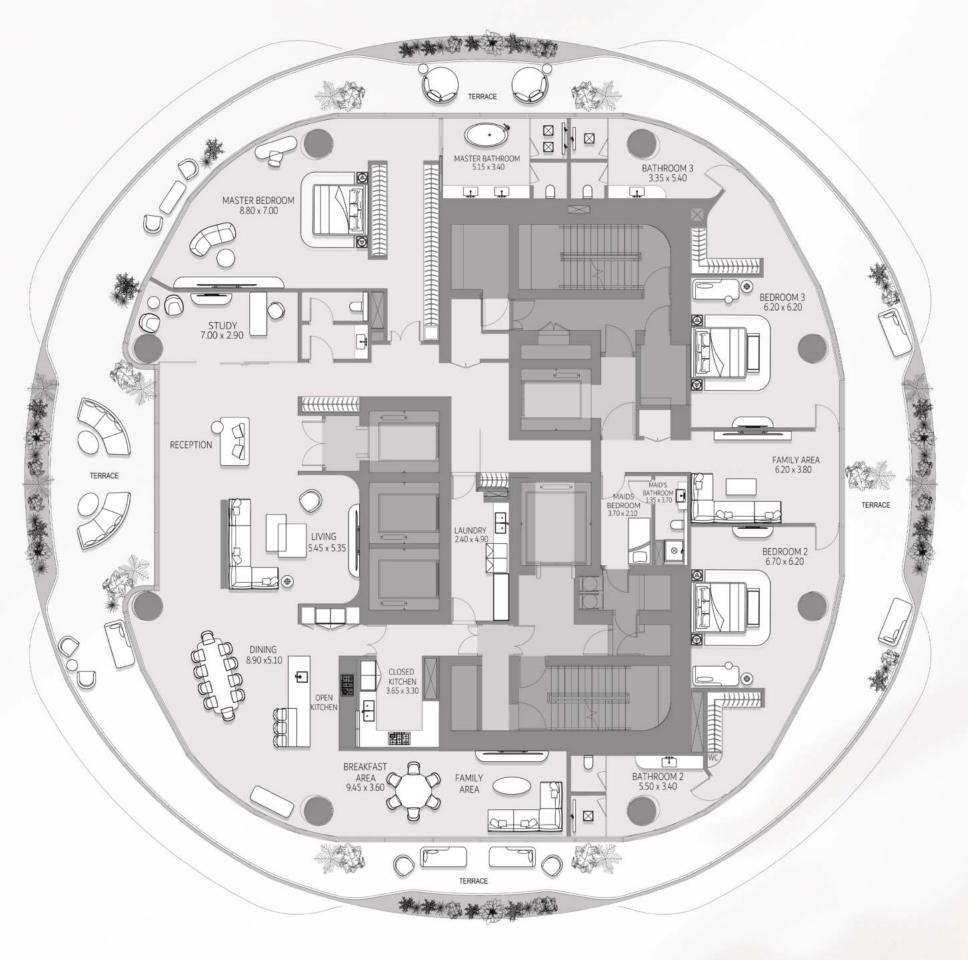
KEYPLAN



TOWER LEVEL 36

NAKHEEL



















UNIT 3701	SQ.M	SQ.FT
INTERNAL AREA	595.11	6,405.71
EXTERNAL AREA	278.79	3,000.87
TOTAL AREA	873.9	9,406.58


GROUND FLOOR, FIRST FLOOR AND THIRD FLOOR

STORAGE ROOM AREA	INCLUDED
-------------------	----------

3 PARKING BAYS



KEYPLAN

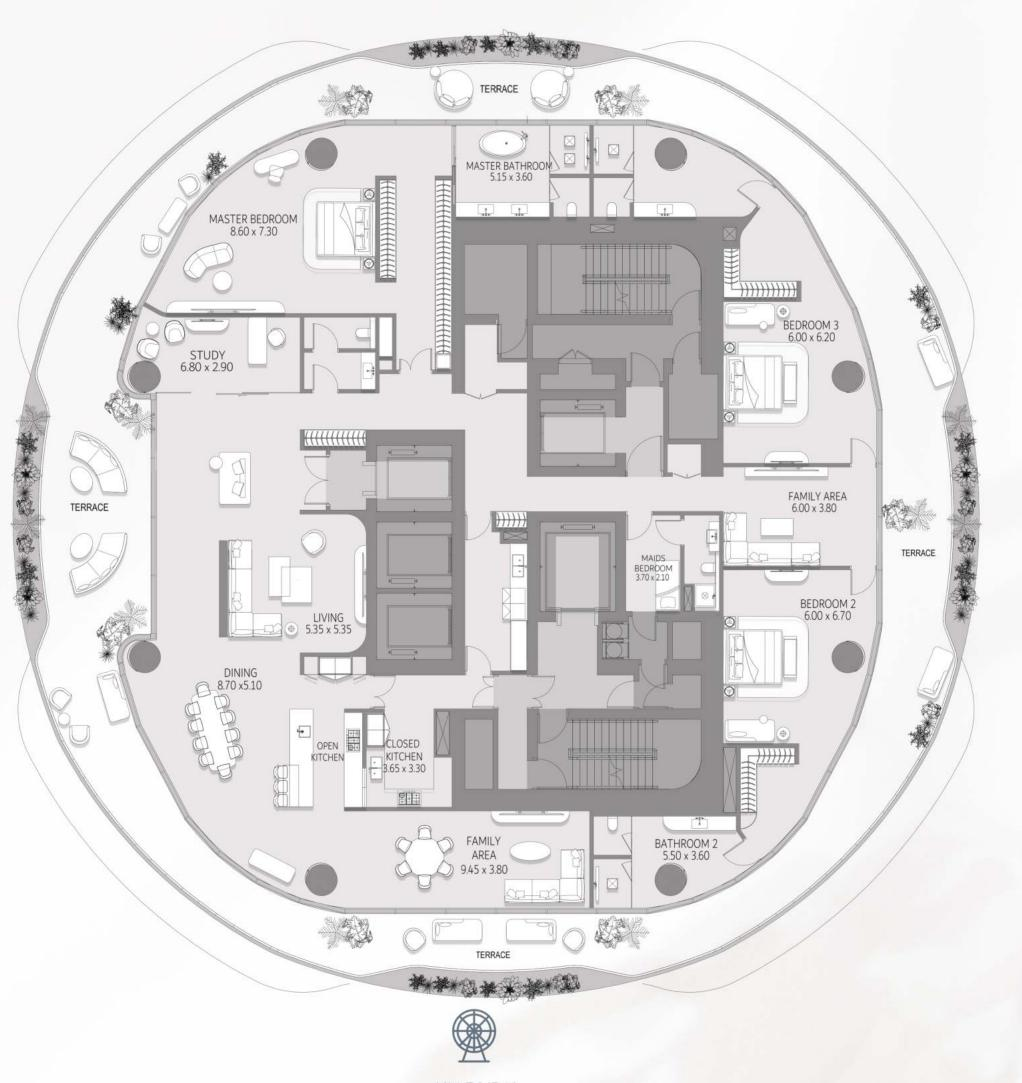


TOWER LEVEL 37

NAKHEEL

All measurements indicated on the floors plans in this document including but not limited to measurements of doors, windows, rooms, and any other area are approximate and subject to variation. The developer or seller shall not be liable for any loss, damage, or expense arising from or in connection with the use of the plans or reliance on the information contained herein or any error, omission, or misstatement. This plan is for conceptual and illustrative purposes only and should not be relied upon.





AIN DUBAI VIEWS











UNIT 3801	SQ.M	SQ.FT
INTERNAL AREA	592.9	6,381.92
EXTERNAL AREA	278.43	2,997
TOTAL AREA	871.33	9,378.92

GROUND FLOOR, FIRST FLOOR AND THIRD FLOOR

STORAGE ROOM AREA	INCLUDED
-------------------	----------

KEYPLAN

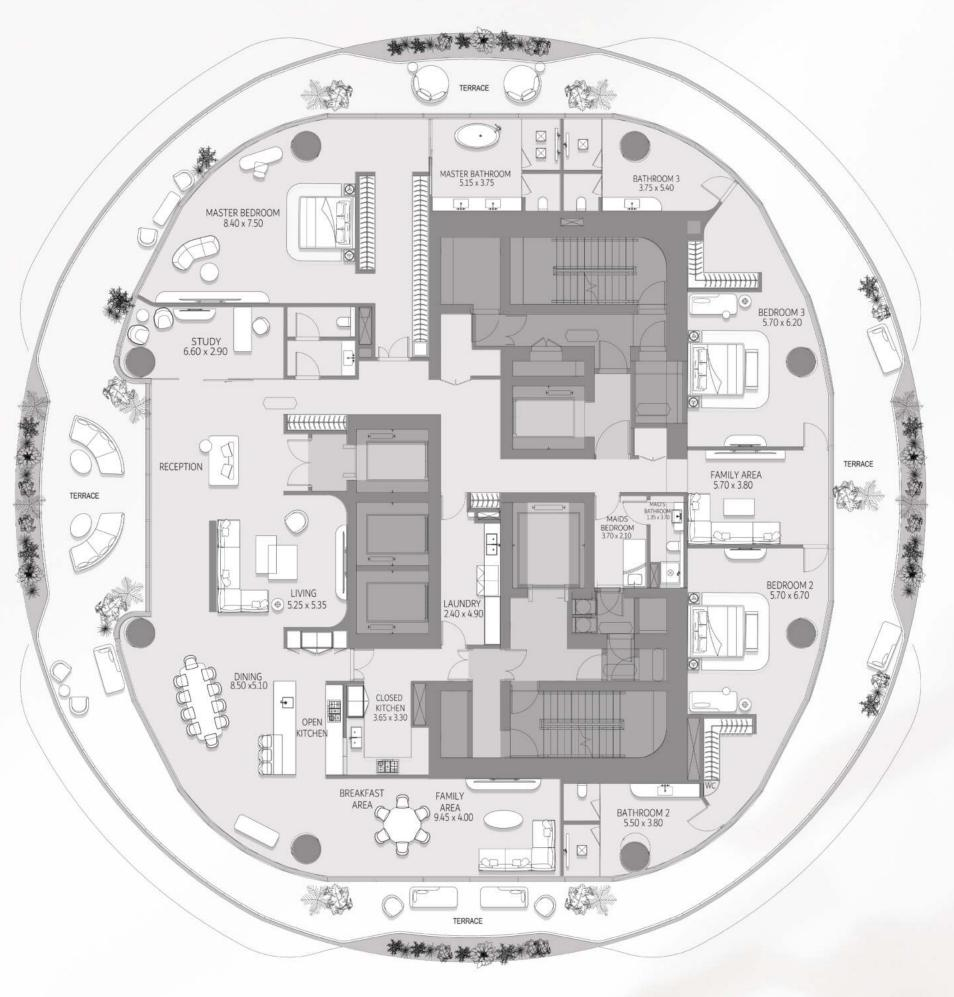
3 PARKING BAYS



TOWER LEVEL 38

NAKHEEL



















UNIT 3901	SQ.M	SQ.FT
INTERNAL AREA	591.06	6,362.12
EXTERNAL AREA	277.76	2,989.78
TOTAL AREA	868.82	9,351.9

GROUND FLOOR, FIRST FLOOR AND THIRD FLOOR

STORAGE ROOM AREA	INCLUDED
-------------------	----------

3 PARKING BAYS



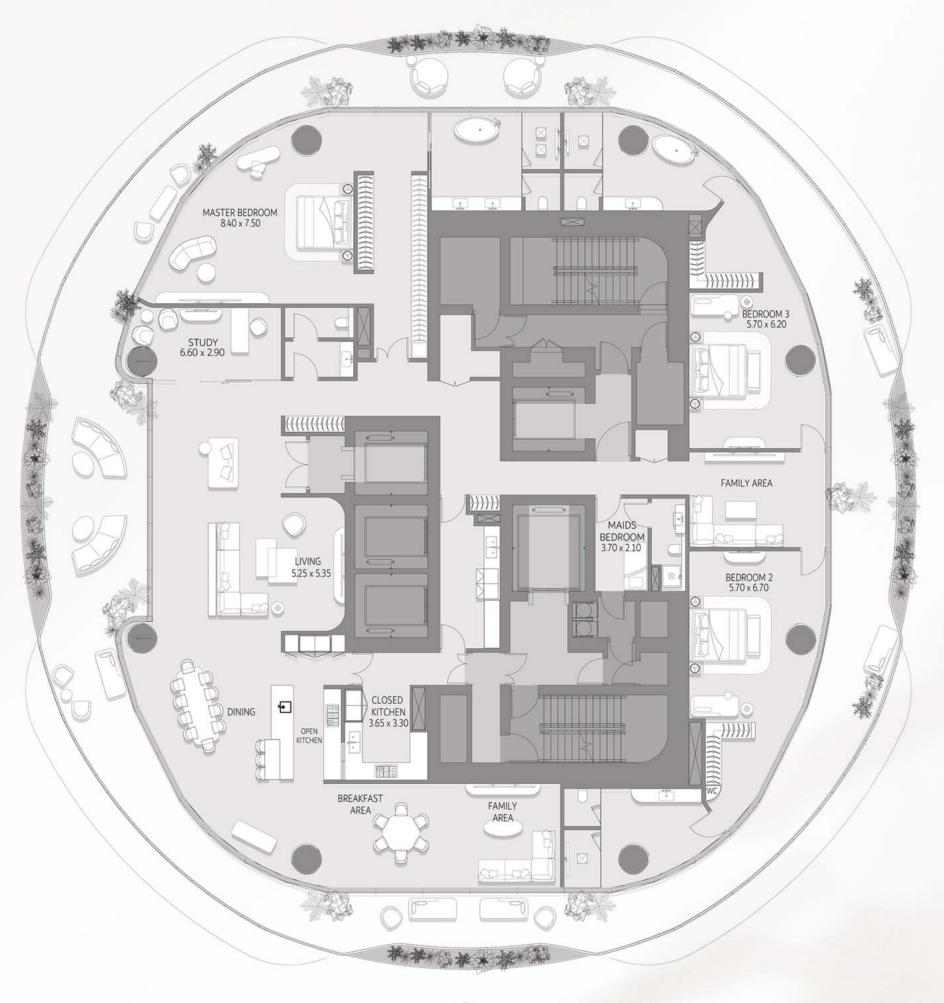
KEYPLAN



TOWER LEVEL 39

NAKHEEL



















UNIT 4001	SQ.M	SQ.FT
INTERNAL AREA	589.57	6,346.08
EXTERNAL AREA	276.95	2,981.06
TOTAL AREA	866.52	9,327.14


GROUND FLOOR, FIRST FLOOR AND THIRD FLOOR

STORAGE ROOM AREA	INCLUDED

3 PARKING BAYS



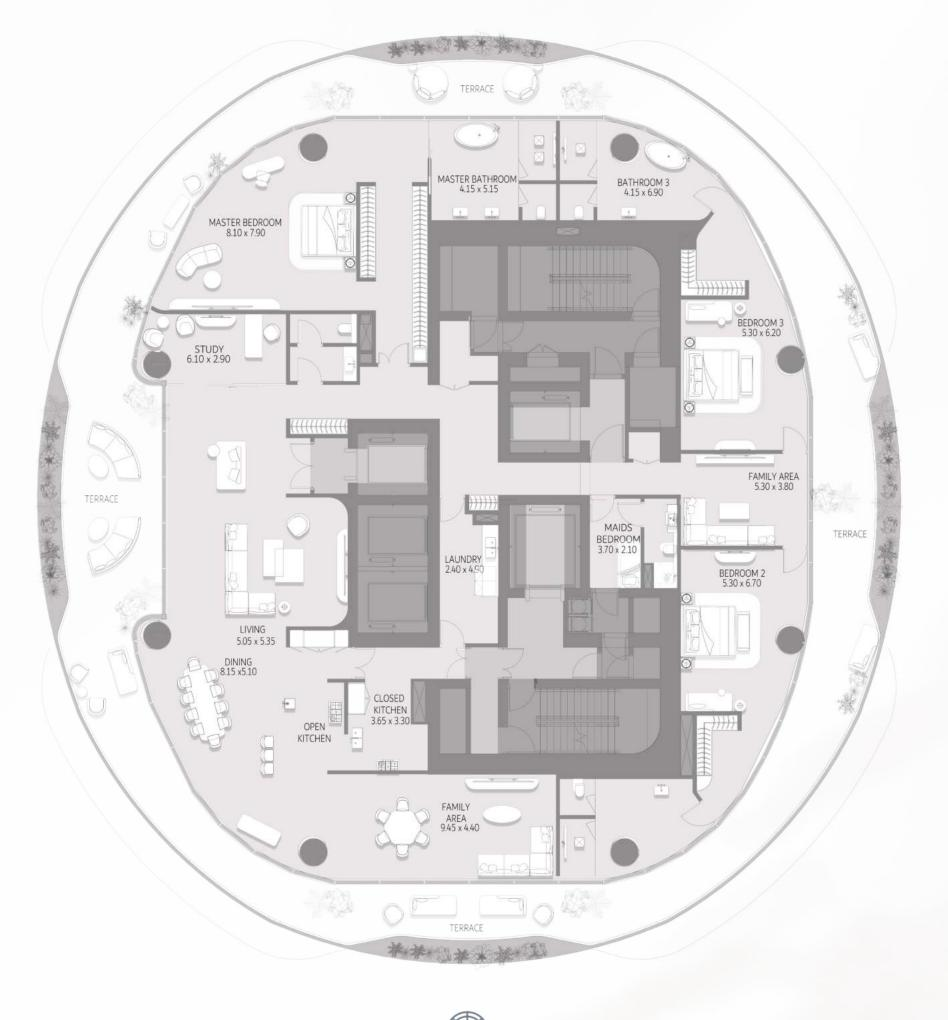
KEYPLAN



TOWER LEVEL 40

NAKHEEL



















UNIT 4101	SQ.M	SQ.FT
INTERNAL AREA	617.87	6,650.7
EXTERNAL AREA	250.38	2,695.07
TOTAL AREA	868.25	9,345.77


GROUND FLOOR, FIRST FLOOR AND THIRD FLOOR

STORAGE ROOM AREA	INCLUDED
-------------------	----------

5 PARKING BAYS



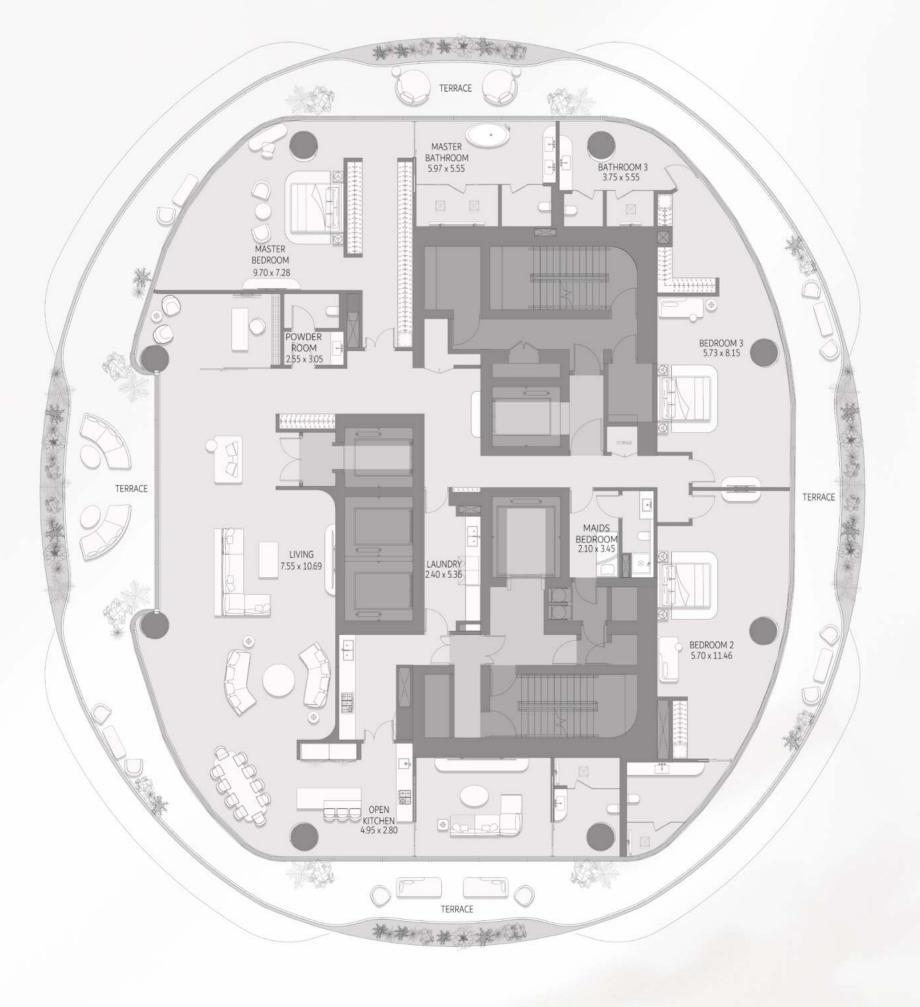
KEYPLAN



TOWER LEVEL 41

NAKHEEL

















UNIT 4201	SQ.M	SQ.FT
INTERNAL AREA	617.09	6,642.3
EXTERNAL AREA	249.98	2,690.76
TOTAL AREA	867.07	9,333.06


GROUND FLOOR, FIRST FLOOR AND THIRD FLOOR

STORAGE ROOM AREA	INCLUDED
-------------------	----------

5 PARKING BAYS



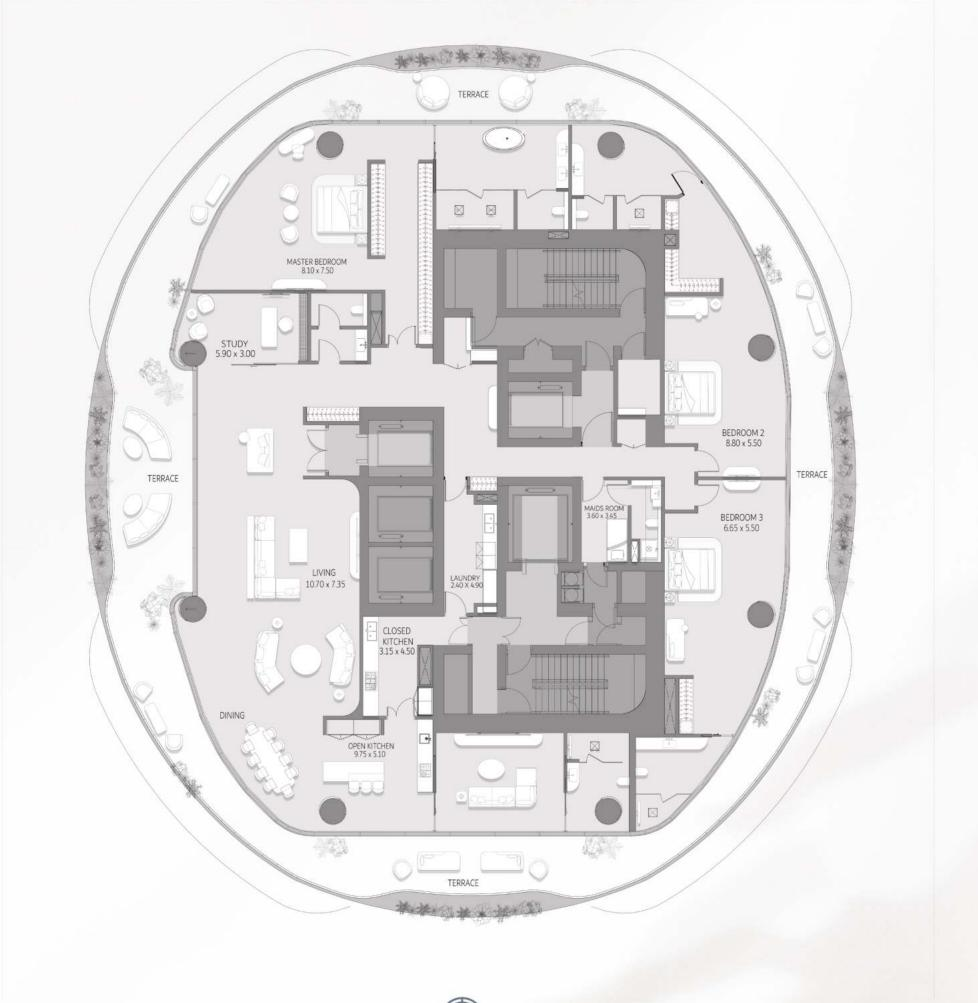
KEYPLAN



TOWER LEVEL 42

NAKHEEL





















UNIT 4301	SQ.M	SQ.FT
INTERNAL AREA	616.64	6,637.46
EXTERNAL AREA	250.41	2,695.39
TOTAL AREA	867.05	9,332.85

STORAGE ROOM AREA	INCLUDED
-------------------	----------

5 PARKING BAYS



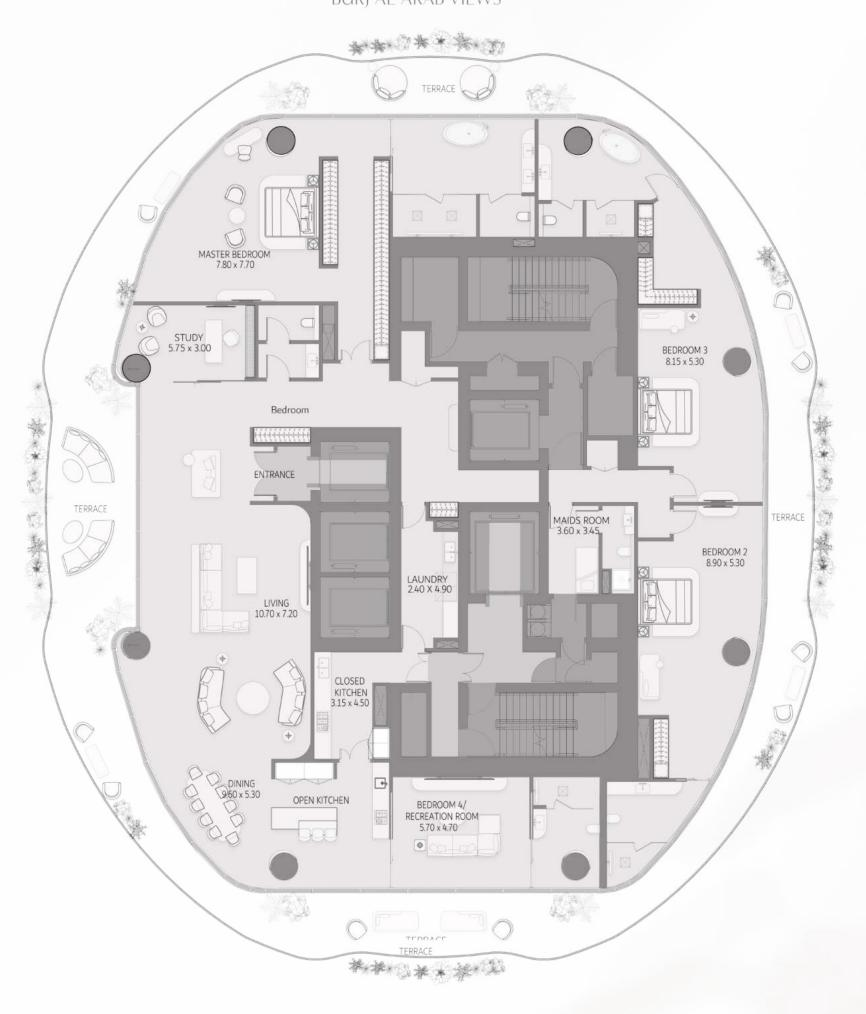
KEYPLAN



TOWER LEVEL 43

NAKHEEL




















UNIT 4401	SQ.M	SQ.FT
INTERNAL AREA	616.59	6,636.92
EXTERNAL AREA	247.11	2,659.87
TOTAL AREA	863.7	9,296.79

GROUND FLOOR, FIRST FLOOR AND THIRD FLOOR

STORAGE ROOM AREA	INCLUDED
-------------------	----------

5 PARKING BAYS



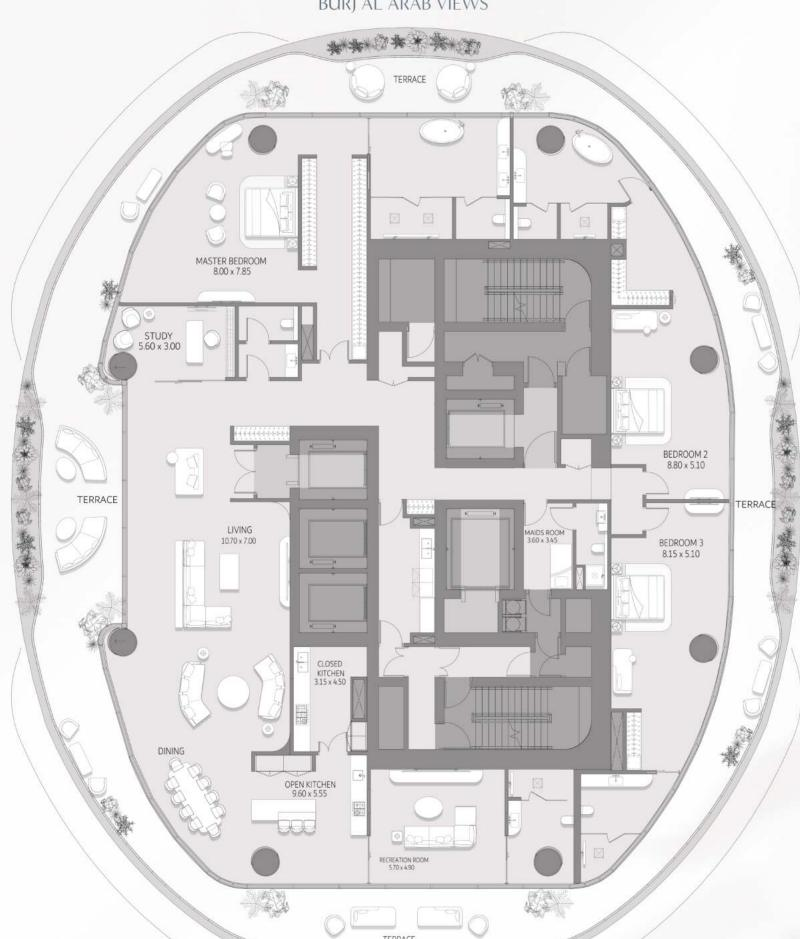
TOWER LEVEL 44

NAKHEEL

























UNIT 4501	SQ.M	SQ.FT
INTERNAL AREA	616.8	6,639.18
EXTERNAL AREA	249.75	2,688.29
TOTAL AREA	866.55	9,327.47

GROUND FLOOR, FIRST FLOOR AND THIRD FLOOR

STORAGE ROOM AREA	INCLUDED
-------------------	----------

5 PARKING BAYS



KEYPLAN

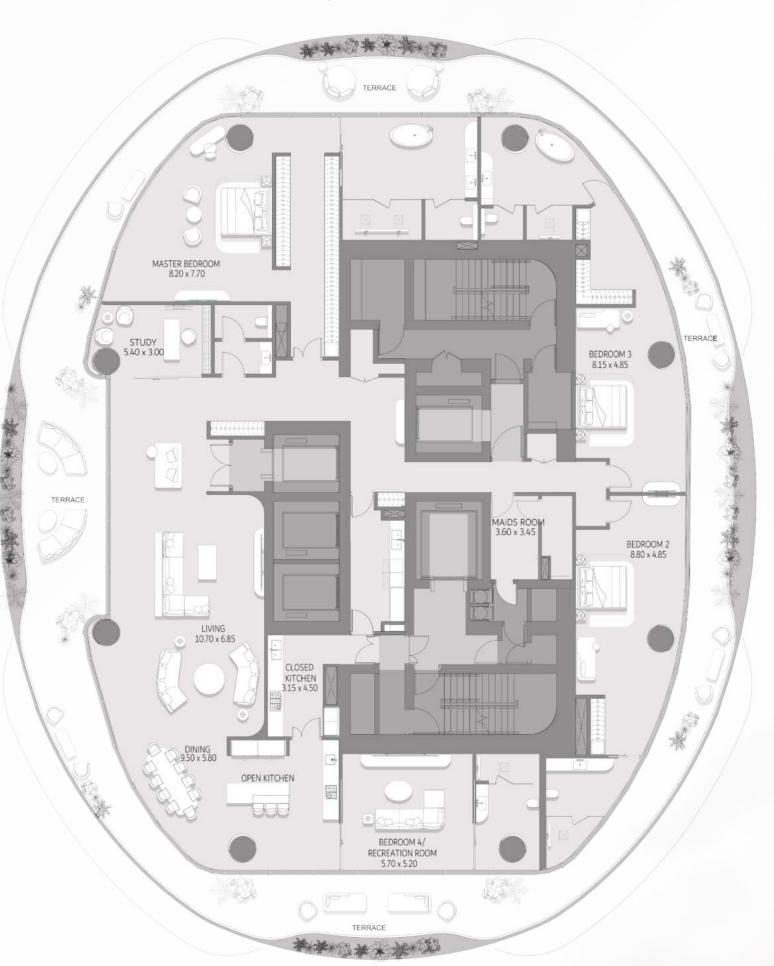


TOWER LEVEL 45

NAKHEEL

All measurements indicated on the floors plans in this document including but not limited to measurements of doors, windows, rooms, and any other area are approximate and subject to variation. The developer or seller shall not be liable for any loss, damage, or expense arising from or in connection with the use of the plans or reliance on the information contained herein or any error, omission, or misstatement. This plan is for conceptual and illustrative purposes only and should not be relied upon.







VIEWS











UNIT 4601	SQ.M	SQ.FT
INTERNAL AREA	617.44	6,646.07
EXTERNAL AREA	250.61	2,697.54
TOTAL AREA	868.05	9,343.61

GROUND FLOOR, FIRST FLOOR AND THIRD FLOOR

STORAGE ROOM AREA	INCLUDED
-------------------	----------

5 PARKING BAYS



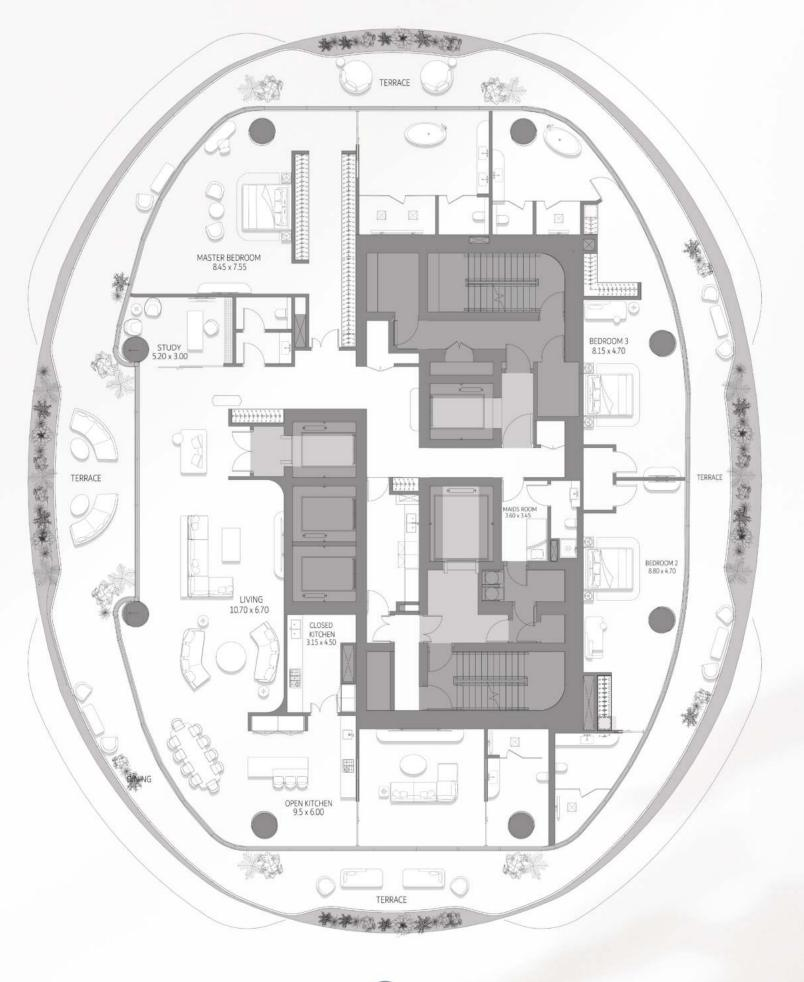
KEYPLAN



TOWER LEVEL 46

NAKHEEL

















UNIT 4701	SQ.M	SQ.FT
INTERNAL AREA	618.47	6,657.16
EXTERNAL AREA	251.09	2,702.71
TOTAL AREA	869.56	9,359.87

GROUND FLOOR, FIRST FLOOR AND THIRD FLOOR

STORAGE ROOM AREA	INCLUDED	
DRIVERS QUARTERS	INCLUDED	

5 PARKING BAYS

KEYPLAN



TOWER LEVEL 47

NAKHEEL

All measurements indicated on the floors plans in this document including but not limited to measurements of doors, windows, rooms, and any other area are approximate and subject to variation. The developer or seller shall not be liable for any loss, damage, or expense arising from or in connection with the use of the plans or reliance on the information contained herein or any error, omission, or misstatement. This plan is for conceptual and illustrative purposes only and should not be relied upon.

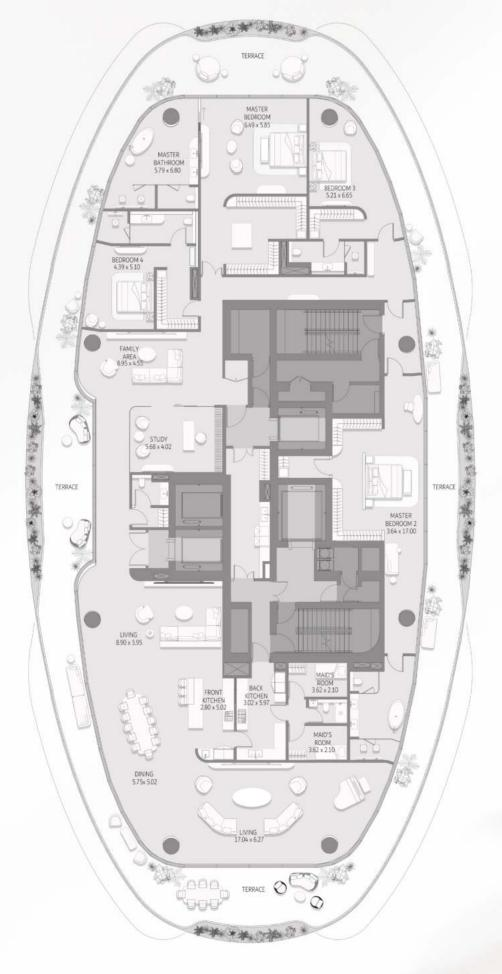


PALM VIEWS

























UNIT 4801	SQ.M	SQ.FT
INTERNAL AREA	619.85	6,672.01
EXTERNAL AREA	251.55	2,707.66
TOTAL AREA	871.4	9,379.67

STORAGE ROOM AREA INCLUDED LEVEL 2

INCLUDED DRIVERS QUARTERS

5 PARKING BAYS



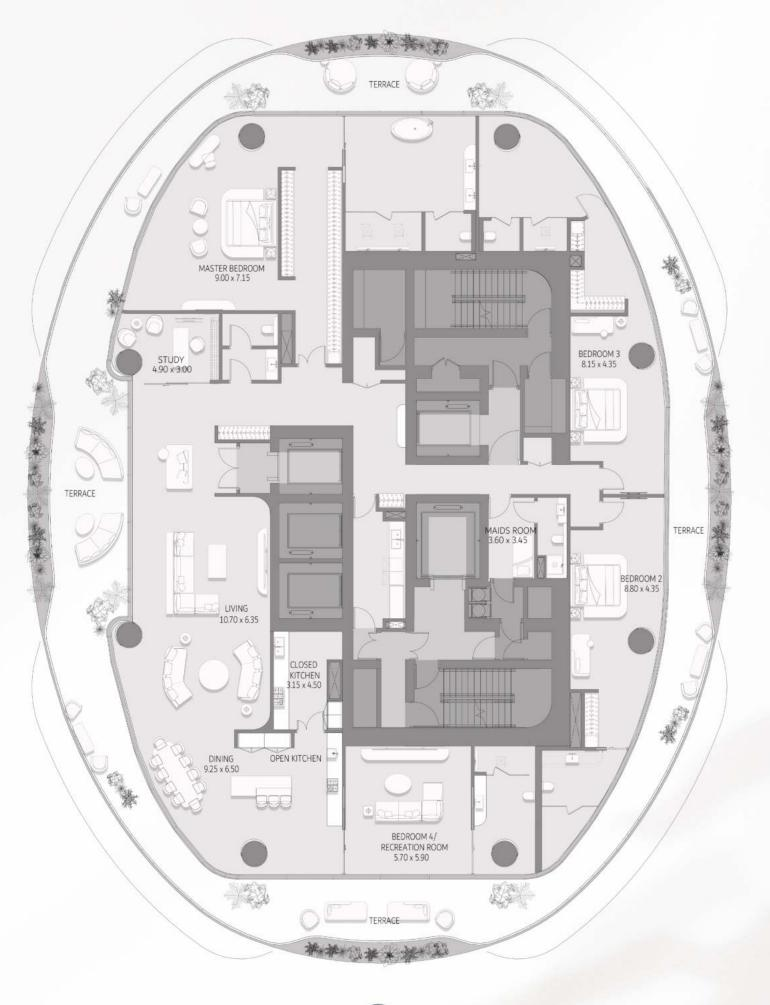
KEYPLAN



TOWER LEVEL 48

NAKHEEL





















UNIT 4901	SQ.M	SQ.FT
INTERNAL AREA	621.81	6,693.11
EXTERNAL AREA	252.28	2,715.52
TOTAL AREA	874.09	9,408.63

INCLUDED STORAGE ROOM AREA LEVEL 2

DRIVERS QUARTERS INCLUDED

5 PARKING BAYS





TOWER LEVEL 49

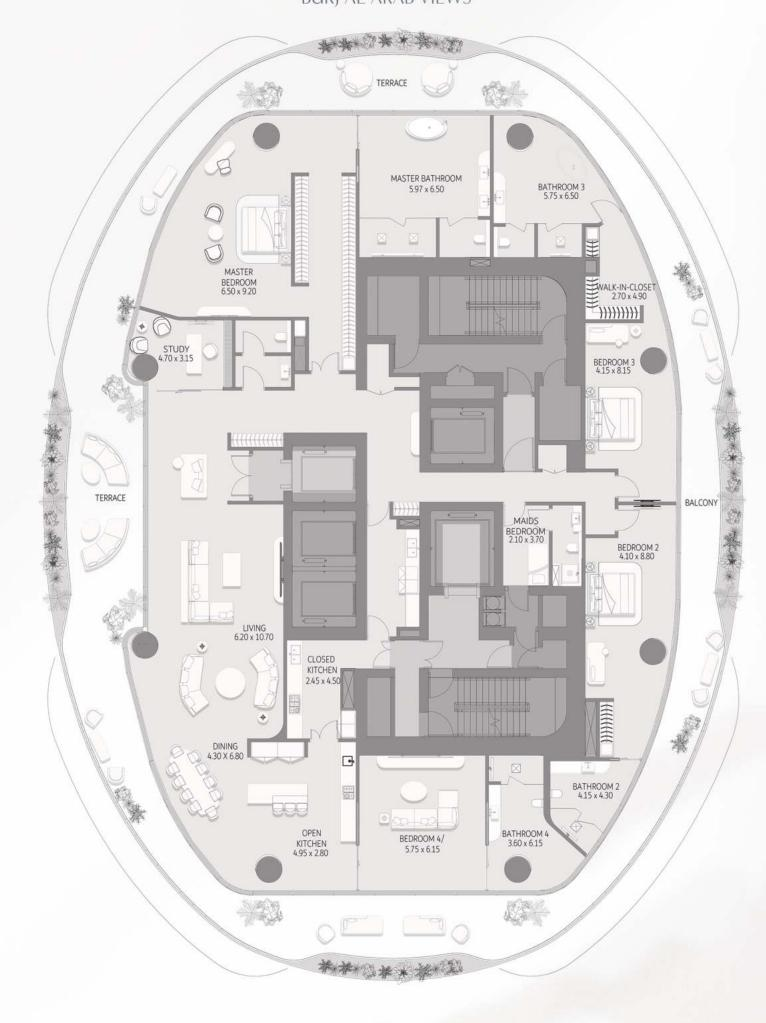
NAKHEEL



























UNIT 5001	SQ.M	SQ.FT
INTERNAL AREA	614.38	6,613.13
EXTERNAL AREA	256.03	2,755.88
TOTAL AREA	870.41	9,369.02

STORAGE ROOM AREA INCLUDED

LEVEL 2

DRIVERS QUARTERS INCLUDED

5 PARKING BAYS





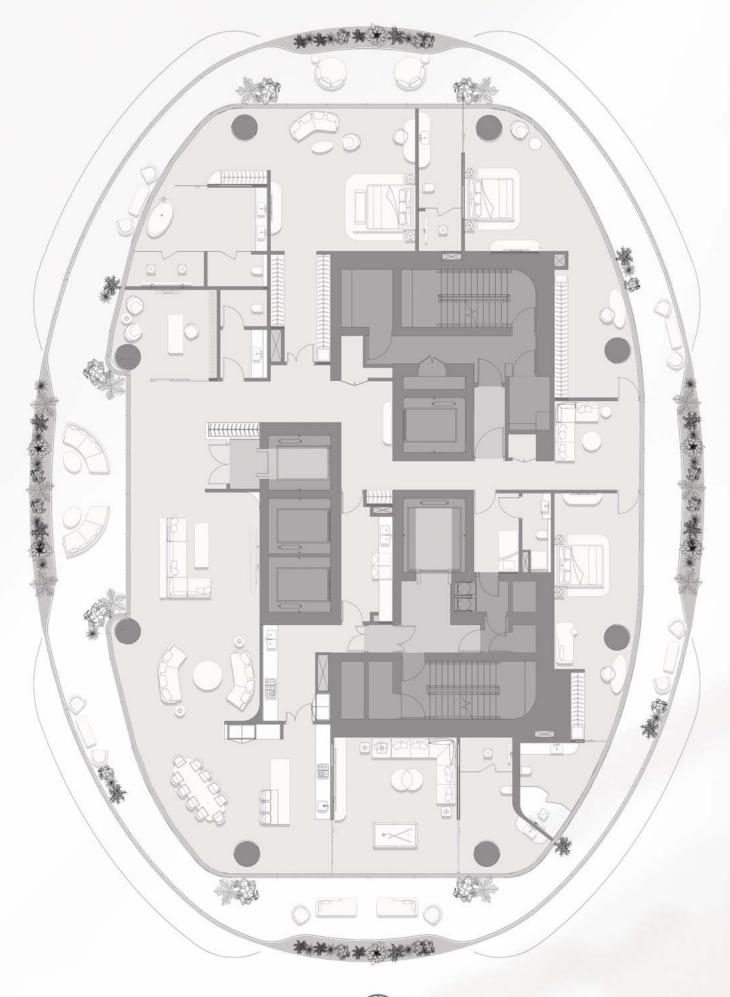
TOWER LEVEL 50

NAKHEEL

All measurements indicated on the floors plans in this document including but not limited to measurements of doors, windows, rooms, and any other area are approximate and subject to variation. The developer or seller shall not be liable for any loss, damage, or expense arising from or in connection with the use of the plans or reliance on the information contained herein or any error, omission, or misstatement. This plan is for conceptual and illustrative purposes only and should not be relied upon.









AIN DUBAI VIEWS











UNIT 5101	SQ.M	SQ.FT
INTERNAL AREA	616.42	6,635.09
EXTERNAL AREA	256.68	2762.88
TOTAL AREA	873.1	9,397.97

GROUND FLOOR, FIRST FLOOR AND THIRD FLOOR

INCLUDED STORAGE ROOM AREA LEVEL 2

DRIVERS QUARTERS INCLUDED

5 PARKING BAYS



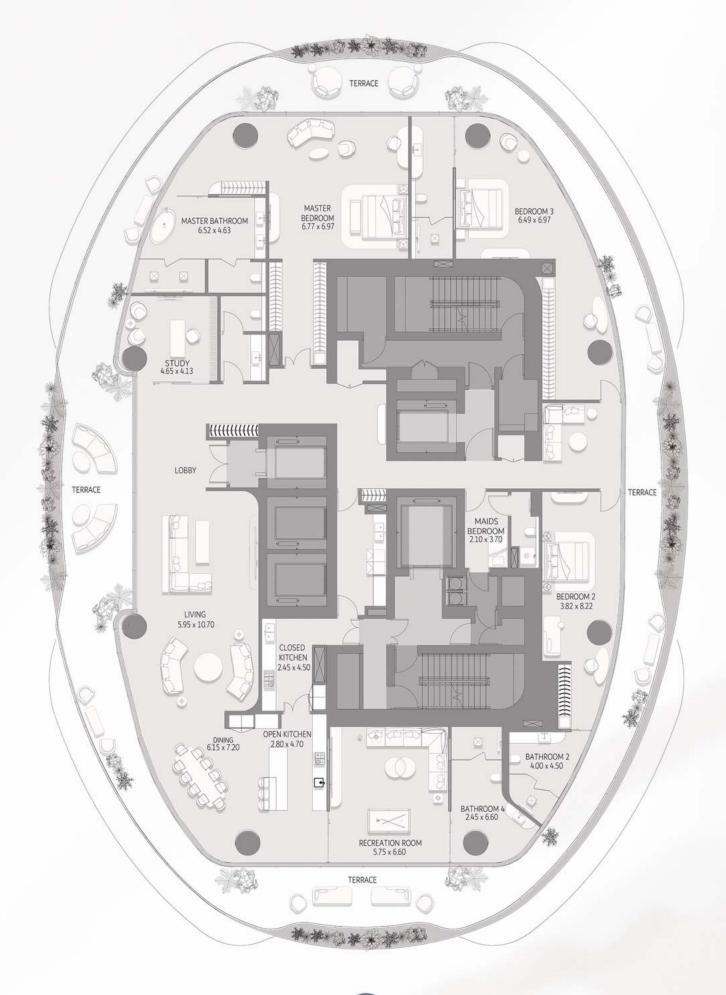
KEYPLAN



TOWER LEVEL 51

NAKHEEL





















UNIT 5201	SQ.M	SQ.FT
INTERNAL AREA	621.04	6.684.82
EXTERNAL AREA	260.1	2799.69
TOTAL AREA	881.14	9,484.51


GROUND FLOOR, FIRST FLOOR AND THIRD FLOOR

STORAGE ROOM AREA	INCLUDED
LEVEL 2	

5 PARKING BAYS

DRIVERS QUARTERS

KEYPLAN



TOWER LEVEL 52

INCLUDED

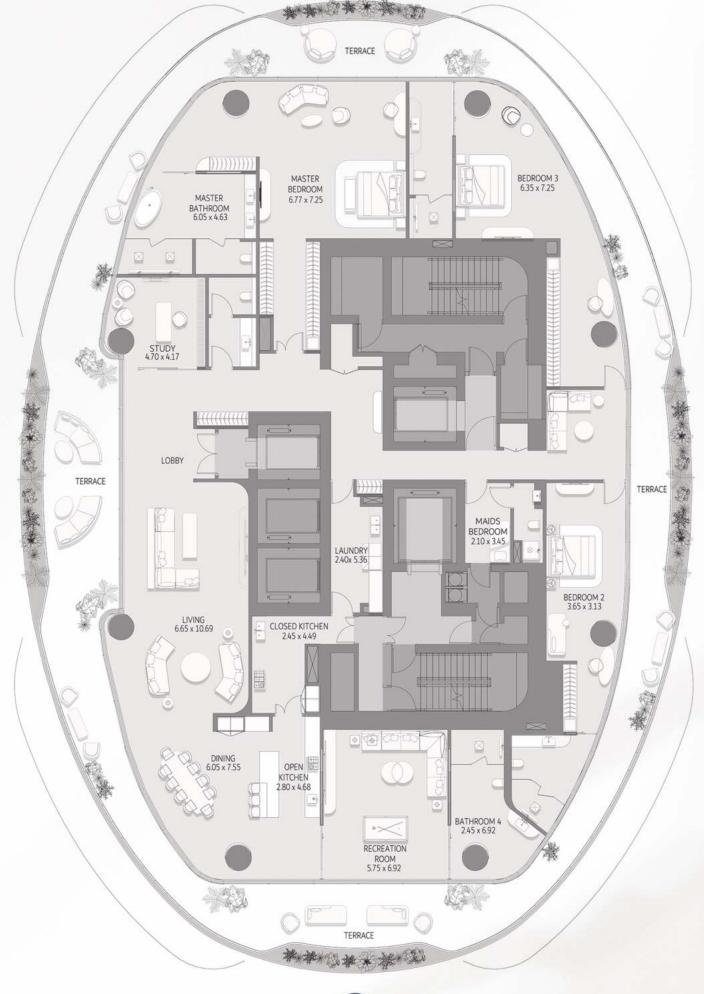
NAKHEEL





















BURJ KHALIFA & BURJ AL ARAB VIEWS



4 BEDROOM APARTMENT

UNIT 5301	SQ.M	SQ.FT
INTERNAL AREA	626.02	6,738.42
EXTERNAL AREA	260.8	2,807.23
TOTAL AREA	886.82	9,545.65

GROUND FLOOR, FIRST FLOOR AN	D THIRD FLOOR
STORAGE ROOM AREA	INCLUDED
LEVEL 2	
DRIVERS QUARTERS	INCLUDED

KEYPLAN

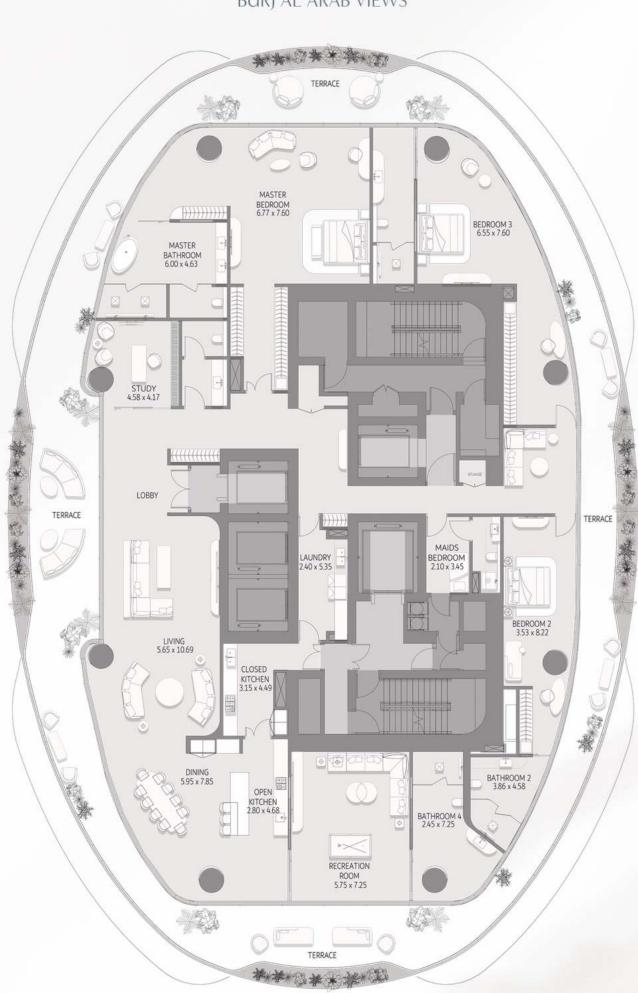
5 PARKING BAYS

TOWER LEVEL 53

NAKHEEL

All measurements indicated on the floors plans in this document including but not limited to measurements of doors, windows, rooms, and any other area are approximate and subject to variation. The developer or seller shall not be liable for any loss, damage, or expense arising from or in connection with the use of the plans or reliance on the information contained herein or any error, omission, or misstatement. This plan is for conceptual and illustrative purposes only and should not be relied upon.







VIEWS







BURJ KH






UNIT 5601	SQ.M	SQ.FT
INTERNAL AREA	634.86	6,833.58
EXTERNAL AREA	277.05	2,982.14
TOTAL AREA	911.91	9,815.72

GROUND FLOOR, FIRST FLOOR AND THIRD FLOOR

STORAGE ROOM AREA	INCLUDED
LEVEL 2	
DRIVERS QUARTERS	INCLUDED

5 PARKING BAYS

KEYPLAN

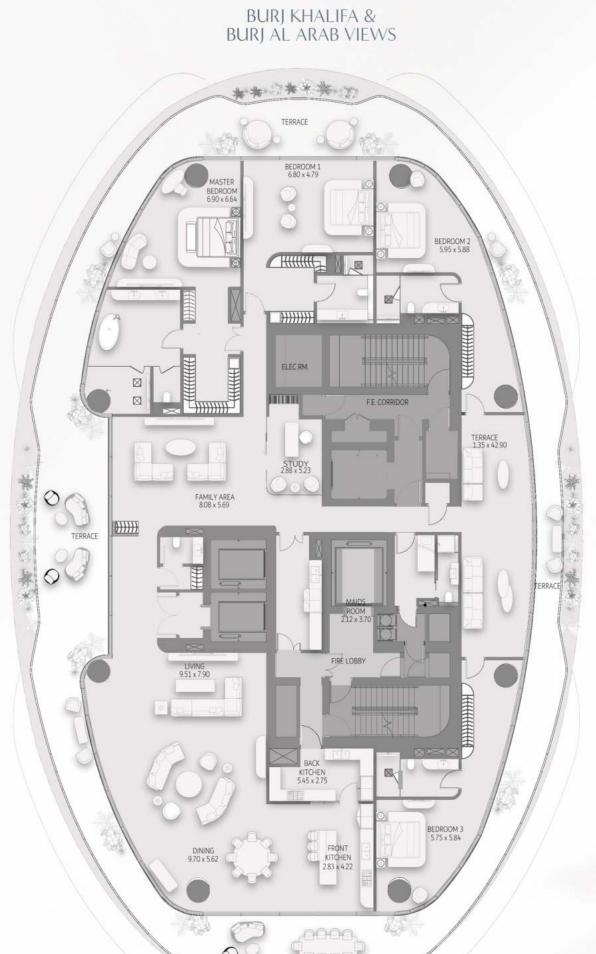


TOWER LEVEL 56

NAKHEEL

All measurements indicated on the floors plans in this document including but not limited to measurements of doors, windows, rooms, and any other area are approximate and subject to variation. The developer or seller shall not be liable for any loss, damage, or expense arising from or in connection with the use of the plans or reliance on the information contained herein or any error, omission, or misstatement. This plan is for conceptual and illustrative purposes only and should not be relied upon.







AIN DUBAI VIEWS













UNIT 5701	SQ.M	SQ.FT
INTERNAL AREA	639.67	6.885.35
EXTERNAL AREA	280.18	3015.83
TOTAL AREA	919.85	9,901.18

STORAGE ROOM AREA INCLUDED

LEVEL 2

INCLUDED DRIVERS QUARTERS

5 PARKING BAYS



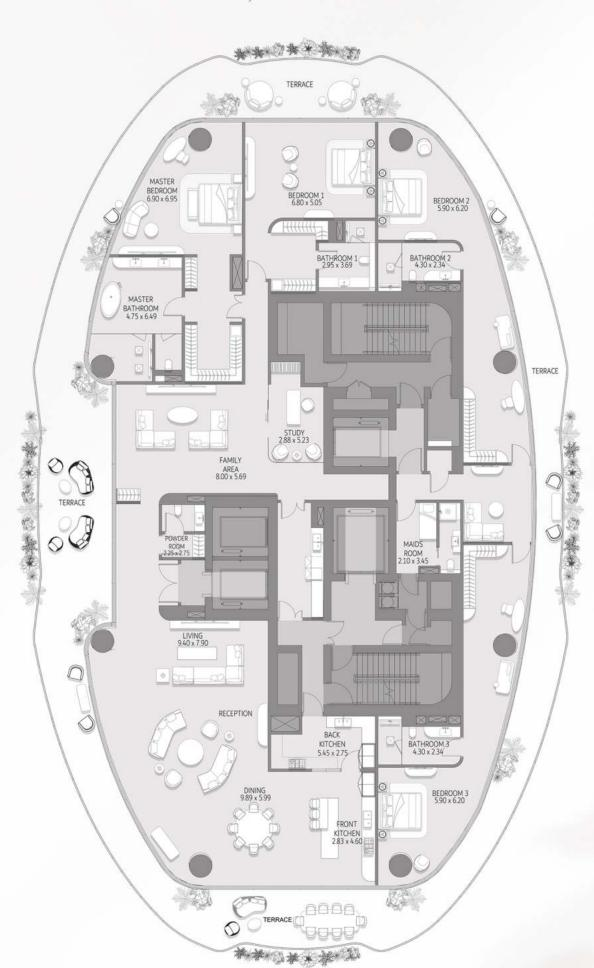
KEYPLAN



TOWER LEVEL 57

NAKHEEL




















UNIT 5801	SQ.M	SQ.FT
INTERNAL AREA	645.05	6,943.26
EXTERNAL AREA	281.72	3,032.41
TOTAL AREA	926.77	9,975.67

STORAGE ROOM AREA	INCLUDED
LEVEL 2	

INCLUDED DRIVERS QUARTERS

5 PARKING BAYS





TOWER LEVEL 58

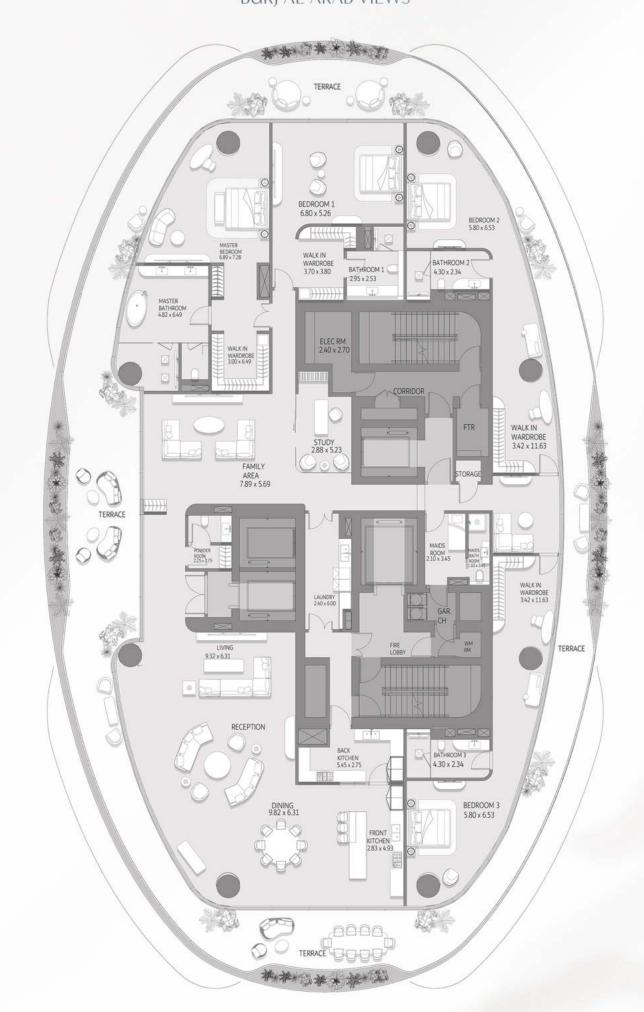
NAKHEEL





















UNIT 5901	SQ.M	SQ.FT
INTERNAL AREA	650.83	7.005.48
EXTERNAL AREA	283.87	3,055.55
TOTAL AREA	934.7	10,061.03

GROUND FLOOR, FIRST FLOOR AND THIRD FLOOR

INCLUDED STORAGE ROOM AREA

LEVEL 2

INCLUDED DRIVERS QUARTERS

5 PARKING BAYS

KEYPLAN



TOWER LEVEL 59

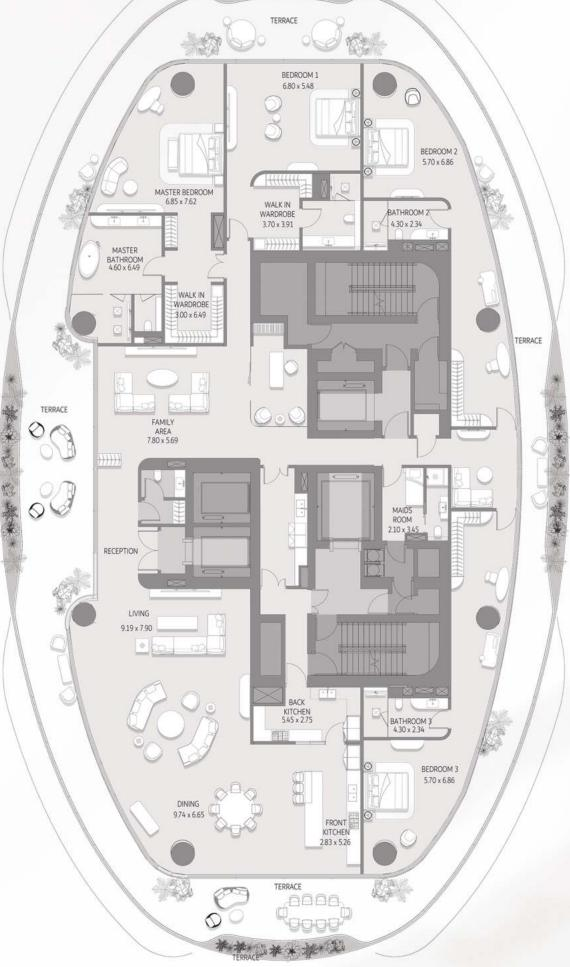
NAKHEEL

All measurements indicated on the floors plans in this document including but not limited to measurements of doors, windows, rooms, and any other area are approximate and subject to variation. The developer or seller shall not be liable for any loss, damage, or expense arising from or in connection with the use of the plans or reliance on the information contained herein or any error, omission, or misstatement. This plan is for conceptual and illustrative purposes only and should not be relied upon.















BEACH VIEWS







UNIT 6001	SQ.M	SQ.FT
INTERNAL AREA	656.99	7,071.78
EXTERNAL AREA	286.13	3,079.88
TOTAL AREA	943.12	10151.66

GROUND FLOOR, FIRST FLOOR AND THIRD FLOOR

STORAGE ROOM AREA	INCLUDED
LEVEL 2	
DRIVERS QUARTERS	INCLUDED

5 PARKING BAYS

KEYPLAN



TOWER LEVEL 60

NAKHEEL

All measurements indicated on the floors plans in this document including but not limited to measurements of doors, windows, rooms, and any other area are approximate and subject to variation. The developer or seller shall not be liable for any loss, damage, or expense arising from or in connection with the use of the plans or reliance on the information contained herein or any error, omission, or misstatement. This plan is for conceptual and illustrative purposes only and should not be relied upon.

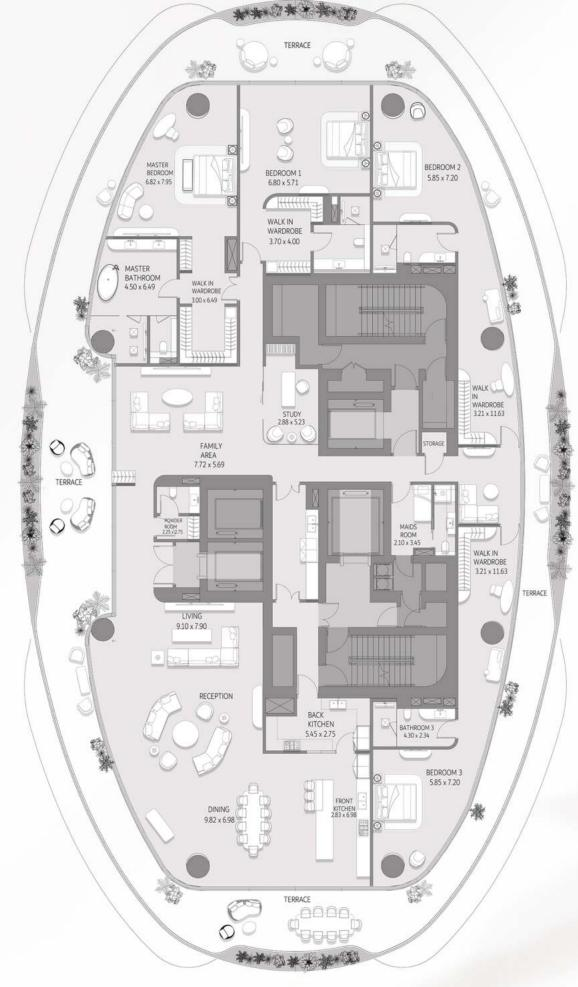


PALM VIEWS











AIN DUBAI VIEWS







UNIT 6101	SQ.M	SQ.FT
INTERNAL AREA	663.82	7.145.3
EXTERNAL AREA	288.96	3,110.34
TOTAL AREA	952.78	10,255.64


GROUND FLOOR, FIRST FLOOR AND THIRD FLOOR

STORAGE ROOM AREA INCLUDED LEVEL 2

DRIVERS QUARTERS

5 PARKING BAYS

KEYPLAN



TOWER LEVEL 61

INCLUDED

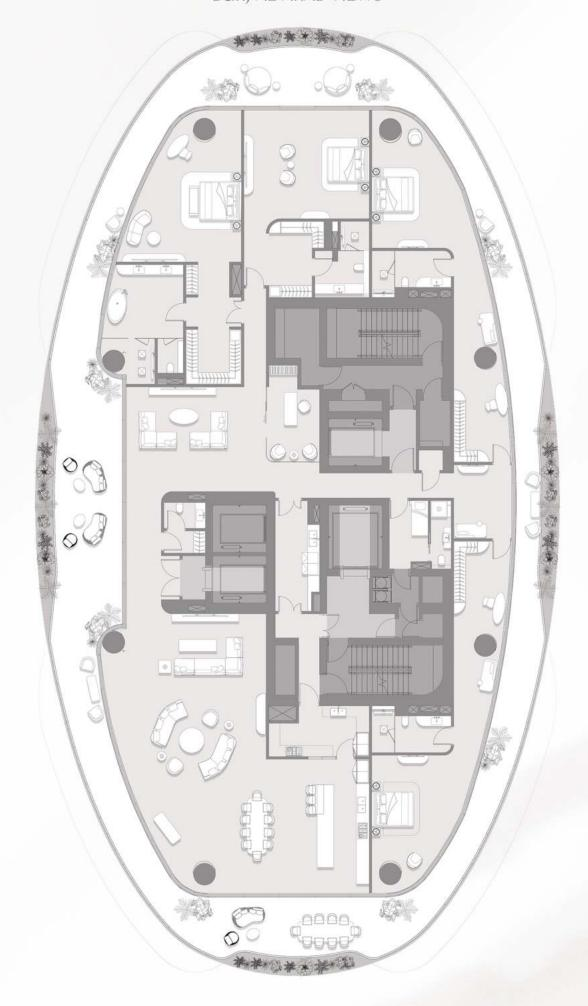
NAKHEEL





















UNIT 6201	SQ.M	SQ.FT
INTERNAL AREA	671.07	7,223.34
EXTERNAL AREA	291.39	3136.5
TOTAL AREA	962.46	10,359.83


GROUND FLOOR, FIRST FLOOR AND THIRD FLOOR

STORAGE ROOM AREA INCLUDED LEVEL 2

DRIVERS QUARTERS INCLUDED

5 PARKING BAYS





TOWER LEVEL 62

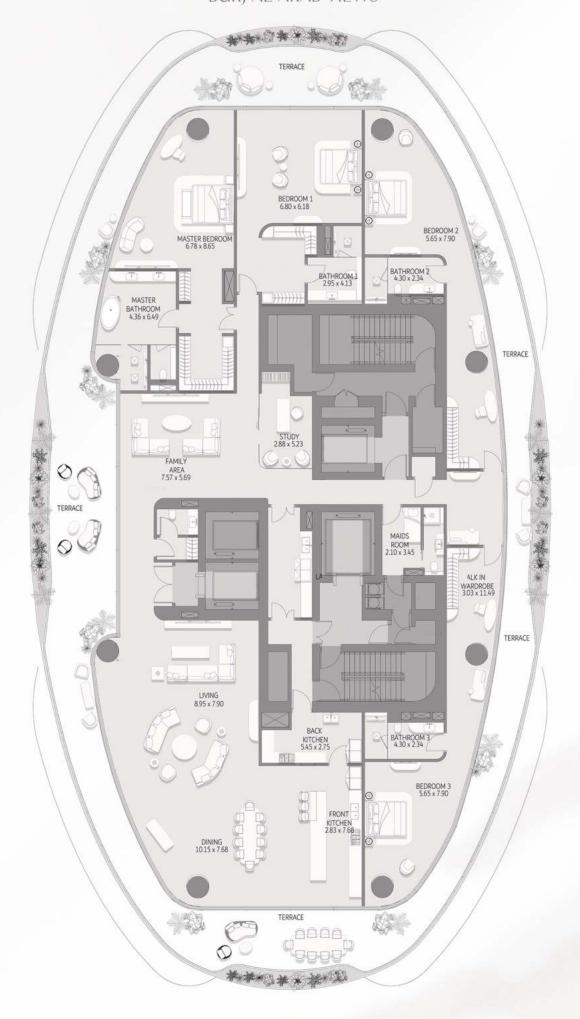
NAKHEEL























BEACH VIEWS

4 BEDROOM APARTMENT

UNIT 6301	SQ.M	SQ.FT
INTERNAL AREA	678.84	7,306.97
EXTERNAL AREA	282.86	3,044.68
TOTAL AREA	961.7	10,351.65

GROUND FLOOR, FIRST FLOOR AND THIRD FLOOR

STORAGE ROOM AREA	INCLUDED
LEVEL 2	

DRIVERS QUARTERS INCLUDED

5 PARKING BAYS





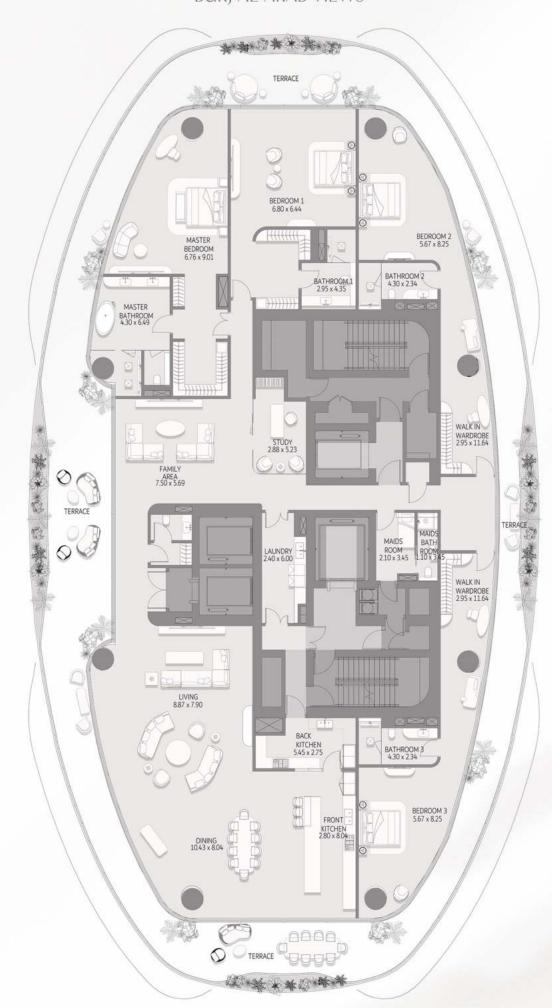
TOWER LEVEL 63

NAKHEEL





















UNIT 6401	SQ.M	SQ.FT
INTERNAL AREA	687.16	7,396.53
EXTERNAL AREA	296.7	3193.65
TOTAL AREA	983.86	10,590.18

GROUND FLOOR, FIRST FLOOR AND THIRD FLOOR


STORAGE ROOM AREA INCLUDED

LEVEL 2

INCLUDED DRIVERS QUARTERS

5 PARKING BAYS

KEYPLAN



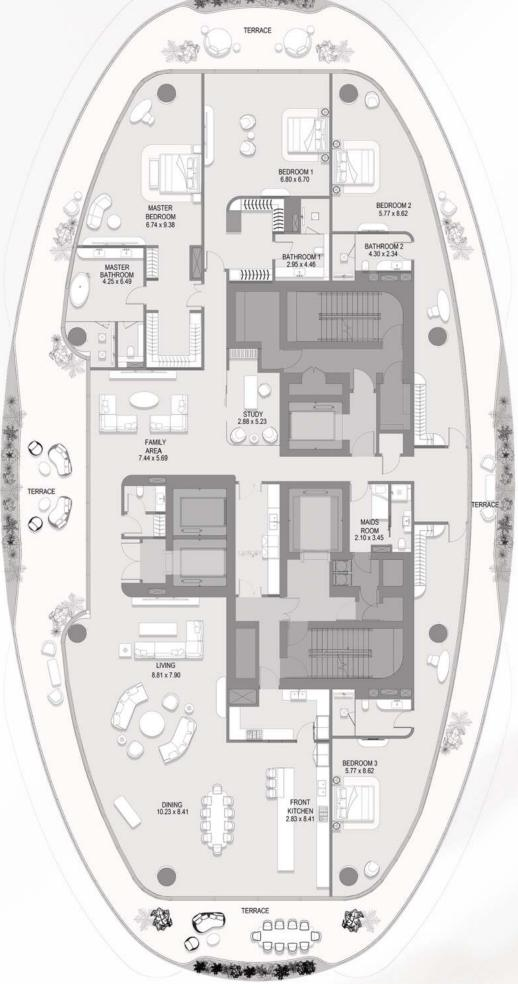
TOWER LEVEL 64

NAKHEEL
























UNIT 6501	SQ.M	SQ.FT
INTERNAL AREA	703.66	7,574.13
EXTERNAL AREA	301.3	3,243.17
TOTAL AREA	1,004.96	10,817.3

GROUND FLOOR, FIRST FLOOR AND THIRD FLOOR

STORAGE ROOM AREA	INCLUDED
LEVEL 2	
DRIVERS QUARTERS	INCLUDED

5 PARKING BAYS


KEYPLAN



TOWER LEVEL 65

NAKHEEL


All measurements indicated on the floors plans in this document including but not limited to measurements of doors, windows, rooms, and any other area are approximate and subject to variation. The developer or seller shall not be liable for any loss, damage, or expense arising from or in connection with the use of the plans or reliance on the information contained herein or any error, omission, or misstatement. This plan is for conceptual and illustrative purposes only and should not be relied upon.

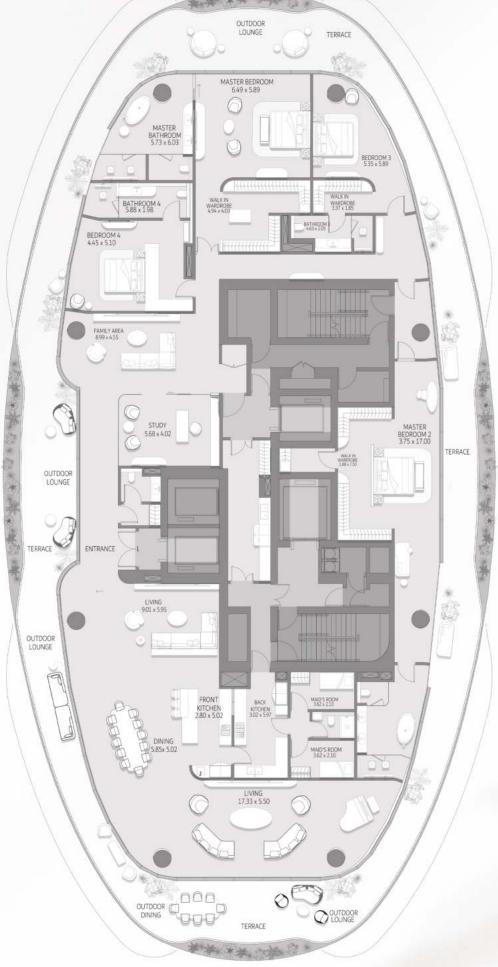














AIN DUBAI VIEWS









UNIT 6601	SQ.M	SQ.FT
INTERNAL AREA	713.16	7,676.39
EXTERNAL AREA	309.06	3,326.69
TOTAL AREA	1022.22	11003.08

GROUND FLOOR, FIRST FLOOR AND THIRD FLOOR

INCLUDED STORAGE ROOM AREA

LEVEL 2

INCLUDED DRIVERS QUARTERS

5 PARKING BAYS

KEYPLAN



TOWER LEVEL 66

NAKHEEL

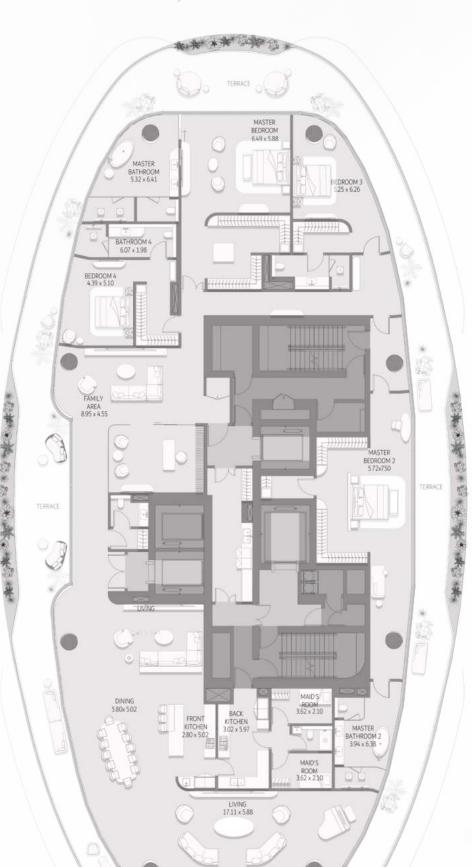
All measurements indicated on the floors plans in this document including but not limited to measurements of doors, windows, rooms, and any other area are approximate and subject to variation. The developer or seller shall not be liable for any loss, damage, or expense arising from or in connection with the use of the plans or reliance on the information contained herein or any error, omission, or misstatement. This plan is for conceptual and illustrative purposes only and should not be relied upon.













AIN DUBAI VIEWS







UNIT 6701	SQ.M	SQ.FT
INTERNAL AREA	723.25	7,785
EXTERNAL AREA	308.6	3,321.74
TOTAL AREA	1,031.85	11,106.74

GROUND FLOOR, FIRST FLOOR AND THIRD FLOOR

STORAGE ROOM AREA	INCLUDED
LEVEL 2	
DRIVERS QUARTERS	INCLUDED

5 PARKING BAYS

KEYPLAN



TOWER LEVEL 67

NAKHEEL

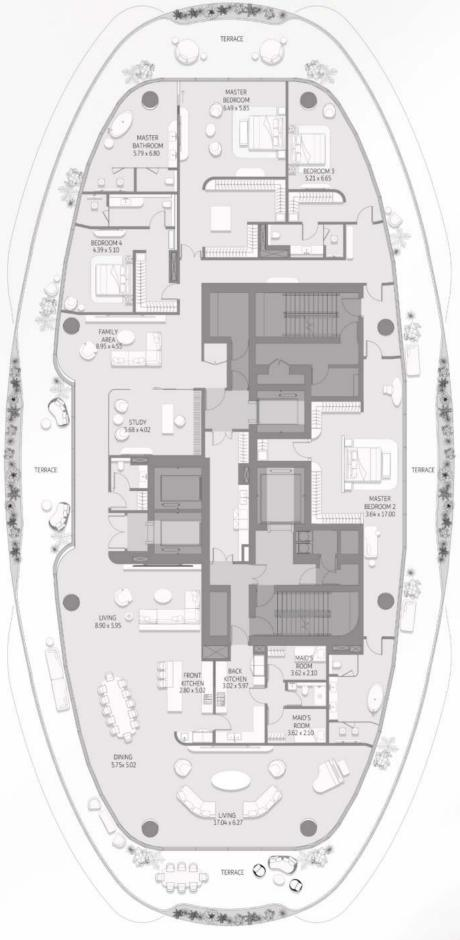




























UNIT 6801	SQ.M	SQ.FT
INTERNAL AREA	733.96	7,900.28
EXTERNAL AREA	312.44	3,363.08
TOTAL AREA	1,046.40	11,263.36

STORAGE ROOM AREA	INCLUDED
LEVEL 2	
DRIVERS QUARTERS	INCLUDED


5 PARKING BAYS

KEYPLAN



TOWER LEVEL 68

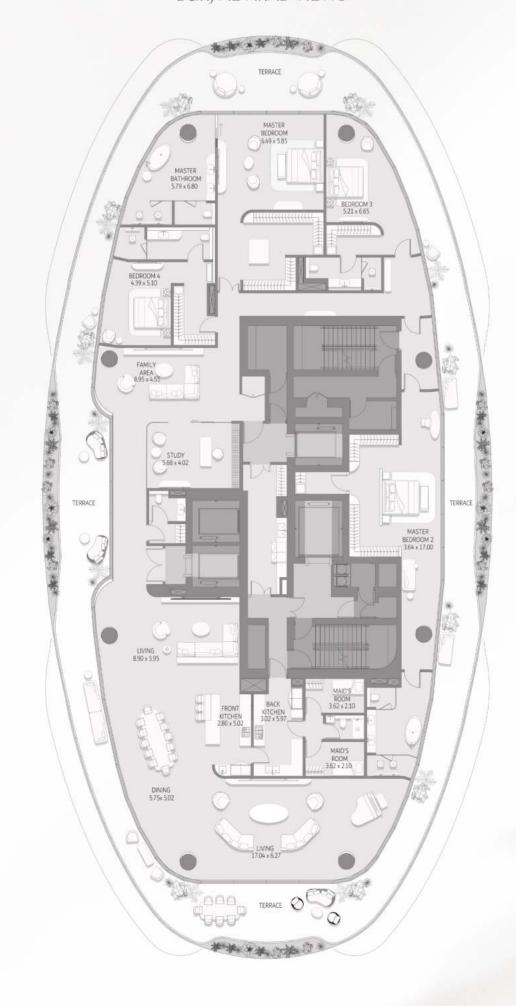
NAKHEEL



























745.3	8,022.34
317.1	3,413.24
1.062.4	11,435.58
	317.1

STORAGE ROOM AREA INCLUDED

LEVEL 2

DRIVERS QUARTERS INCLUDED

5 PARKING BAYS





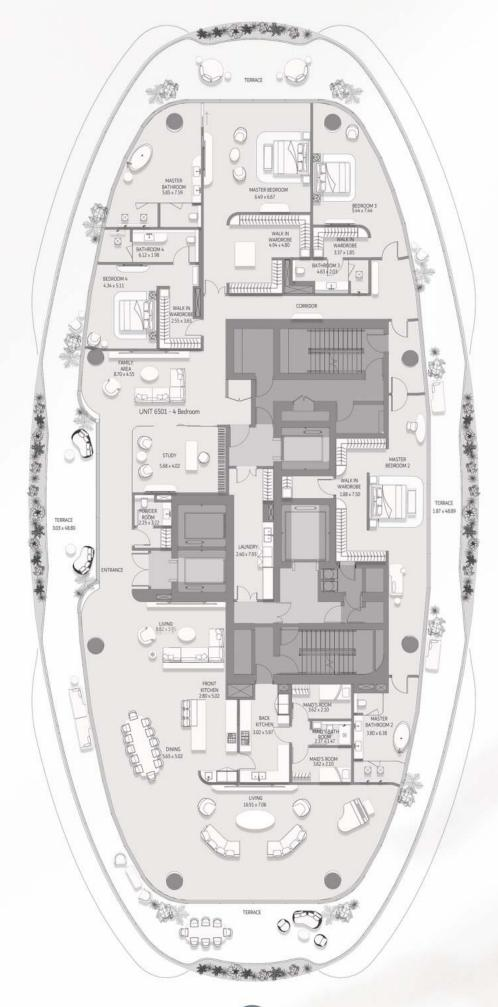
TOWER LEVEL 69

NAKHEEL























UNIT 7001	SQ.M	SQ.FT
INTERNAL AREA	776.51	8358.28
EXTERNAL AREA	293.23	3156.3
TOTAL AREA	1,069.74	11,514.59

GROUND FLOOR, FIRST FLOOR AND THIRD FLOOR

around ready, rikst ready and	THIND I LOOK
STORAGE ROOM AREA	INCLUDED
LEVEL 2	

DRIVERS QUARTERS INCLUDED

6 PARKING BAYS



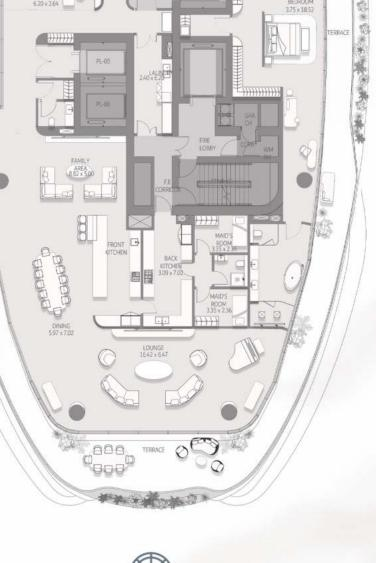
KEYPLAN



TOWER LEVEL 70

NAKHEEL















UNIT 7101	SQ.M	SQ.FT
INTERNAL AREA	789.2	8494.88
EXTERNAL AREA	299.27	3,221.32
TOTAL AREA	1,088.47	11716.19

GROUND FLOOR, FIRST FLOOR AND THIRD FLOOR

STORAGE ROOM AREA	INCLUDED
LEVEL 2	
DRIVERS QUARTERS	INCLUDED

6 PARKING BAYS

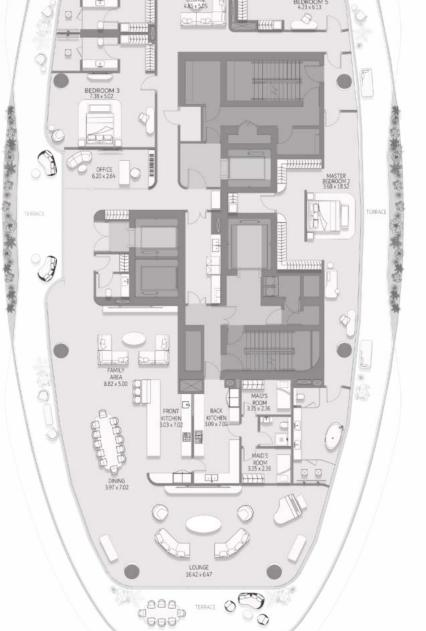


KEYPLAN



TOWER LEVEL 71

NAKHEEL













UNIT 7201	SQ.M	SQ.FT
INTERNAL AREA	1477.34	15901.96
EXTERNAL AREA	561.8	6,047.16
TOTAL AREA	2,039.14	21,949.12


GROUND FLOOR, FIRST FLOOR AND THIRD FLOOR

STORAGE ROOM AREA	INCLUDED
LEVEL 2	

DRIVERS QUARTERS INCLUDED

10 PARKING BAYS





TOWER LEVEL 72 LOWER FLOOR

NAKHEEL

All measurements indicated on the floors plans in this document including but not limited to measurements of doors, windows, rooms, and any other area are approximate and subject to variation. The developer or seller shall not be liable for any loss, damage, or expense arising from or in connection with the use of the plans or reliance on the information contained herein or any error, omission, or misstatement. This plan is for conceptual and illustrative purposes only and should not be relied upon.

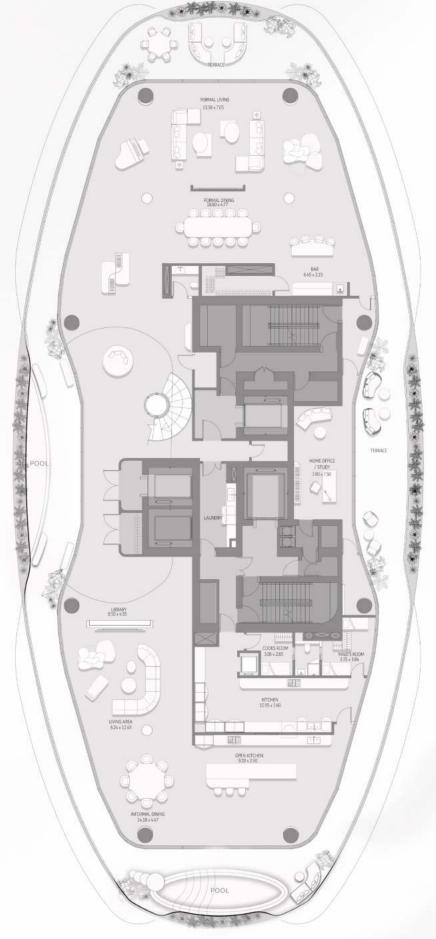














AIN DUBAI VIEWS







SQ.M

UNIT 7201

SQ.FT



KEYPLAN

TOWER LEVEL 73 UPPER FLOOR

NAKHEEL

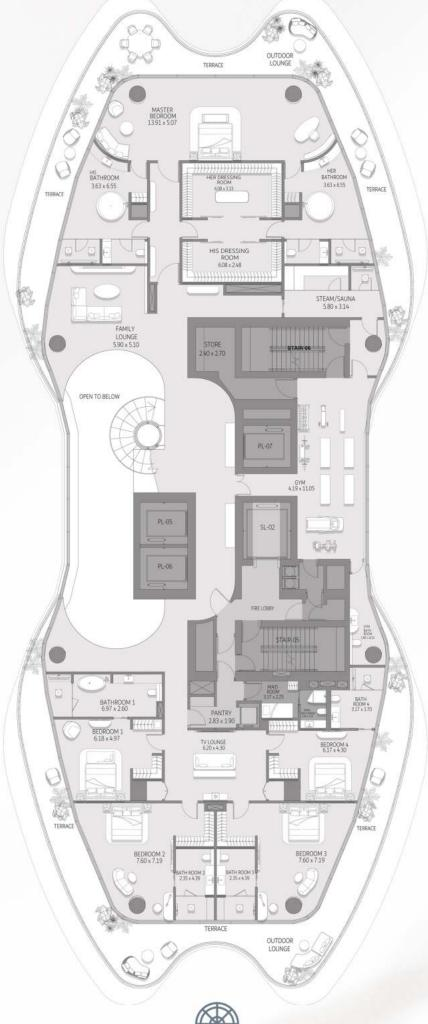














AIN DUBAI VIEWS



